RECEIVED 1700

06 DEC 28 AM 10: 37

## TENSAS PARISH SCHOOL BOARD ST. JOSEPH, LOUISIANA

ANNUAL FINANCIAL REPORT

AS OF AND FOR THE YEAR ENDED JUNE 30, 2006

Under provisions of state law, this report is a public document. Acopy of the report has been submitted to the entity and other appropriate public officials. The report is available for public inspection at the Baton Rouge office of the Legislative Auditor and, where appropriate, at the office of the parish clerk of court.

## TENSAS PARISH SCHOOL BOARD TABLE OF CONTENTS

	<b>Statement</b>	<u>Page</u>
FINANCIAL SECTION		
INDEPENDENT AUDITOR'S REPORT		1-2
REQUIRED SUPPLEMENTAL INFORMATION		
Management's Discussion and Analysis (MD&A)		3-8
BASIC FINANCIAL STATEMENTS		
Government-wide Financial Statements (GWFS)		
Statement of Net Assets	Α	9
Statement of Activities	В	10
Fund Financial Statements (FFS)		
Governmental Funds:		
Balance Sheet	C	11
Reconciliation of the Governmental Funds Balance Sheet		
To the Statement of Net Assets	D	12
Statement of Revenues, Expenditures, and Changes in Fund Balances	E	13-14
Reconciliation of the Governmental Funds Statement of Revenues,		
Expenditures, and Changes in Fund Balances to the Statement of Activities	F	15
Fiduciary Funds:		
Statement of Fiduciary Assets and Liabilities	G	16
Notes to the Basic Financial Statements		17-28
	<b>Exhibit</b>	
REQUIRED SUPPLEMENTAL INFORMATION	<del></del>	
Budgetary Comparison Schedules		
General Fund	1-1	29
Disaster Relief Regular	1-2	30
Title I	1-3	31
Notes to the Budgetary Comparison Schedules	• •	32
		<i>-</i>
SUPPLEMENTAL INFORMATION		
Combining Nonmajor Governmental Funds - By Fund Type		
Combining Balance Sheet	2	33
Combining Statement of Revenues, Expenditures, and	_	
Changes in Fund Balances	3	34
Nonmajor Special Revenue Funds		
Combining Balance Sheet	4	35-42
Combining Statement of Revenues, Expenditures, and		
Changes in Fund Balances	5	43-50
General	-	
Schedule of Changes in Deposits Due Others	6	51
Schedule of Compensation Paid Board Members	7	52
1		
OTHER REPORTS REQUIRED BY GOVERNMENT AUDITING STANDARDS		
AND BY OFFICE OF MANAGEMENT AND BUDGET (OMB) CIRCULAR NO.A	A-133	
Report on Compliance and on Internal Control Over Financial Reporting Based on		
Audit of Financial Statements Performed in Accordance with Governmental Audi		
Standards		53-54
<del></del>		JJ J 1

#### TENSAS PARISH SCHOOL BOARD TABLE OF CONTENTS

	<u>Page</u>
Report on Compliance with Requirements Applicable to Each Major Program and on	<del></del>
Internal Control Over Compliance in Accordance with OMB Circular No. A-133	55-56
Schedule of Expenditures of Federal Awards	57
Notes to the Schedule of Expenditures of Federal Awards	58
Schedule of Findings and Questioned Costs	59-60
Summary Schedule of Prior Audit Findings	61
OTHER INFORMATION	
Independent Accountants' Report on Applying Agreed - Upon Procedures	62-64
School Board Prepared Performance and Statistical Data Schedules	65-73

#### MARCUS, ROBINSON and HASSELL

CERTIFIED PUBLIC ACCOUNTANTS
P. O. BOX 2896
TELEPHONE 322-8106
FAX 387-5015
MONROE, LOUISIANA 71207-2896

Harvey Marcus, CPA John Robinson, CPA Doyle Hassell, CPA

Independent Auditor's Report

MEMBER
AMERICAN INSTITUTE OF
CERTIFIED PUBLIC ACCOUNTANTS
SOCIETY OF LOUISIANA
CERTIFIED PUBLIC ACCOUNTANTS

Board members Tensas Parish School Board St. Joseph, Louisiana

We have audited the accompanying financial statements of the governmental activities, each major fund and the aggregate remaining fund information of the Tensas Parish School Board, as of and for the year ended June 30, 2006, which collectively comprise the School Board's basic financial statements, as listed in the table of contents. These financial statements are the responsibility of the School Board's management. Our responsibility is to express opinions on these financial statements based on our audit.

We conducted our audit in accordance with auditing standards generally accepted in the United States of America and the standards applicable to financial audits contained in Government Auditing Standards, issued by the Comptroller General of the United States of America. Those standards require that we plan and perform the audit to obtain reasonable assurance about whether the financial statements are free of material misstatement. An audit includes examining, on a test basis, evidence supporting the amounts and disclosures in the financial statements. An audit also includes assessing the accounting principles used and significant estimates made by management, as well as evaluating the overall financial statement presentation. We believe that our audit provides a reasonable basis for our opinions.

In our opinion, the financial statements referred to above present fairly, in all material respects the respective financial position of the governmental activities, each major fund and the aggregate remaining fund information of the School Board, as of June 30, 2006, and the respective changes in financial position for the year then ended in conformity with accounting principles generally accepted in the United States of America.

In accordance with Government Auditing Standards, we have also issued our report dated December 13, 2006, on our consideration of the School Board's internal control over financial reporting and on our tests of its compliance with certain provisions of laws, regulations, contracts and grant agreements and other matters. The purpose of that report is to describe the scope of our testing of internal control over financial reporting and compliance and the results of that testing, and not to provide an opinion on the internal control over financial reporting or on compliance. That report is an integral part of an audit performed in accordance with Government Auditing Standards and should be considered in assessing the results of the audit.

The management's discussion and analysis and budgetary comparison information presented on pages 3-8 are not a required part of the basic financial statements, but are supplementary information required by accounting principles generally accepted in the United States of America. We have applied certain limited procedures, which consisted principally of inquiries of management regarding the methods of measurement and presentation of the required supplemental information. However, we did not audit the information and express no opinion on it.

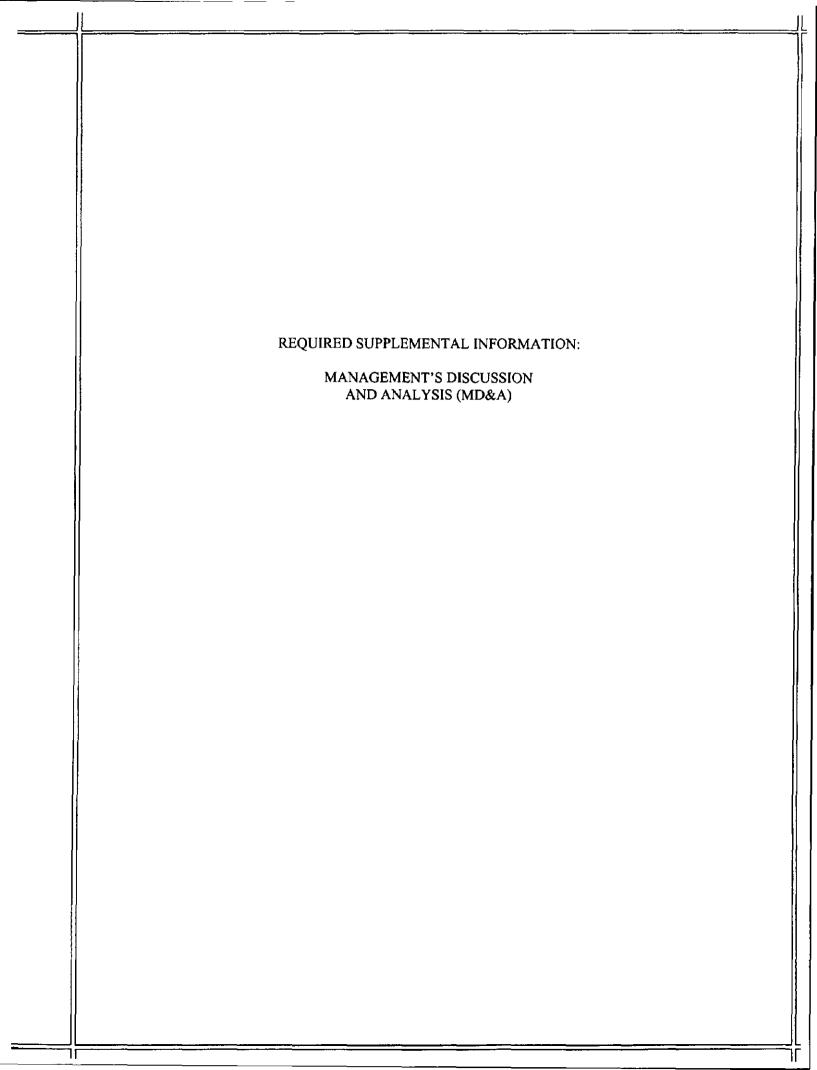
Our audit was performed for the purpose of forming opinions on the financial statements that collectively comprise the School Board's basic financial statements. The accompanying supplemental information, as listed in the table of contents, and the Schedule of Expenditures of Federal Awards, as required by OMB Circular No. A-133, are presented for purposes of additional analysis and are not a required part of the basic financial statements. Such information has been subjected to the auditing procedures applied in the audit of the basic financial statements and, in our opinion, is fairly stated in all material respects, in relation to the basic financial statements taken as a whole.

Marcus, Robinson and Hassell

Marcus Robinson a Harsell

Monroe, Louisiana

December 13, 2006



The Management's Discussion and Analysis of the Tensas Parish School Board's financial performance presents a narrative overview and analysis of the Tensas parish School Board's financial activities for the year ended June 30, 2006. This document focuses on the current year's activities, resulting changes, and currently known facts in comparison with the prior year's information (where available). Please read this document with the Tensas Parish School Board's financial statements, which begins on page 8.

FINANCIAL HIGHLIGHTS: The primary resources available to the School Board are local revenues which are primarily tax receipts, state revenues which are primarily minimum foundation funding and cost reimbursement grants and federal revenues which are primarily cost reimbursements grants.

- ♦ The Tensas Parish School Board had cash and cash equivalents in the amount of \$1,819,471 at June 30, 2006, which represents an increase of \$415,574 from prior year end.
- ♦ The Tensas Parish School Board had current accounts payables and accruals in the amount of \$766,617 for the year ended June 30, 2006, a increase of \$297,739 from the prior year.
- ♦ The Tensas Parish School Board had total revenues in the amount of \$10,454,666 for the year ended June 30, 2006, which represents an increase of \$220,386 from prior year end.
- ♦ The Tensas Parish School Board received \$1,994,191 in ad valorem and sales taxes for the fiscal year ended June 30, 2006, representing an increase of \$49,817 from prior year end.
- ♦ The Tensas Parish School Board General Fund received state Minimum Foundation Program monies in the amount of \$4,439,084 for the year ended June 30, 2006, an increase of \$417,123 from the prior year grant.
- ♦ The Tensas Parish School Board received State Revenue from all sources totaling \$5,112,547 for the year ended June 30, 2006, a increase of \$851,520 from the prior year.
- ♦ The Tensas Parish School Board received Federal Revenue from all sources totaling \$2,999,474 for the year ended June 30, 2006, a increase of \$194,714 from the prior year.
- The Tensas Parish School Board had instructional services expenditures in the amount of \$4,444,280 for the year ended June 30, 2006, which represents a decrease in the amount of \$611,735.
- ♦ The Tensas Parish School Board had support services expenditures in the amount of \$4,354,920 for the year ended June 30, 2006, which represents an increase in the amount of \$458,776 from the prior year.
- ♦ The Tensas Parish School Board had debt service payments in the amount of \$60,000, an increase of \$3,000 from the prior year.

The following graphic illustrates the minimum requirements for school districts established by Governmental Accounting Standards Board Statement No. 34, Basic Financial Statements - and Management's Discussion and Analysis - for State and Local Governments.

Management's Discussion and Analysis

**Basic Financial Statements** 

Required Supplementary Information (other than MD&A)

These financial statements consist of three sections - Management's Discussion and Analysis (this section), the basic financial statements (including the notes to the financial statements), and required supplementary information.

#### **GOVERNMENT - WIDE FINANCIAL STATEMENTS**

The government-wide financial statements are designed to provide readers with a broad overview of the School Board's finances, in a manner similar to private-sector business.

The statement of net assets presents information on all of the School Board's assets and liabilities, with the difference between the two reported as net assets. Overtime, increases or decreases in net assets may serve as a useful indicator of whether the financial position of the school board is improving or deteriorating.

The statement of activities presents information showing how the School Board's net assets changed during the most recent fiscal year. All changes in net assets are reported as soon as the underlying event giving rise to the change occurs, regardless of the timing of the cash flow. Thus, revenues and expenditures reported in this statement for some items will only result in cash flows in future periods (e.g. uncollected taxes and earned but unused sick/vacation leave).

Both of the government-wide financial statements present functions of the School Board that are principally supported by taxes and intergovernmental revenues (governmental activities). The School Board has no functions or activities which are business-like in nature, meaning that they are primarily supported by user fees and charges for services, such as a municipally owned utility system. The governmental activities of the School Board include regular and special education programs, support programs, administration, maintenance, student transportation, and school food services. The School Board contains no other units of government (component units) nor is it contained as a component unit of any other level of local or state government.

#### FUND FINANCIAL STATEMENTS

A fund is a grouping of related accounts that are used to maintain control over resources that have been segregated for specific activities or objectives. The School Board, like other state and local governments, uses fund accounting to ensure and demonstrate compliance with finance-related legal requirements. All of the funds of the School Board can be divided into two categories: governmental funds and fiduciary funds.

Governmental funds are used to account for essentially the same functions as governmental activities in the government-wide financial statements. However, unlike the government-wide financial statements, governmental fund financial statement focus on the near-term inflows and outflows of spendable resources, as well as on balances of spendable resources available at the end of the fiscal year. Such information may be useful in evaluating a government's near-term financing requirements. Because the focus of governmental funds is narrower than that of the government-wide financial statements, it is useful to compare the information presented for governmental funds with similar information presented for governmental activities in the government-wide financial statements. By doing so, readers may better understand the long-term impact of the School Board's near term financing decisions. Both the governmental fund balance sheet and the governmental fund statement of revenues, expenditures, and changes in fund balances provide a reconciliation to facilitate this comparison between governmental funds and governmental activities.

The School Board maintains many individual governmental funds. Information is presented separately in the governmental fund balance sheet and in the governmental fund statement of revenues, expenditures and changes in fund balances for the General Fund, Title I, and the Sales & Use Tax Fund, all of which are considered major funds. The remaining funds are combined into a single aggregated presentation under the label of other governmental funds, which contains all non-major funds. Individual fund data for each of these non-major funds is provided in the form of combining statements elsewhere in this report.

Fiduciary funds are used to account for resources held for the benefit of outside parties, such as students and employees. Fiduciary funds are not reflected in the government-wide financial statements because the resources of those funds are not available to support the School Board's programs. The two fiduciary funds of the School Board are the School Activity Fund (which contains monies belonging to the school, their students, and clubs and other activities) and the Nonexpendable Trust Funds (Deferred Compensation Program 457 which contains monies belonging to school employees in lieu of social security and not eligible to participate in the retirement systems).

#### NOTES TO THE FINANCIAL STATEMENTS

The notes provide additional information that is essential to a full understanding of the data provided in the government-wide and fund financial statements.

#### FINANCIAL ANALYSIS OF THE ENTITY

#### Statement of Net Assets As of June 30, 2006

· · · · · · · · · · · · · · · · · · ·	j	June 30,
	2006	2005
Current and Other Assets	\$1,819,471	\$1,403,897
Receivables	1,279,112	542,817
Inventory	20,133	32,333
Capital Assets	<u>3,492,190</u>	3,588,233
<u>Total Assets</u>	<u>6,610,906</u>	_5,567,280
Accounts Payable and Accruals	766,617	468,878
Deferred Revenues	2,578	28,571
Compensated Absences Payable	212,357	217,484
Loans Payable	265,000	325,000
Total Liabilities	1,246,552	1,039,933
Net Assets:		
Investment in Capital Assets	3,492,190	3,588,233
Reserved Fund Equity - Special Education	100,036	100,036
Reserved Fund Equity - School Lunch Program	50,000	50,000
Reserved for Debt Service	2,741	2,839
Restricted Fund Equity - Tobacco Settlement	621,801	600,711
Unrestricted Fund Equity	1,097,586	185,528
Total Net Assets	\$5,364,354	\$4,527,3 <u>47</u>

- ♦ Capital Assets, which are reported net of accumulated depreciation, account for 52.82% of total assets.
- ♦ Loans Payable account for 21.25% of total liabilities
- Net Assets invested in capital assets, account for 65.10% of total net assets.
- ♦ Total net assets have increased \$1,043,626 (18.75%) from the prior year.
- ♦ Total liabilities have increased \$206,619 (19.87%) from the prior year.

## Changes in Net Assets For the Year Ended June 30, 2006

		ear Ended e 30
	2006	2005
REVENUE:		
Program Revenues:		
Charges for Services	\$ 19,929	\$ 27,295
Operating Grants & Contributions	3,203,034	3,586,485
Capital Grants and Contributions	152,001	0
General Revenues:		
Ad Valorem Taxes	1,246,502	1,223,838
Sales & Use Taxes	702,760	676,341
Other Taxes	44,929	44,195
Interest & Investment Earnings	61,156	41,184
Minimum Foundation Program	4,439,084	4,021,961
State Revenue Sharing	26,084	26,985
Other	<u> </u>	434,383
TOTAL REVENUE	10,454,666	10,082,667
EXPENDITURES:		
Regular Expenditures	1,838,914	1,719,748
Special Education Expenditures	2,571,812	3,317,038
Vocational Education Expenditures	7,236	29,370
Pupil Support Programs	1,022,380	846,527
Staff Support Programs	848,374	872,454
General Administration	331,590	311,683
School Administration	435,691	440,315
Business Services	238,695	201,406
Operations & Maintenance of Plants	731,987	675,452
Pupil Transportation	595,523	548,307
Food Services	579,482	516,876
Community Services	0	676
Depreciation	272,017	284,459
Interest on Long-Term Debt	13,284	15,733
Other	130,674	136,480
TOTAL EXPENDITURES	9,617,659	9,916,524
CHANGE IN NET ASSETS	<u>\$ 837,007</u>	<u>\$ 166,143</u>

- ♦ The School Board received an increase of \$212,098 in MFP funding due to students displaced from Hurricane Katrina/Rita. These funds accounted in part for the increase in net assets.
- ♦ The School Board closed Lisbon Elementary School, located in Waterproof, Louisiana, at the end of the 2004-2005 fiscal year. The closing of this school and the reduction in school personnel attributed to the increase in net assets for the fiscal year ended June 30, 2006.
- ♦ Ad Valorem and sales taxes account for 19% of total revenues and should remain fairly consistent from year to year.
- ♦ MFP accounts for 42% of total revenue, but will decrease next year.

#### CAPITAL ASSETS AND DEBT ADMINISTRATION

#### **Capital Assets**

At June 30, 2006, the Tensas Parish School Board had \$3,492,190 invested in a broad range of capital assets, including land, buildings, and furniture and equipment.

## Capital Assets (Net of Depreciation)

	June 30	
	2006	2005
Land	\$ 309,540	\$ 309,540
Buildings	2,888,191	3,111,375
Furniture & Equipment	294,459	167,318
Totals	<u>\$3,492,190</u>	<b>\$3,588,233</b>

#### Long Term Debt

The School Board had \$265,000 in loans outstanding at June 30, 2006, compared to \$325,000 on June 30, 2005 (a decrease of \$60,000.

#### Variations Between Original and Final Budgets

The School Board amended budgets for the year ended June 30, 2006. The majority of the variances that required the budgets to be amended were due to revenue and expenditures increases from the Katrina/Rita displaced students.

#### Economic Factors and Next Year's Budget


The School Board's elected officials and management considered the following factors when setting the budget for the year ended June 30, 2006:

- Property taxes and sales taxes should remain consistent.
- Expenditures are expected to remain consistent with the years prior to Hurricane Katrina/Rita.
- ♦ On June 20, 2006, the School Board voted to consolidate the high school students located at Newellton High School and Davidson High School. Newellton High School was closed and Davidson High School was renamed to Tensas Parish High School. One-time expenditures are anticipated in implementing this action for the 2006-2007 school year. However, the 2007-2008 should reflect a decrease in expenditures due to this consolidation plan.

#### Contacting the School Board's Financial Management

Our financial report is designed to provide our citizens, taxpayers, parents and students with a general overview of the School Board's finances and to show the School Board's accountability for the money it receives. If you have questions about this report or wish to request additional financial information, contact Judy McKnight, Business Manager, at Tensas Parish School Board, P.O. box 318, St. Joseph, Louisiana, 71366. Telephone # 318-766-3269

Signature



#### TENSAS PARISH SCHOOL BOARD STATEMENT OF NET ASSETS JUNE 30, 2006

Statement A


Assets	
Cash and Cash Equivalents	\$1,819,471
Receivables	1,279,112
Inventory	20,133
Capital Assets, net	3,492,190
Total Assets	6,610,906
<u>Liabilities</u>	
Accounts Payable and Accruals	766,617
Deferred Revenues	2,578
Long-Term Liabilities	,
Due Within One Year	78,873
Due in More Than One Year	398,484
Total Liabilities	1,246,552
Net Assets	
Invested in Capital Assets	3,492,190
Restricted for:	
School Food Service	50,000
Debt Service	2,741
General Fund	721,837
Unrestricted	<u>1,097,586</u>
Total Net Assets	<u>\$5,364,354</u>

#### TENSAS PARISH SCHOOL BOARD STATEMENT OF ACTIVITIES FOR THE YEAR ENDED JUNE 30, 2006

Statement B

		Progr	am Revenues		Net (Expense)
	Expenses	Charges for Services	Operating Grants and Contributions	Capital Grants	Revenue and Changes in Fixed Assets
Functions/Programs					
Governmental Activities:					
Instruction					
Regular Programs	\$1,838,914	\$ 0	\$ 235,006	\$ 0	\$(1,603,908)
Special Programs	2,571,812	0	1,006,018	0	(1,565,794)
Adult and Continuing Ed.	7,236	0	0	0	(7,236)
Support Services					
Student Services	1,022,380	0	623,091	0	(399,289)
Instructional Staff Support	848,374	0	615,634	0	(232,740)
General Administration	331,590	0	5,371	0	(326,219)
School Administration	435,691	0	3,682	0	(432,009)
Business Services	238,695	0	4,364	0	(234,331)
Plant Services	731,987	0	41,624	0	(690,363)
Student Transportation Services	595,523	0	77,467	0	(518,056)
Food Services	579,482	19,929	476,190	0	(83,363)
Other	130,674	0	114,587	0	(16,087)
Interest on Long-Term Debt	13,284	0	0	0	(13,284)
Depreciation (Unallocated)	<u>272,017</u>	0	0	<u>152,001</u>	<u>( 120,016)</u>
Total Governmental Activities	<u>\$9,617,659</u>	<u>\$19,929</u>	\$3,203,034	<u>\$152,001</u>	<u>\$(6,242,695)</u>
General Revenues Taxes:					
Property Taxes, Levied f	or General Pur	nocec			1,246,502
Sales Taxes	or Gonoral Tar	pooco			702,760
State Revenue Sharing					26,084
Other Taxes					44,929
Minimum Foundation Progra	ım				4,439,084
Grants and Contributions No		Specific Proor	ams		292,018
Interest Income		special regi			61,156
Miscellaneous					267,169
Total General Revenues					7,079,702
Change in Net Assets					837,007
Net Assets - Beginning					4,527,347
Net Assets - Ending					<u>\$5,364,354</u>

See Notes to Financial Statements



# TENSAS PARISH SCHOOL BOARD GOVERNMENTAL FUNDS BALANCE SHEETS JUNE 30, 2006

Statement C

		Disaster		Other	
i -	General	Relief		Governmental	
	Fund	Regular	<u>Title I</u>	Fund	Total_
<u>Assets</u>					
Cash and Cash Equivalents	\$1,563,974	\$ 0	\$ 0	\$255,497	\$1,819,471
Receivables	102,901	258,645	425,790	491,776	1,279,112
Interfund Receivables	912,846	0	0	0	912,846
Inventory	0	0	0	20,133	20,133
Total Assets	<u>\$2,579,721</u>	<u>\$258,645</u>	\$425,790	<u>\$767,406</u>	\$4,031,562
Liabilities and Fund Balances					
<u>Liabilities</u>					
Accounts Payable and Accruals	\$ 506,060	\$116,184	\$ 59,133	\$ 85,240	<b>\$</b> 766,617
Interfund Payables	0	142,461	366,657	403,728	912,846
Deferred Revenue	0	0	0	2,578	2,578
Total Liabilities	506,060	258,645	425,790	491,546	1,682,041
Fund Balances					
Reserved	721,837	0	0	52,741	774,578
Unreserved	1,351,824	0	0	223,119	1,574,943
Total Fund Balances	2,073,661	0	0	275,860	2,349,521
Total Liabilities and Fund Balances	<u>\$2,579,721</u>	<u>\$258,645</u>	<u>\$425,790</u>	<u>\$767,406</u>	<u>\$4,031,562</u>

#### TENSAS PARISH SCHOOL BOARD RECONCILIATION OF THE GOVERNMENTAL FUNDS BALANCE SHEET TO THE STATEMENT OF NET ASSETS JUNE 30, 2006

Statement D

Total Fund Balances - Governmental Funds

\$2,349,521

The cost of capital assets purchased or constructed is reported as an expenditure in governmental funds. The Statement of Net Assets includes those capital assets among the assets of the School Board as a whole. The cost of those capital assets is allocated over their useful lives (as depreciation expense) as governmental activities in the Statement of Activities. Because depreciation expenses does not affect financial resources, it is not reported in governmental funds.

Cost of Capital Assets Accumulated Depreciation 10,804,600

(7,312,410)

3,492,190

Long-Term liabilities applicable to the School Board's governmental activities are not due and payable in the current period and accordingly are not reported as fund liabilities. All liabilities - both current and long-term are reported in the Statement of Net Assets.

Balances at June 30, 2006 are:

Long-Term Liabilities

Certificates of Indebtedness Compensated Absences

(265,000)

(212,357)

( 477,357)

Net Assets

\$5,364,354

#### TENSAS PARISH SCHOOL BOARD

GOVERNMENTAL FUNDS

Statement E

#### STATEMENT OF REVENUES, EXPENDITURES AND CHANGES IN FUND BALANCE FOR THE YEAR ENDED JUNE 30, 2006

	General	Disaster Relief	Trial I	Other Governmental	m 4.1
Revenues	<u>Fund</u>	<u>Regular</u>	<u>Title I</u>	<u>Funds</u>	Total
Local Sources:					
Taxes - Ad Valorem	\$1,246,502	<b>s</b> 0	\$ 0	<b>\$</b> 0	\$1,246,502
Taxes - Sales & Use	0	ő	0	702,760	702,760
1% Collected by Sheriff	44,929	ő	ő	02,700	44,929
Rentals, Leases and Royalties	12,600	0	ŏ	ő	12,600
Interest Income	50,854	0	ő	10,302	61,156
Other	254,569	ŏ	ŏ	20,129	274,698
State Sources:	20 1,0 00	•	Ū		27.,020
Unrestricted	4,439,084	0	0	15,332	4,454,416
State Revenue Sharing	26,084	0	0	0	26,084
Restricted	140,953	0	0	483,431	624,384
Other	7,663	0	0	. 0	7,663
Federal Sources	17,006	493,290	860,453	1,628,725	2,999,474
Total Revenues	6,240,244	493,290	860,453	2,860,679	10,454,666
<b> </b>					
<u>Expenditures</u>					
Current:					
Instruction:					
Regular Programs	1,566,779	0	0	282,516	1,849,295
Special Programs	1,426,602	17,781	481,528	661,837	2,587,838
Adult and Continuing Education	7,147	0	0	0	7,147
Support Services					
Student Services	363,079	0	0	658,199	1,021,278
Instructional Staff	218,260	0	282,585	354,551	855,396
General Administration	286,189	0	0	45,984	332,173
School Administration	385,132	0	0	52,547	437,679
Business Services	224,983	0	0	10,320	235,303
Plant Services	665,891	0	39,069	26,089	731,049
Student Transportation Services	524,003	116,184	0	101,855	742,042
Food Services	55,049	0	0	530,147	585,196
Other	14,479	7,044	<b>57,2</b> 71	50,269	129,063
Debt Service					
Principal Retirement	0	0	0	60,000	60,000
Interest and Bank Charges	0	0	0	13,284	13.284
Total Expenditures	<u>\$5,737,593</u>	<u>\$141,099</u>	<u>\$860,453</u>	<u>\$2,847,598</u>	<u>\$9,586,743</u>

See Notes to Financial Statements

# TENSAS PARISH SCHOOL BOARD GOVERNMENTAL FUNDS STATEMENT OF REVENUES, EXPENDITURES AND CHANGES IN FUND BALANCE FOR THE YEAR ENDED JUNE 30, 2006

	General Fund	Disaster Food Regular	Title I	Other Governmental Funds	<u>Total</u>
Excess (Deficiency) of Revenues Over Expenditures	\$ 502,651	\$352,191	\$0	\$ 13,081	\$867,923
Other Financing Sources (Uses) Transfers In Transfers Out Total Other Financing Sources (Uses)	428,913 ( 72,920) 355,993	0 (352,191) (352,191)	0 0 0	81,824 ( <u>85,626</u> ) ( <u>3,802</u> )	510,737 ( 510,737) 0
Net Change in Fund Balances	858,644	0	0	9,279	867,923
Fund Balances - Beginning	1,215,017	0	_0	266,581	1,481,598
Fund Balances - Ending	<u>\$2,073,661</u>	<u>\$0</u>	<u>\$0</u>	<u>\$275,860</u>	\$2,349,521

# TENSAS PARISH SCHOOL BOARD RECONCILIATION OF THE GOVERNMENTAL FUNDS STATEMENT OF REVENUES, EXPENDITURES AND CHANGES IN FUND BALANCE TO THE STATEMENT OF ACTIVITIES FOR THE YEAR ENDED JUNE 30, 2006

Statement F

Total Net Change in Fund Balances - Governmental Funds

\$867,923

Amounts reported for governmental activities in the Statement of Activities are different because:

Capital outlays are reported in governmental funds as expenditures. However, in the Statement of Activities, the cost of those assets is allocated over their useful lives as depreciation expense. This is the amount by which capital outlays exceeds depreciation in the period:

Capital Outlays Reported as Fund Expenditures
Depreciation Expense

175,974

(272,017)

(96,043)

In the Statement of Activities, certain operating expenses - compensated absences - are measured by the amounts earned during the year. In the governmental funds, however, expenditures for these items are measured by the amount of financial resources used (actually paid). This year vacation and sick time used \$30,225 exceeded the amounts earned (\$25,098) by \$5,127.

5,127

Repayment of certificates of indebtedness is an expenditure in the governmental funds, but the repayment reduces long-term liabilities in the Statement of Assets.

60,000

Change in Net Assets of Governmental Activities

\$837,007

#### TENSAS PARISH SCHOOL BOARD STATEMENT OF FIDUCIARY ASSETS AND LIABILITIES JUNE 30, 2006

Statement G

	Retirement Trust <u>Fund</u>	School Activity <u>Fund</u>	_ Total
Assets Cash and Cash Equivalents Total Assets	\$87,006	\$39,015	\$126,021
	\$87,006	\$39,015	\$126,021
<u>Liabilities</u> Deposits Due Others <u>Total Liabilities</u>	\$87,006	\$39,015	\$126,021
	\$87,006	\$39,015	\$126,021

#### NOTE 1 - SUMMARY OF SIGNIFICANT ACCOUNTING POLICIES

The accompanying basic financial statements of the Tensas Parish School Board have been prepared in conformity with accounting principles generally accepted in the United States of America (GAAP) as applied to governmental unites. The Governmental Accounting Standards Board (GASB) is the accepted standard-setting body for establishing governmental accounting and financial reporting principles.

#### A. REPORTING ENTITY

The Tensas Parish School Board was created by Louisiana Revised Statute LSA-R.S. 17:51 to provide public education for the children within Tensas Parish. The School Board is authorized by LSA-R.S. 17:81 to establish policies and regulations for its own government consistent with the laws of the state of Louisiana and the regulations of the Louisiana Board of Elementary and Secondary Education. The School Board is comprised of seven members who are elected from seven districts for terms of four years.

The School Board operates three schools within the parish with a total enrollment of approximately 900 pupils. In conjunction with the regular educational programs, some of these schools offer special education and/or adult education programs. In addition, the School Board provides transportation and school food services for the students.

GASB Statement 14 establishes criteria for determining the governmental reporting entity and component units that should be included within the reporting entity. Under provisions of the statement, the School board is considered a primary government since it is a special-purpose government that has a separately elected governing body, is legally separate, and is fiscally independent of other state of local governments. As used in GASB Statement 14, fiscally independent means that the School Board may, without the approval or consent of another governmental entity, determine or modify its own budget, levy its own taxes or set rates or charges, and issue bonded debt. The school board also has no component units, defined by GASB Statement 14 as other legally separate organizations for which the elected School Board members are financial accountable. There are no other primary governments with which the School Board has a significant relationship.

#### B. FUNDS

The School Board uses funds to report on its financial position and the results of its operations. Fund accounting is designed to demonstrate legal compliance and to aid financial management by segregating transactions relating to certain government functions or activities.

A fund is a separate accounting entity with a self balancing set of accounts.

Funds of the School Board are classified into two categories: governmental and fiduciary. In turn, each category is divided into separate fund types. The fund classifications and a description of each existing fund type follow:

Governmental Funds Governmental funds account for all or most of the School Board's general activities, including the collection and disbursement of specific or legally restricted monies, the acquisition or construction of general fixed assets, and the servicing of general long-term debt. The School Board reports the following primary governmental funds:

<u>General Fund</u> - The general operating fund of the School Board accounts for all financial resources, except those required to be accounted for in other funds.

#### NOTE 1 - SUMMARY OF SIGNIFICANT ACCOUNTING POLICIES - CONTINUED

<u>Special Revenue Funds</u> - The special revenue funds account for the proceeds of specific revenue sources that are legally restricted to expenditures for specified purposes, or designated by the School Board to be accounted for separately.

<u>School Food Service</u> - The School food service fund of the School Board accounts for financial resources received and used for the feeding of students and teachers and maintaining the cafeterias.

<u>Capital Projects Fund</u> - The capital projects fund of the School Board accounts for financial resources received and used for the acquisition, construction, or improvement of capital facilities not reported in the other governmental fund.

<u>Fiduciary Funds</u> Fiduciary funds account for assets on behalf of outside parties, including other governments, or on behalf of other funds within the School Board. Fiduciary funds include:

<u>Retirement Trust Fund</u> - The retirement trust fund of the School Board accounts for employee contributions to the deferred compensation (457) program.

<u>School Activity</u> - The school activity fund of the School Board accounts for assets held by the School Board as agent for the individual schools and school organizations.

Agency funds are custodial in nature (assets equal liabilities) and do not involve measurement of results of operations.

#### C. MEASUREMENT FOCUS AND BASIS OF ACCOUNTING

Government-Wide Financial Statements (GWFS) The Statement of Net Assets and the Statement of Activities displays information about the reporting government as a whole. Fiduciary funds are not included in the GWFS. Fiduciary funds are reported only in the Statement of Fiduciary Net Assets at the fund financial statement level.

The Statement of Net Assets and the Statement of Activities was prepared using the economic resources measurement focus and the accrual basis of accounting. Revenues, expenses, gains, losses, assets and liabilities resulting from exchange and exchange-like transactions are recognized when the exchange takes place. Revenues, expenses, gains, losses, assets, and liabilities resulting from nonexchange transactions are recognized in accordance with the requirements of GASB Statement No. 33 "Accounting and Financial Reporting for Nonexchange Transactions."

<u>Program Revenues</u> - Program revenues include 1) charges for services provided, 2) operating grants and contributions, and 3) capital grants and contributions; program revenues reduce the cost of the function to be financed from the School Board's general revenues. Charges for services are primarily derived from cafeteria sales. Operating grants and contributions consist of the many educational grants received from the federal and state government.

Allocation of Indirect Expenses The School Board reports all direct expenses by function in the Statement of Activities. Direct expenses are those that are clearly identifiable by function. Indirect expenses of other functions are not allocated to those functions but are reported separately in the Statement of Activities. Depreciation expense was not allocated by function and is reported separately on the Statement of Activities. Interest on long-term debt is considered an indirect expense and is reported separately on the Statement of Activities.

#### NOTE 1 - SUMMARY OF SIGNIFICANT ACCOUNTING POLICIES - CONTINUED

Fund Financial Statements (FFS)

Governmental Fund Types The accounting and financial reporting treatment applied to a fund is determined by its measurement focus. Governmental fund types use the flow of current financial resources measurement focus and the modified accrual basis of accounting. Under the modified accrual basis of accounting revenues are recognized when susceptible to accrual (i.e., when they are "measurable and available"). "Measurable" means the amount of the transaction can be determined and "available" means collectible within the current period or soon enough thereafter to pay liabilities of the current period. The government considers all revenues available if they are collected within 60 days after year-end. Expenditures are recorded when the related fund liability is incurred, except for unmatured principal and interest on general long-term debt which is recognized when due, and certain compensated absences and claims and judgments which are recognized when the obligations are expected to be liquidated with expendable available financial resources.

With this measurement focus, only current assets and current liabilities are generally included on the balance sheet. Operating statement of these funds present increases and decrease in net current assets. The governmental funds use the following practices in recording revenues and expenditures:

#### Revenues

Entitlement and shared revenues (which include state equalization and state revenue sharing) are recorded as unrestricted grants-in-aid at the time of receipt or earlier if the susceptible to accrual criterial are met. Expenditure driven grants are recognized as revenue when the qualifying expenditures have been incurred and all other grant requirements have been met.

Other receipts become measurable and available when cash is received by the School Board and are recognized as revenue at that time.

Ad valorem taxes are recognized when all applicable eligibility requirements are met and the resources are available.

Sales taxes are recognized when the underlying exchange transaction occurs and the resources are available.

<u>Interest Income</u> on time deposits is recorded when the interest becomes measurable and available to finance expenditures of the fiscal period.

<u>Expenditures</u> Expenditures are generally recognized under the modified accrual basis of accounting when the related fund liability is incurred.

Salaries are recorded as paid. Salaries for nine-month employees are paid over twelve months and accrued at June 30.

Principal and interest on general long-term debt is recognized when due.

<u>Inventory</u> items are expensed as purchased except for inventory of the school lunch fund which is expensed as consumed.

#### NOTE 1 - SUMMARY OF SIGNIFICANT ACCOUNTING POLICIES - CONTINUED

<u>Compensated absences</u> are recognized as expenditures when leave is earned or upon termination of employment due to retirement or death.

Other Financing Sources (Uses) Transfers between funds that are not expected to be repaid (or other types, such as sale of fixed assets, debt extinguishment, and long-term debt proceeds) are accounted for as other financing sources (uses). These other financing sources (uses) are recognized at the time the underlying events occur.

<u>Fiduciary Funds</u> Fiduciary funds account for assets held by the government in a trustee capacity or as an agent on behalf of outside parities, including other governments, or on behalf of other funds with the School Board.

#### D. CASH AND CASH EQUIVALENTS

Cash includes amounts in demand deposits, interest bearing demand deposits, and money market accounts. Under state law, the School Board may deposit funds in demand deposits, interest-bearing demand deposits, money market accounts, or time deposits with state banks organized under Louisiana law and national banks having their principal offices in Louisiana.

#### E. SHORT-TERM INTERFUND RECEIVABLES/PAYABLES

During the course of operations, numerous transactions occur between individual funds for goods provided or services rendered. These receivables and payables are classified as interfund receivables/payables on the balance sheet. Short-term interfund loans are also classified as interfund receivables/payables.

#### F. ELIMINATION AND RECLASSIFICATIONS

In the process of aggregating data for the statement of net assets and the statement of activities, some amounts reported as interfund activity and balances in the funds were eliminated or reclassified. Interfund receivables and payables were eliminated to minimize the "grossing up" effect on assets and liabilities within the governmental activities column.

#### G. INVENTORY

Inventory items are expensed as purchased except for inventory of the school food service fund.

Inventory of the school food service special revenue fund consists of food purchased by the School Board and commodities granted by the United States Department of Agriculture through the Louisiana Department of Agriculture and Forestry. The commodities are recorded as revenues when received; however, all inventory items are recorded as expenditures when purchased. All purchased inventory items are valued at cost using first-in, first-out, FIFO, and commodities are assigned values based on information provided by the United States Department of Agriculture.

#### H. CAPITAL ASSETS

Capital assets are recorded at historical cost or estimated historical cost if purchased or constructed and depreciated over their estimated useful lives (including salvage value). The capitalization threshold is \$5000. Donated capital assets are recorded at their estimated fair value at the date of donation. Estimated useful life is management's estimate of how long the asset is expected to meet service demands. Straight line depreciation is used based on the following estimated useful lives:

**Buildings** 

10-40 Years

Furniture and Equipment

3-10 Years

Interest during construction is not capitalized on capital assets.

#### NOTE 1 - SUMMARY OF SIGNIFICANT ACCOUNTING POLICIES - CONTINUED

#### I. DEFERRED REVENUES

The School Board reports deferred revenues on its combined balance sheet. Deferred revenues arise when resources are received by the School Board before it has a legal claim to them, as when grant monies are received prior to the occurrence of qualifying expenditures. In subsequent periods, when the School Board has a legal claim to the resources, the liability for deferred revenue from the combined balance sheet is removed and the revenue is recognized.

#### J. COMPENSATED ABSENCES

All 12-month employees earn vacation leave each year, depending on their length of service with the School Board. Vacation leave can be accumulated but cannot exceed five days.

All School Board employees earn ten days of sick leave each year. Sick leave can be accumulated without limitation. Upon retirement or death, unused accumulated sick leave of up to twenty-five days is paid to the employee or to the employee's estate at the employee's current rate of pay. Under the Louisiana Teachers' Retirement System, and the Louisiana School Employees' Retirement System, all unpaid sick leave is used in the retirement benefit computation as earned service.

The School Board's recognition and measurement criteria for compensated absences follows:

GASB Statement 16 provides that vacation leave and other compensated absences with similar characteristics should be accrued as a liability as the benefits are earned by the employees if both of the following conditions are met:

- A. The employees' rights to receive compensation are attributable to services already rendered.
- B. It is probable that the employer will compensate the employees for the benefits through paid time off or some other means, such as cash payments at termination or retirement.

GASB Statement 16 provides that a liability for sick leave should be accrued using one of the following termination approaches:

- A. An accrual for earned sick leave should be made only to the extent it is probable that the benefits will result in termination payments, rather than be taken as absences due to illness or other contingencies, such as medical appointments and funerals.
- B. Alternatively, a governmental entity should estimate its accrued sick leave liability based on the sick leave accumulated at the balance sheet date by those employees who currently are eligible to receive termination payments as well as other employees who are expected to become eligible in the future to receive such payments. The School Board uses this approach.

#### K. BUDGETS

The School Board follows these procedures in establishing the budgetary data reflected in the combined financial statements:

State statute requires budgets to be adopted for the general fund and all special revenue funds.

Each year prior to September, the Superintendent submits to the Board proposed annual budgets for the general fund and special revenue funds. Public hearings are conducted, prior to the Board's approval, to obtain taxpayer comments. The operating budgets include proposed expenditures and the means of financing them.

#### NOTE 1 - SUMMARY OF SIGNIFICANT ACCOUNTING POLICIES - CONTINUED

#### L. BAD DEBTS

Uncollectible accounts receivable are recognized as bad debts through the establishment of an allowance account at the time information becomes available which would indicate the uncollectibility of the particular receivable. At June 30, 2006, \$0 were considered to be uncollectible.

Appropriations (unexpended budget balances) lapse at year-end.

Formal budget integration (within the accounting records) is employed as a management control device. All budgets are controlled at the function level. Budget amounts included in the accompanying financial statements include the original adopted budget and all subsequent amendments. The School Board adopts amended budgets early in June in order to participate in an "Advanced Funding Program." The variance between the amended budget and the actual expenditures are the result of receiving "Impact Aid for Displaced Students" notifications after the end of the fiscal year yet, required to be reported in the 2005-2006 year ended June 30, 2006.

#### M. RESTRICTED NET ASSETS

For the government-wide statement of net assets, net assets are reported as restricted when constraints placed on net asset use are either:

Externally imposed by creditors (such as debt covenants), grantors, contributors, or laws or regulations of other governments;

Imposed by law through constitutional provisions or enabling legislation.

When both restricted and unrestricted resources are available for use, it is the government's policy to use restricted resources first, then unrestricted resources as they are needed.

#### N. FUND EQUITY OF FUND FINANCIAL STATEMENTS

<u>Reserves</u> Reserves represent those portions of fund equity not appropriable for expenditures or legally segregated for a specific future use.

Designated Fund Balances Designated fund balances represent tentative plans for future use of financial resources.

#### O, INTERFUND ACTIVITY

Interfund activity is reported as either loans, services provided, reimbursements or transfers. Loans are reported as interfund receivables and payables as appropriate and are subject to elimination upon consolidation. Services provided, deemed to be at market or near market rates are treated as revenues and expenditures/expenses. Reimbursements are when one fund incurs a cost, charges the appropriate benefitting fund and reduces its related cost as a reimbursement. All other interfund transactions are treated as transfers. Transfers between governmental funds are netted as part of the reconciliation to the government-wide financial statements.

#### P. USE OF ESTIMATES

The preparation of financial statements in conformity with accounting principles generally accepted in the United States of America requires management to make estimates and assumptions that affect the reported amounts of assets and liabilities and disclosure of contingent assets and liabilities at the date of the financial statement and the reported amounts of revenues and expenditures during the reporting period. Actual results could differ from those estimates.

#### **Q. SALES TAXES**

The School Board has a one and a half cent parish-wide sales and use tax as authorized in special elections held May 20, 1969 and October 23, 1999. In accordance with the proposition approved by the voters of the parish, the net revenues derived from said sales and use tax is to be dedicated and used for the purpose to provide funds for the payment of salaries of school employees in the School System and operating expenses in connection with curriculum improvement.

Tax Rate	<b>Expiration</b>
1¢	Indefinite
1/2 ¢	2009

#### **NOTE 2 - LEVIED TAXES**

The following is a summary of authorized and levied ad valorem taxes for the 2006 tax rolls:

Parish Wide Taxes	<u>Authorized</u>	<u>Levied</u>	Expiration
Constitutional	4.45	4.45	N/A
Maintenance Tax	6.77	6.77	2012
District 3, Parishwide	11.30	11.30	2010
District 3, Special Maintenance	<u>11.30</u>	<u>11.30</u>	2009
-	<u>33.82</u>	<u>33.82</u>	

#### NOTE 3 DEPOSITS WITH FINANCIAL INSTITUTIONS

At June 30, 2006, the School Board has cash and cash equivalents (book balances) totaling \$1,858,486 as follows:

Demand Deposits - Statement of Net Assets	\$1,819,471
Demand Deposits - Fiduciary Fund	<u>39,015</u>
-	\$1,858,486

Deposits are stated at cost, which approximates fair value. Under state law, these deposits (or the resulting bank balances) must be secured by federal deposit insurance or the pledge of securities owned by the fiscal agent bank. The fair value of the pledged securities plus the federal deposit insurance must at all times equal the amount on deposit with the fiscal agent. These securities are held in the name of the pledging fiscal agent bank in a holding or custodial bank that is mutually acceptable to both parties.

At year-end, the School Board's carrying amount of deposits was \$1,858,486 and the bank balance was \$2,746,925. Of the bank balance, \$217,710 is covered by federal depository insurance. \$1,018,976 was collateralized with securities held by the pledging financial institution's trust department or agent but not in the School Board's name (GASB Category 3). The remaining \$621,800 is deposited with and secured by the Louisiana State Treasury.

#### **NOTE 4 - RECEIVABLES**

The balance of receivables at June 30, 2006, is shown below. The School Board expects to collect the full amount; therefore, no allowance for doubtful accounts has been established.

	General <u>Fund</u>	Disaster Relief <u>Regular</u>	_Title I_	Other Governmental Funds	Total
Class of Receivables	<del></del>	<del></del>			
Intergovernmental-Grants:					
Federal	\$ 18,420	\$258,645	\$425,790	\$469,976	\$1,172,831
State	71,086	0	0	21,800	92,886
Local Accounts	<u> 13,395</u>	0	0	0	13,395
<u>Total</u>	<u>\$102,901</u>	\$258,645	<u>\$425,790</u>	<u>\$491,776</u>	\$1,279,112

#### **NOTE 5 - CAPITAL ASSETS**

Capital asset balances and activity for the year ended June 30, 2006 is as follows:

cupital about balances and activity for the year one	300 00110 00, 2000	ID GD TOTTO TO		
	Balance			Balance
	<b>Beginning</b>	<b>Additions</b>	<b>Deletions</b>	_Ending_
Governmental Activities				
Land	\$ 309,540	<b>\$</b> 0	\$0	\$ 309,540
Exhaustible Capital Assets				
Buildings	9,290,426	0	0	9,290,426
Furniture and Equipment	1,028,660	175,974	<u>0</u>	1,204,634
<u>Total</u>	10,319,086	175,974	0	10,804,600
Less: Accumulated Depreciation				
Buildings	6,179,051	223,184	0	6,402,235
Furniture and Equipment	<u>861,342</u>	48,833	<u>0</u>	<u>910.175</u>
<u>Total</u>	7,040,393	272,017	<u>0</u>	7,312,410
Governmental Activities-Capital Assets, net	\$3,588,233	\$(96,043)	<u>\$0</u>	\$3,492,190

#### NOTE 6 - RETIREMENT SYSTEMS

Substantially all employees of the School Board are members of two statewide retirement systems. In general, professional employees (such as teachers and principals) and lunchroom workers are member of the Teachers' Retirement System of Louisiana; other employees, such as custodial personnel and bus drivers, are members of the Louisiana School Employees' Retirement System. These systems are cost-sharing, multiple-employer defined benefit pension plans administered by separate boards of trustees. Pertinent information relative to each plan follows:

#### A. TEACHERS RETIREMENT SYSTEM OF LOUISIANA (TRS)

The TRS consists of two membership plans: Regular Plan and Plan A. The TRS provides retirement benefits as well as disability and survivor benefits. Ten years of service credit is required to become vested for retirement benefits and five years to become vested for disability and survivor benefits. Benefits are established and amended by state statute. The TRS issues a publicly available financial report that includes financial statements and required supplementary information for the TRS. That report may be obtained by writing to the Teachers Retirement System of Louisiana, P.O. Box 94123, Baton Rouge, Louisiana 70804-9123, or by calling 504-925-6446.

#### NOTE 6 - RETIREMENT SYSTEMS - continued

Plan members are required to contribute 8.00 percent and 9.1 percent of their annual covered salary for the Regular Plan, and Plan A respectively. The School Board is required to contribute at an actuarially determined rate. The current rate is 15.9 percent, and 15.9 percent of annual covered payroll for the Regular Plan and Plan A, respectively. Member contributions and employer contributions for the TRS are established by state law and rates are established by the Public Retirement System's Actuarial Committee. The School Board's employer contributions for the TRS, as provided by state law, is funded by the State of Louisiana through annual appropriations, by deductions from local ad valorem taxes, and by remittances from the school board.

The School Board's contributions to the TRS for the years ending June 30, 2006, 2005 and 2004, were \$679,498, \$698,834 and \$610,552, respectively, equal to the required contributions for each year.

#### B. LOUISIANA SCHOOL EMPLOYEES' RETIREMENT SYSTEM (LASERS)

The LASERS provides retirement benefits as well as disability and survivor benefits. Ten years of service credit is required to become vested for retirement benefits and five years to become vested for disability and survivor benefits. Benefits are established and amended by state statute. The LASERS issues a publicly available financial report that includes financial statements and required supplementary information for the LASERS. That report may be obtained by writing to the Louisiana School Employees Retirement Systems, P.O. Box 44516, Baton Rouge, Louisiana 70804, or by calling 504-925-6484.

Plan members are required to contribute 7.5 percent of their annual covered salary and the school board is required to contribute at an actuarially determined rate. The current rate is 18.4 percent of annual covered payroll. Member contributions and employer contributions for the LASERS are established by state law and rates are established by the Public Retirement Systems' Actuarial Committee. The School Board's employer contribution for the LASERS is funded by the State of Louisiana through annual appropriations.

The School Board's contributions to the LASERS for the years June 30, 2006, 2005 and 2004, were \$82,367, \$72,915 and \$37,020, respectively, equal to the required contributions for each year.

#### NOTE 7 - OTHER POST-EMPLOYMENT BENEFITS

State statutes requires the School Board to provide certain continuing health care and life insurance benefits for its retired employees. Substantially all of the School Board's employees become eligible for these benefits if they reach normal retirement age while working for the School Board. These benefits for retirees and similar benefits for active employees are provided through the State Employees' Group Benefits Programs whose monthly premiums are paid jointly by the employee and the School Board. The cost of retiree benefits totaled \$481,041 for 71 retirees.

#### NOTE 8 - ACCOUNTS PAYABLE AND ACCRUALS

The payables at June 30, 2006 are as follows:

		Disaster		Other	
	General	Relief		Governmental	
	<u>Fund</u>	<u>Regular</u>	<u>Title I</u>	<u>Funds</u>	<u>Total</u>
Salaries and Benefits	\$370,217	\$ 0	\$50,923	\$24,899	\$446,039
Vendors	135,843	116,184	8,210	60,341	320,578
	<u>\$506,060</u>	<u>\$116,184</u>	<u>\$59,133</u>	<u>\$85,240</u>	<u>\$766,617</u>

#### NOTE 9 - COMPENSATED ABSENCES

At June 30, 2006, employees of the School Board have accumulated and vested \$212,357 of employee leave benefits.

#### NOTE 10 - AGENCY FUND DEPOSITS DUE OTHERS

A summary of changes in agency fund deposits due others for the year ended June 30, 2006 follows:

	Balance			Balance
	Beginning	<b>Additions</b>	<b>Deductions</b>	<b>Ending</b>
School Activity Funds	\$48,937	\$179,250	\$189,172	\$ 39,015
Retirement Trust Fund	<u>92,766</u>	11,316	<u>17,076</u>	<u>87,006</u>
	<u>\$141,703</u>	\$190,566	<u>\$206,248</u>	\$126,021

#### **NOTE 11 - LONG-TERM LIABILITIES**

The following is a summary of the long-term obligation transactions for the year ended June 30, 2006:

	Destarios			e de	Amounts
	Beginning			Ending	Due Within
	<u>Balance</u>	<u>Additions</u>	<b>Deletions</b>	<u>Balance</u>	One Year
Certificates of Indebtedness	\$325,000	0	\$60,000	\$265,000	\$62,000
Compensated Absences	<u>217,484</u>	<u>25,098</u>	30,225	<u>212,357</u>	<u> 16,873</u>
Long-Term Liabilities	<u>\$542,484</u>	<u>\$25,098</u>	<u>\$90,225</u>	<u>\$477,357</u>	<u>\$78,873</u>

#### Certificate of Indebtedness

The Board incurred debt through Certificates of Indebtedness Series 2001 of \$260,000 and Series 2002 of \$224,000 to provide funds to acquire, construct and improve public school buildings. The Series 2001 Certificates bear interest at 5.25%. The Series 2002 Certificates bear interest at 4.15% except \$32,000 which is financed non-interest bearing with the Louisiana Public Facilities Authority. Interest is payable on March 1 and September 1 of each year. The Certificates will mature serially on March 1 of each year.

#### NOTE 11 - LONG-TERM LIABILITIES - CONTINUED

The annual requirements to amortize the outstanding debt as of June 30, 2006 including interest payments are as follows:

Year Ended	Principal		
June 30.	<b>Payments</b>	Interest	<u>Total</u>
2007	\$ 62,000	\$11,827	\$73,827
2008	64,000	9,546	73,546
2009	68,000	6,539	74,539
2010	<u>71,000</u>	<u>3,343</u>	74,343
	<u>\$265,000</u>	<u>\$31,255</u>	\$296,255

The interest and certificates are payable at Tensas State Bank, Cross Keys Bank and Louisiana Public Facilities Authority, paying agents.

Pursuant to a parish wide election held April 15, 2000, the School Board is authorized to levy a special tax for the years 2000-2009. The tax rate for 2005 was 11,30 mills.

An amount of the annual tax sufficient to pay principal and interest due in each year will be set aside in a separate and special sinking fund account. At June 30, 2006, \$6,683 had been accumulated in the debt service fund for future debt requirements.

#### NOTE 12 - INTERFUND ASSETS/LIABILITIES

<u>Fund</u>	Receivable	<u>Payable</u>
General Fund	\$912,846	\$ 0
Disaster Relief - Regular	0	142,461
Title I	0	366,657
Other Governmental Funds	0	403,728
	<u>\$912,846</u>	\$912,846

#### NOTE 13 - INTERFUND TRANSFERS

Operating transfers for the year ended June 30, 2006 were as follows:

	<u>Transfers In</u>	<u>Transfers Out</u>
General Fund	\$428,913	\$72,920
Other Governmental Funds	81,824	85,626
Disaster Relief - Regular	0	<u>352,191</u>
	<u>\$510,737</u>	<u>\$510,737</u>

#### NOTE 14 - RISK MANAGEMENT

The Tensas Parish School Board is exposed to various risks of loss related to torts; theft of, damage to, and destruction of assets; errors and omissions; injuries to employees; and natural disasters. The School Board maintains commercial insurance coverage covering each of those risk of loss. Management believes such coverage is sufficient to preclude any significant uninsured losses to the School Board.

#### NOTE 15 - LITIGATION AND CLAIMS

<u>Litigation</u> The School Board is a defendant in various litigations as of June 30, 2006. Although the outcome of these lawsuits is not presently determinable, in the opinion of management and legal counsel of the School Board, resolution of these matters would not create a liability in excess of insurance coverage and therefore would not have a material adverse affect on the financial condition of the School Board.

Grant Disallowances The School Board participates in a number of state and federally assisted grant programs. The programs are subject to compliance audits under the single audit approach. Such audits could lead to requests for reimbursement by the grantor agency for expenditures disallowed under terms of the grants. School Board management believes that the amount of disallowance, if any, which may arise from future audits will not be material.




Exhibit 1-1

# TENSAS PARISH SCHOOL BOARD BUDGETARY COMPARISON SCHEDULE GENERAL FUND FOR THE YEAR ENDED JUNE 30, 2006

	Original Budget	Final Budget	Actual	Variance Favorable (Unfavorable)
Revenues	_ Budget_	Duuget	Actual	(Omavorable)
Local Sources:				
Taxes - Ad Valorem	\$1,214,260	\$1,234,320	\$1,246,502	\$ 12,182
1% Collected by Sheriff	43,465	43,670	44,929	1,259
Rentals, Leases & Royalties	15,097	12,600	12,600	0
Interest Income	18,888	22,792	50,854	28,062
Other	186,380	177,750	254,569	76,819
State Sources:	100,000	1,,,,,,,,,,,,,,,,,,,,,,,,,,,,,,,,,,,,,,	20 1,505	, 0,017
Unrestricted	3,945,870	4,443,863	4,439,084	(4,779)
State Revenue Sharing	29,715	29,715	26,084	(3,631)
Restricted	54,554	137,483	140,953	3,470
Other	5,942	5,942	7,663	1,721
Federal Sources	25,447	<u>25,447</u>	17,006	( 8,441)
Total Revenues	5,539,618	6,133,582	6,240,244	106,662
Total Revenues	3,337,010	0,155,502	0,2-10,2-14	100,002
Expenditures				
Instruction:				
Regular Programs	1,399,800	1,644,102	1,566,779	77,323
Special Programs	1,409,751	1,545,133	1,426,602	118,531
Adult and Continuing Education	5,650	2,512	7,147	(4,635)
Support Services:	5,050	2,512	7,177	(4,055)
Student Services	425,252	425,008	363,079	61,929
Instructional Staff	168,219	185,655	218,260	(32,605)
General Administration	295,611	329,386	286,189	43,197
School Administration	405,563	395,044	385,132	9,912
Business Services	218,382	237,283	224,983	12,300
Plant Services	588,091	680,232	665,891	14,341
Student, Transportation Services	525,487	671,632	524,003	147,629
Other	13,200	25,462	14,479	10,983
Food Services	32,309	41,036	55,049	( 14,013)
Total Expenditures	5,487,315	6,182,485	<u>5,73</u> 7,593	444,892
Excess (Deficit) Revenues Over Expenditures	52,303		502,651	551,554
Other Financing Sources (Uses)	32,303	(48,903)	302,031	331,33 <del>4</del>
Transfers In	20,000	A20 210	428,913	( 9,305)
Transfers Out	( 72,303)	438,218 ( <u>72,303)</u>	-	•
Total Other Financing Sources (Uses)			( 72,920)	( <u>617)</u>
Total Other Financing Sources (Uses)	( 52,303)	365,915	355,993	( 9,922)
Net Change in Fund Balance	0	317,012	858,644	541,632
Fund Balance - Beginning	1,215,017	1,215,017	1,215,017	0
Fund Balance - Ending	<u>\$1,215,017</u>	\$1,532,029	\$2,073,661	<u>\$541,632</u>

### TENSAS PARISH SCHOOL BOARD BUDGETARY COMPARISON SCHEDULE DISASTER RELIEF - REGULAR FOR THE YEAR ENDED JUNE 30, 2006

Exhibit 1-2

D.	Original Budget	Final Budget	Actual	Variance Favorable ( <u>Unfavorable)</u>
Revenues Federal Sources	<b>e</b> n	£402.200	6402 200	¢0
41	\$0 0	\$493,290 403,200	\$493,290 403,200	<u>\$0</u> 0
Total Revenues	U	493,290	493,290	U
Expenditures				
Instruction:				
Special Programs	0	17,871	17,871	0
Support Services:	Ü	.,,,,,	17,071	v
Student, Transportation Services	0	116,184	116,184	0
Other	0	7,044	7,044	0
Total Expenditures	$\frac{0}{0}$	141,099	141,099	$\frac{0}{0}$
	<del></del>			_
Excess (Deficit) Revenues Over Expenditures	0	352,191	352,191	0
Other Financing Sources (Uses)				
Transfers In	0	0	0	0
Transfers Out	_0	(352,191)	(352,191)	_0
Total Other Financing Sources (Uses)	_0	(352,191)	<u>(352,191)</u>	_0
	_	_	_	_
Net Change in Fund Balance	0	0	0	0
				•
Fund Balance - Beginning	_0	0	0	_0
End Delene Redine	<b>#</b> A	<b>.</b> .	<b>a</b>	ΦA
Fund Balance - Ending	<u>\$0</u>	<u>\$0</u>	<u>v                                      </u>	<u>\$0</u>

### TENSAS PARISH SCHOOL BOARD BUDGETARY COMPARISON SCHEDULE TITLE I FOR THE YEAR ENDED JUNE 30, 2006

Exhibit 1-3

Revenues	Original Budget	Final Budget	Actual	Variance Favorable (Unfavorable)
Federal Sources	<b>\$786,633</b>	<u>\$837,536</u>	<u>\$860,453</u>	<u>\$22,917</u>
Total Revenues	786,633	837,536	860,453	22,917
Expenditures				
Instruction:	420.021	472 400	401.500	(0.020)
Special Programs	430,821	473,489	481,528	(8,039)
Support Services: Instructional Staff	204.225	240,000	202 505	(17.407)
11	304,235	269,098	282,585	(13,487)
Plant Services	0	39,640	39,069	571
Other Trad Francisco	51,577	<u>55,309</u>	<u>57,271</u>	(1,962)
Total Expenditures	<u>786,633</u>	837,536	860,453	(22,917)
Excess (Deficit) Revenues Over Expenditures	0	0	0	0
Other Financing Sources (Uses)				
Transfers In	0	0	0	0
Transfers Out	<u> </u>	0	0	0_
Total Other Financing Sources (Uses)	0	0	0	0
Net Change in Fund Balance	0	0	0	0
Fund Balance - Beginning	0	0	0	0
Fund Balance - Ending	<u>\$ 0</u>	<u>\$</u> 0	<u>\$</u> 0	<u>\$ 0</u>

#### TENSAS PARISH SCHOOL BOARD NOTES TO BUDGETARY COMPARISON SCHEDULES FOR THE YEAR ENDED JUNE 30, 2006

#### A. BUDGETS

#### General Budget Practices

The School Board follows these procedures in establishing the budgetary data reflected in the financial statements:

State statute requires budgets to be adopted for the general fund and all special revenue funds.

Each year prior to September, the Superintendent submits to the Board proposed annual budgets for the general fund and special revenue funds. Public hearings are conducted, prior to the Board's approval, to obtain taxpayer comments. The operating budgets include proposed expenditures and the means of financing them.

Appropriations (unexpended budget balances) lapse a year-end.


Formal budget integration (within the accounting records) is employed as a management control device. All budgets are controlled at the function level. Budget amounts included in the accompanying financial statements include the original adopted budget and all subsequent amendments. These revisions were considered significant by the Board.

#### Encumbrances

Encumbrance accounting, under which purchase orders are recorded in order to reserve that portion of the applicable appropriation, is not employed. However, outstanding purchase orders are taken into consideration before expenditures are incurred in order to assure that applicable appropriations are not exceeded.

#### **Budget Basis of Accounting**

All governmental funds budgets are prepared on the modified accrual basis of accounting, a basis consistent with accounting principles generally accepted in the United States of America (GAAP). Budgeted amounts are originally adopted or amended by the Board. Legally, the Board must adopt a balanced budget; that is, total budgeted revenues and other financing sources including fund balance must equal or exceed total budgeted expenditures and other financing uses. State statutes require the Board to amend its budgets when revenues plus projected revenues within a fund are expected to be less than budgeted revenues by five percent or more and/or expenditures within a fund are expected to exceed budgeted expenditures by five percent or more. The School Board approves budgets at the function level and management can transfer amounts between line items within a function.



#### TENSAS PARISH SCHOOL BOARD NONMAJOR GOVERNMENTAL FUNDS COMBING BALANCE SHEET JUNE 30, 2006

Exhibit 2

	Special	Debt	
	Revenue	Service	_Total_
Assets			
Cash and Cash Equivalents	\$248,814	\$6,683	\$255,497
Receivables	491,776	0	491,776
Inventories	<u> 20.133</u>	0	20.133
Total Assets	<u>\$760,723</u>	<u>\$6,683</u>	<u>\$767,406</u>
Liabilities and Fund Balances			
Liabilities			
Accounts Payable and Accruals	\$81,298	\$3,942	\$ 85,240
Interfund Payables	403,728	0	403,728
Deferred Revenue	<u>2,578</u>	0	<u> </u>
Total Liabilities	487,604	3,942	491,546
Fund Balances			
Reserved	50,000	2,741	52,741
Unreserved	<u>223,119</u>	0	<u>223,119</u>
Total Fund Balances	<u>273,119</u>	<u>2,741</u>	<u>275,860</u>
Total Liabilities and Fund Balances	<u>\$760,723</u>	<u>\$6,683</u>	<u>\$767,406</u>

#### TENSAS PARISH SCHOOL BOARD NONMAJOR GOVERNMENTAL FUNDS

#### COMBINING STATEMENT OF REVENUES, EXPENDITURES AND CHANGES IN FUND BALANCE

Exhibit 3

FOR THE YEAR ENDED JUNE 30, 2006

Revenues	Special <u>Revenue</u>	Debt <u>Service</u>	Total
Local Services			
Taxes - Sales and Use	\$ 702,760	<b>\$</b> 0	\$ 702,760
Interest Income	10,036	266	10,302
Other	20,129	0	20,129
State Sources	20,123	v	20,123
Unrestricted	15,332	0	15,332
Restricted	483,431	0	483,431
Federal Sources	<u>1,628,725</u>	0	1,628,725
Total Revenues	2,860,413	266	2,860,679
Total Revenues	2,000,413	200	2,000,079
<u>Expenditures</u>			
Instruction:			
Regular Programs	282,516	0	282,516
Special Programs	661,837	0	661,837
Support Services	·		
Student Services	658,199	0	658,199
Instructional Staff	354,551	0	354,551
General Administrative	45,984	0	45,984
School Administrative	52,547	0	52,547
Business Services	10,320	0	10,320
Plant Services	26,089	0	26,089
Student Transportation Services	101,855	0	101,855
Food Services	530,147	0	530,147
Other	50,269	0	50,269
Debt Service	,		•
Principal Retirement	0	60,000	60,000
Interest and Bank Charges	0	13,284	13,284_
Total Expenditures	2,774,314	73,284	2,847,598
Excess (Deficiency) of Revenues Over	06.000	(72.010)	12.001
Expenditures	86,099	(73,018)	13,081
Other Financing Sources (Uses)			
Transfers In	8,904	72,920	81,824
Transfers Out	( 85,626)	0	( 85,626)
Total Other Financing Sources (Uses)	(76,722)	72,920	(3,802)
	<u>, , , , , , , , , , , , , , , , , , , </u>	<u> </u>	<u></u>
Net Change in Fund Balances	9,377	(98)	9,279
Fund Balances - Beginning	263,742	2,839	266,581
Fund Balances - Ending	<u>\$ 273,119</u>	<u>\$ 2,741</u>	\$ 275,860
T .			

		Sales		
	Lunch	Tax	Katrina	Education
_	Fund	Fund	Disaster	Excellence
<u>Assets</u>				
Cash & Cash Equivalents	\$207,499	\$40,977	\$0	\$0
Receivables	9,174	0	0	0
Inventories	20,133	0	0	0
Total Assets	\$236,806	\$40,977	\$0	\$0
Liabilities and Fund Balance				
Accounts Payable and Accruals	\$327	\$1,536	\$0	\$0
Interfund Payables	2,801	0	0	(2,578)
Deferred Revenue	0	0	0	2,578
Total Liabilities and Fund Balances	3,128	1,536	0	(0)
Fund Balances				
Reserved	50,000	0	0	0
Unreserved	183,678	39,441	0	0
Total Fund Balances	233,678	39,441	0	0
Total Liabilities and Fund Balances	\$236,806	\$40,977	\$0	(\$0)

	06 Disaster	06 Disaster		
	Relief Spec	Relief	Idea	Idea
	Education	Non Public	Fund	Fund
<u>Assets</u>				
Cash & Cash Equivalents	\$0	\$0	\$0	\$0
Receivables	37,839	559	0	84,035
Inventories	0	0	0	0
Total Assets	\$37,839	\$559	\$0	\$84,035
Liabilities and Fund Balance				
Accounts Payable and Accruals	\$20,746	\$0	\$0	\$0
Interfund Payables	17,093	559	0	84,035
Deferred Revenue	0	0	0	0
Total Liabilities and Fund Balances	37,839	559	0	84,035
Fund Balances				
Reserved	0	0	0	0
Unreserved	0	0	0	0
<b>Total Fund Balances</b>	0	0	0	0
Total Liabilities and Fund Balances	\$37,839	\$559	\$0	\$84,035

	Spec Ed Pre School	State Grant	State Grant	State Grant
	Fund	Delaney	T.Arnold	Wade
<u>Assets</u>		,,,,,,,,,,,,,,,,,,,,,,,,,,,,,,,,,,,,,,,		
Cash & Cash Equivalents	\$0	\$0	\$0	\$0
Receivables	22,507	0	18,156	3,644
Inventories	0	0	0	0
Total Assets	\$22,507	\$0	\$18,156	\$3,644
Liabilities and Fund Balance				
Accounts Payable and Accruals	\$13,170	\$0	\$0	\$392
Interfund Payables	9,337	0	18,156	3,252
Deferred Revenue	0	0	0	0
Total Liabilities and Fund Balances	22,507	0	18,156	3,644
Fund Balances				
Reserved	0	0	0	0
Unreserved	0	0	0	0
Total Fund Balances	0	0	0	0
Total Liabilities and Fund Balances	\$22,507	\$0	\$18,156	\$3,644

	State	State	State	IASA
	Grant	Grant	Grant	Title IV
	Johnson	Blount	Fletcher	Fund
<u>Assets</u>				
Cash & Cash Equivalents	\$0	\$0	\$0	\$0
Receivables	0	0	0	3,163
Inventories	0	0	0	0
Total Assets	\$0	\$0	\$0	\$3,163
Liabilities and Fund Balance				
Accounts Payable and Accruals	\$6,351	\$0	\$0	\$2,945
Interfund Payables	(6,351)	0	0	218
Deferred Revenue	0	0	0	0
Total Liabilities and Fund Balances	0	0	0	3,163
Fund Balances				
Reserved	0	0	0	0
Unreserved	0	0	0	0
Total Fund Balances	0	0	0	0
Total Liabilities and Fund Balances	\$0	\$0	\$0	\$3,163

		21st		Title IV
	Title II	Century	REAP	Drug Free
	Fund	Fund	Fund	Fund
<u>Assets</u>				
Cash & Cash Equivalents	\$0	\$0	\$0	\$0
Receivables	81,960	167,229	30,604	0
Inventories	0	0	0	0
Total Assets	\$81,960	\$167,229	\$30,604	\$0
Liabilities and Fund Balance				
Accounts Payable and Accruals	\$7,513	\$0	\$17,387	\$2,573
Interfund Payables	74,447	167,229	13,217	(2,573)
Deferred Revenue	0	0	0	0
Total Liabilities and Fund Balances	81,960	167,229	30,604	0
Fund Balances				
Reserved	0	0	0	0
Unreserved	0	0	0	0_
Total Fund Balances	0	0	0	0
Total Liabilities and Fund Balances	\$81,960	\$167,229	\$30,604	\$0

	Innovative Education Program	Adult Education Fund	Secondary Federal Program	Enhancing Thru Technology
<u>Assets</u>				
Cash & Cash Equivalents	\$338	\$0	\$0	\$0
Receivables	0	0	0	4,835
Inventories	0	0_	0	0
Total Assets	\$338	\$0	\$0	\$4,835
Liabilities and Fund Balance				
Accounts Payable and Accruals	\$0	\$0	\$0	\$0
Interfund Payables	338	0	0	4,835
Deferred Revenue	0	0	0	0
Total Liabilities and Fund Balances	338	0	0	4,835
Fund Balances				
Reserved	0	0	0	0
Unreserved	0	0	0	0
Total Fund Balances	0	0	0	0
Total Liabilities and Fund Balances	\$338	\$0	\$0	\$4,835

	Enhancing Thru Technology	Schooltech State Fund	Louisiana 1st Fund	Louisiana 1st Fund
Assets				
Cash & Cash Equivalents	\$0	\$0	\$0	\$0
Receivables	0	0	0	0
Inventories	0	0	0	0
Total Assets	\$0	\$0	\$0	\$0
Liabilities and Fund Balance				
Accounts Payable and Accruals	\$1,238	\$0	\$866	\$4,216
Interfund Payables	(1,238)	0	(866)	(4,216)
Deferred Revenue	0	0	0	0
Total Liabilities and Fund Balances	(0)	0	0	(0)
Fund Balances				
Reserved	0	0	0	0
Unreserved	0	0	0	0
Total Fund Balances	<u>0</u>	0	0	0
Total Liabilities and Fund Balances	(\$0)	\$0	\$0	(\$0)

	8GSEBG Tensas	
	Fund	Total
Assets		10441
Cash & Cash Equivalents	\$0	\$248,814
Receivables	28,071	491,776
Inventories	0	20,133
Total Assets	\$28,071	\$760,723
Liabilities and Fund Balance		
Accounts Payable and Accruals	\$2,038	\$81,298
Interfund Payables	26,033	403,728
Deferred Revenue	0	2,578
Total Liabilities and Fund Balances	28,071	487,604
Fund Balances		
Reserved	0	50,000
Unreserved	0	223,119
Total Fund Balances	0	273,119
Total Liabilities and Fund Balances	\$28,071	\$760,723

	Lunch	Sales Tax	Katrina	Education
	Fund	Fund	Disaster	Excellence
Revenues		<del></del>	· · · · · · · · · · · · · · · · · · ·	<u> </u>
Local Sources				
Taxes - Sales & Use	\$0	\$702,760	\$0	\$0
Interest Income	4,745	5,291	0	0
Other	20,129	0	0	0
State Sources				
Unrestricted	15,332	0	0	0
Restricted	0	0	0	117,028
Federal Sources	460,858	0	34,347	0
Total Revenues	501,064	708,051	34,347	117,028
Expenditures				
Instruction:				
Regular Programs	0	273,196	0	0
Special Programs	0	160,761	15,088	0
Support Services				
Pupil Support Service	0	37,971	0	58,218
Instructional Staff	0	24,124	0	58,810
General Administrative	0	41,486	0	0
School Administrative	0	52,547	0	0
Business Services	0	10,320	0	0
Plant Services	0	25,775	0	0
Student Transportation Services	0	21,240	18,259	0
Food Services	522,730	7,417	0	0
Other	0	0	1,000	0
Total Expenditures	522,730	654,837	34,347	117,028
Excess (Deficiency) of Revenues	(21,666)	53,214	0	0
Over Expenditures				
Other Financing Sources (Uses)				
Transfers Out	0	31,075	0	0
Transfers In	8,904	0	0	0
Total Other Financing Sources (Uses)	8,904	(31,075)	0	0
Net Changes in Fund Balances	(12,762)	22,139	0	0
Fund Balances - Beginning	246,440	17,302	0	0
Fund Balances - Ending	\$233,678	\$39,441	\$0	\$0

	06 Disaster Relief Spec Education	06 Disaster Relief Non Public	Idea Fund	Idea Fund
Revenues				
Local Sources				
Taxes - Sales & Use	\$0	\$0	\$0	\$0
Interest Income	0	0	0	0
Other	0	0	0	0
State Sources	_	_	_	_
Unrestricted	0	0	0	0
Restricted	0	0	0	0
Federal Sources	76,388	1,675	19,407	251,300
Total Revenues	76,388	1,675	19,407	251,300
Expenditures				
Instruction:				
Regular Programs	0	0	0	0
Special Programs	0	1,642	12,979	176,792
Support Services				
Pupil Support Service	0	0	1,097	34,426
Instructional Staff	0	0	4,030	22,412
General Administrative	0	0	0	0
School Administrative	0	0	0	0
Business Services	0	0	0	0
Plant Services	0	0	0	0
Student Transportation Services	20,746	0	0	0
Food Services	0	0	0	0
Other	1,091	33	1,301	17,670
Total Expenditures	21,837	1,675	19,407	251,300
Excess (Deficiency) of Revenues	54,551	0	0	0
Over Expenditures				
Other Financing Sources (Uses)				
Transfers Out	54,551	0	0	0
Transfers In	0		0	0
Total Other Financing Sources (Uses)	(54,551)			0
Net Changes in Fund Balances	(0)	0	0	0
Fund Balances - Beginning	0	0	0	0
Fund Balances - Ending	\$0	\$0	\$0	\$0

	Spec Ed Pre School	State Grant	State Grant	State Grant
_	<u>Fund</u>	Delaney	T.Arnold	Wade
Revenues				
Local Sources	<b>a</b> n o	<b>6</b> 0	<b>ው</b> ለ	<b>ው</b> ስ
Taxes - Sales & Use	\$0	\$0	\$0	\$0
Interest Income	0	0	0	0
Other	0	0	0	0
State Sources	0	0	0	0
Unrestricted	0	0	0	(5,000
Restricted	0	36,792	26,346	65,999
Federal Sources	22,508	0	0 -	
Total Revenues	22,508	36,792	26,346	65,999
<u>Expenditures</u>				
Instruction:				
Regular Programs	0	0	0	0
Special Programs	0	27,763	0	6,999
Support Services				
Pupil Support Service	20,952	9,029	24,021	0
Instructional Staff	0	0	0	59,000
General Administrative	0	0	0	0
School Administrative	0	0	0	0
Business Services	0	0	0	0
Plant Services	0	0	0	0
Student Transportation Services	0	0	2,325	0
Food Services	0	0	0	0
Other	1,556	0	0	0
Total Expenditures	22,508	36,792	26,346	65,999
Excess (Deficiency) of Revenues Over Expenditures	0	0	(0)	(0)
Other Financing Sources (Uses)				
Transfers Out	0	0	0	0
Transfers In	0	0	0	0
Total Other Financing Sources (Uses)	0	0	0	0
Net Changes in Fund Balances	0	0	(0)	0
Fund Balances - Beginning	0	0	0	0
Fund Balances - Ending	\$0	\$0	\$0	\$0

	State Grant Johnson	State Grant Blount	State Grant Fletcher	IASA Title IV Fund
Revenues	Johnson	Blount	Pietellel	ruitu
Local Sources				
Taxes - Sales & Use	\$0	\$0	\$0	\$0
Interest Income	0	0	0	0
Other	0	0	0	0
State Sources		_	_	_
Unrestricted	0	0	0	0
Restricted	10,000	2,696	9,774	0
Federal Sources	0	0	0	3,163
Total Revenues	10,000	2,696	9,774	3,163
Expenditures				
Instruction:	0	0	0	
Regular Programs	10.000	0	0	0
Special Programs	10,000	0	9,774	2,945
Support Services	Λ		0	0
Pupil Support Service	0	0	0	0
Instructional Staff	0	2,696	0	0
General Administrative	0	0	0	0
School Administrative	0	0	0	0
Business Services	0	0	0	0
Plant Services	0	0	0	0
Student Transportation Services	0	0	0	0
Food Services	0	0	0	0
Other	0	0	0 774	218
Total Expenditures	10,000	2,696	9,774	3,163
Excess (Deficiency) of Revenues Over Expenditures	0	0	0	0
Other Financing Sources (Uses)				
Transfers Out	0	0	0	0
Transfers In	0	0	0	0
Total Other Financing Sources (Uses)	0	0	0	0
Net Changes in Fund Balances	0	0	0	0
Fund Balances - Beginning	0	0	0	0
Fund Balances - Ending	\$0	\$0	\$0	\$0_

	Title II Fund	21st Century Fund	REAP Fund	Title IV Drug Free Fund
Revenues				
Local Sources				
Taxes - Sales & Use	\$0	\$0	\$0	\$0
Interest Income	0	0	0	0
Other	0	0	0	0
State Sources				
Unrestricted	0	0	0	0
Restricted	0	0	0	0
Federal Sources	230,869	377,390	50,154	11,158
Total Revenues	230,869	377,390	50,154	11,158
Expenditures				
Instruction:	^			0.000
Regular Programs	0	0	0	9,320
Special Programs	131,057	0	35,572	0
Support Services				
Pupil Support Service	14,541	260,411	10,974	1,561
Instructional Staff	64,211	74,981	0	0
General Administrative	4,498	0	0	0
School Administrative	0	0	0	0
Business Services	0	0	0	0
Plant Services	0	0	0	0
Student Transportation Services	0	38,285	0	0
Food Services	0	0	0	0
Other	16,562	3,713	3,608	277
Total Expenditures	230,869	377,390	50,154	11,158
Excess (Deficiency) of Revenues	0	0	0	0
Over Expenditures				
Other Financing Sources (Uses)				
Transfers Out	0	0	0	0
Transfers In	0	0	0	0
Total Other Financing Sources (Uses)	0	0	0	0
Net Changes in Fund Balances	0	0	0	0
Fund Balances - Beginning	0	0	0	0
Fund Balances - Ending	\$0	\$0	\$0	\$0

	Innovative Education Program	Adult Education Fund	Secondary Federal Program	Enhancing Thru Technology
Revenues				
Local Sources				
Taxes - Sales & Use	\$0	\$0	\$0	\$0
Interest Income	0	0	0	0
Other	0	0	0	0
State Sources				
Unrestricted	0	0	0	0
Restricted	0	0	0	0
Federal Sources	4,846	2,874	33,912	12,141
Total Revenues	4,846	2,874	33,912	12,141
Expenditures				
Instruction:	_		_	
Regular Programs	0	0	0	0
Special Programs	0	0	32,912	11,606
Support Services				
Pupil Support Service	4,508	1,448	0	0
Instructional Staff	0	1,112	0	0
General Administrative	0	0	0	0
School Administrative	0	0	0	0
Business Services	0	0	0	0
Plant Services	0	314	0	0
Student Transportation Services	0	0	1,000	0
Food Services	0	0	0	0
Other	338	0	0	535
Total Expenditures	4,846	2,874	33,912	12,141
Excess (Deficiency) of Revenues	0	0	0	0
Over Expenditures				
Other Financing Sources (Uses)				_
Transfers Out	0	0	0	0
Transfers In	0	0	0	0
Total Other Financing Sources (Uses)		0	0	0
Net Changes in Fund Balances	0	0	0	0
Fund Balances - Beginning	0	0	0	0
Fund Balances - Ending	<u>\$0</u>	\$0	\$0	<u>\$0</u>

	Enhancing Thru Technology	Schooltech State Fund	Louisiana Ist Fund	Louisiana 1st Fund
Revenues	Technology	- Tuna	Tund	
Local Sources				
Taxes - Sales & Use	\$0	\$0	\$0	\$0
Interest Income	0	0	0	0
Other	0	0	0	0
State Sources				
Unrestricted	0	0	0	0
Restricted	0	63,605	0	66,585
Federal Sources	5,820		29,915	
Total Revenues	5,820	63,605	29,915	66,585
<u>Expenditures</u>				
Instruction:				
Regular Programs	0	0	0	0
Special Programs	3,005	22,942	0	0
Support Services				
Pupil Support Service	136	167	27,548	66,585
Instructional Staff	2,679	40,496	0	0
General Administrative	0	0	0	0
School Administrative	0	0	0	0
Business Services	0	0	0	0
Plant Services	0	0	0	0
Student Transportation Services	0	0	0	0
Food Services	0	0	0	0
Other	0	0	2,367	0
Total Expenditures	5,820	63,605	29,915	66,585
Excess (Deficiency) of Revenues	0	0	0	0
Over Expenditures				
Other Financing Sources (Uses)				
Transfers Out	0	0	0	0
Transfers In	0	0	0	0
Total Other Financing Sources (Uses)	0	0	0	0
Net Changes in Fund Balances	0	0	0	0
Fund Balances - Beginning	0	0	0	0
Fund Balances - Ending	\$0	\$0	\$0	\$0

# TENSAS PARISH SCHOOL BOARD NONMAJOR SPECIAL REVENUE FUNDS COMBINING STATEMENT OF REVENUES EXPENDITURES AND CHANGES IN FUND BALANCES FOR THE YEAR ENDED JUNE 30, 2006

#### **8GSEBG**

	Tensas	
	Fund	Total
Revenues		
Local Sources		
Taxes - Sales & Use	\$0	\$702,760
Interest Income	0	10,036
Other	0	20,129
State Sources		
Unrestricted	0	15,332
Restricted	84,606	483,431
Federal Sources		1,628,725
Total Revenues	84,606	2,860,413
Expenditures		
Instruction:		
Regular Programs	0	282,516
Special Programs	0	661,837
Support Services		
Pupil Support Service	84,606	658,199
Instructional Staff	0	354,551
General Administrative	0	45,984
School Administrative	0	52,547
Business Services	0	10,320
Plant Services	0	26,089
Student Transportation Services	0	101,855
Food Services	0	530,147
Other	0	50,269
Total Expenditures	84,606	2,774,314
Excess (Deficiency) of Revenues	0	86,099
Over Expenditures		
Other Financing Sources (Uses)		
Transfers Out	0	(85,626)
Transfers In	0	8,904
Total Other Financing Sources (Uses)	0	(76,722)
Net Changes in Fund Balances	0	9,377
Fund Balances - Beginning	0	263,742
Fund Balances - Ending	\$0	\$273,119
<del>-</del>		

## TENSAS PARISH SCHOOL BOARD AGENCY FUNDS SCHEDULE OF CHANGES IN DEPOSITS DUE OTHERS FOR THE YEAR ENDED JUNE 30, 2006

Exhibit 6

Retirement Trust Fund	Balance Beginning \$92,766	<u>Additions</u> \$11,316	Deductions \$17,076	Balance Ending \$87,006
Davidson High School	7,286	40,794	46,412	1,668
Lisbon Elementary	10,698	0	10,698	0
Newellton High School	21,685	93,194	99,678	15,201
Tensas Elementary	9,268	45,262	32,384	22,146
Total	<u>\$141,703</u>	<u>\$190,566</u>	<u>\$206,248</u>	<u>\$126,021</u>

#### TENSAS PARISH SCHOOL BOARD SCHEDULE OF COMPENSATION PAID BOARD MEMBERS Exhibit 7 YEAR ENDED JUNE 30, 2006

NAME Annice Miller	<u>AMOUNT</u> \$2,700
Steve Vinson	2,700
Marie Bachus	2,700
Joe Gossett	2,700
Esaw Turner	2,700
Larry Foster	2,700
Mary Louise Carter	2,700 18,900

#### MARCUS, ROBINSON and HASSELL

CERTIFIED PUBLIC ACCOUNTANTS
P. O. BOX 2896
TELEPHONE 322-8106
FAX 387-5015
MONROE, LOUISIANA 71207-2896

Harvey Marcus, CPA John Robinson, CPA Doyle Hassell, CPA MEMBER
AMERICAN INSTITUTE OF
CERTIFIED PUBLIC ACCOUNTANTS
SOCIETY OF LOUISIANA
CERTIFIED PUBLIC ACCOUNTANTS

### INDEPENDENT AUDITOR'S REPORT ON INTERNAL CONTROL OVER FINANCIAL REPORTING AND ON COMPLIANCE AND OTHER MATTERS BASED ON AN AUDIT OF FINANCIAL STATEMENTS PERFORMED IN ACCORDANCE WITH GOVERNMENT AUDITING STANDARDS

To the Board Members Tensas Parish School Board St. Joseph, Louisiana

We have audited the financial statements of the governmental activities, each major fund, and the aggregate remaining fund information of Tensas Parish School Board, as of and for the year ended June 30, 2006, which collectively comprise the School Board's basic financial statements and have issued our report thereon dated December 13, 2006. We conducted our audit in accordance with auditing standards generally accepted in the United States of America and the standards applicable to financial audits contained in Government Auditing Standards, issued by the Comptroller General of the United States.

#### Internal Control Over Financial Reporting

In planning and performing our audit, we considered the Tensas Parish School Board's internal control over financial reporting in order to determine our auditing procedures for the purpose of expressing our opinion on the general-purpose financial statements and not to provide assurance on the internal control over financial reporting. However, we noted a certain matter involving the internal control over financial reporting and its operation that we consider to be a reportable condition. Reportable conditions involve matters coming to our attention relating to significant deficiencies in the design or operation of the internal control over financial reporting that, in our judgment, could adversely affect Tensas Parish School Board's ability to record, process, summarize and report financial data consistent with the assertions of management in the general-purpose financial statements. The reportable condition is described in the accompanying schedule of findings and questioned costs as item 2006-1.

A material weakness is a condition in which the design or operation of one or more of the internal control components does not reduce to a relatively low level the risk that misstatements in amounts that would be material in relation to the general-purpose financial statements being audited may occur and not be detected within a timely period by employees in the normal course of performing their assigned functions. Our consideration of the internal control over financial reporting would not necessarily disclose all matters in the internal control that might be reportable conditions and, accordingly, would not necessarily disclose all reportable conditions that are also considered to be material weaknesses. However, we do not believe the reportable condition described above is a material weakness.

#### Compliance

As part of obtaining reasonable assurance about whether the Tensas Parish School Board's general-purpose financial statements are free of material misstatement, we performed tests of its compliance with certain provisions of laws, regulations, contracts and grants, noncompliance with which could have a direct and material effect on the

determination of financial statement amounts. However, providing an opinion on compliance with those provisions was not an objective of our audit and, accordingly, we do not express such an opinion. The results of our tests disclosed an instance of noncompliance that is required to be reported under <u>Government Auditing Standards</u> which is described in the accompanying schedule of findings and questioned costs as item 2006-1.

This report is intended solely for the information and use of management of the School Board, the Department of Education, the Legislative Auditor of Louisiana, federal awarding agencies, and pass through entities and is not intended to be, and should not be, used by anyone other than the specified parties. Under Louisiana Revised Statute 24:513, this report is to be distributed by the Legislative Auditor as a public document.

Marcus, Robinson and Hassell

Maraus Robinson o Harold

December 13, 2006

#### MARCUS, ROBINSON and HASSELL

CERTIFIED PUBLIC ACCOUNTANTS
P. O. BOX 2896
TELEPHONE 322-8106
FAX 387-5015
MONROE, LOUISIANA 71207-2896

Harvey Marcus, CPA John Robinson, CPA Doyle Hassell, CPA MEMBER
AMERICAN INSTITUTE OF
CERTIFIED PUBLIC ACCOUNTANTS
SOCIETY OF LOUISIANA
CERTIFIED PUBLIC ACCOUNTANTS

#### INDEPENDENT AUDITOR'S REPORT ON COMPLIANCE WITH REQUIREMENTS APPLICABLE TO EACH MAJOR PROGRAM AND INTERNAL CONTROL OVER COMPLIANCE IN ACCORDANCE WITH OMB CIRCULAR A-133

To the Board Members Tensas Parish School Board St. Joseph, Louisiana

#### Compliance

We have audited the compliance of the Tensas Parish School Board with the types of compliance requirements described in the U.S. Office of Management and Budget (OMB) Circular A-133 Compliance Supplement that are applicable to each of its major federal programs for the year ended June 30, 2006. The Tensas Parish School Board's major federal programs are identified in the summary of auditors results section of the accompanying schedule of findings and questioned costs. Compliance with the requirements of laws, regulations, contracts and grants applicable to each of its major federal programs is the responsibility of the Tensas Parish School Board's management. Our responsibility is to express an opinion on the Tensas Parish School Board's compliance based on our audit.

We conducted our audit of compliance in accordance with auditing standards generally accepted in the United States of America; the standards applicable to financial audits contained in Government Auditing Standards, issued by the Comptroller General of the United States; and OMB Circular A-133, Audits of States, Local Governments, and Non-Profit Organizations. Those standards and OMB Circular A-133 require that we plan and perform the audit to obtain reasonable assurance about whether noncompliance with the types of compliance requirements referred to above that could have a direct and material effect on a major federal program occurred. An audit includes examining, on a test basis, evidence about the Tensas Parish School Board's compliance with those requirements and performing such other procedures as we considered necessary in the circumstances. We believe that our audit provides a reasonable basis for our opinion. Our audit does not provide a legal determination on the Tensas Parish School Board's compliance with those requirements.

In our opinion, the Tensas Parish School Board complied, in all material respects, with the requirements referred to above that are applicable to each of its major federal programs for the year ended June 30, 2006.

#### Internal Control Over Compliance

The management of the Tensas Parish School Board is responsible for establishing and maintaining effective internal control over compliance with requirements of laws, regulations, contracts and grants applicable to federal programs. In planning and performing our audit, we considered the Tensas Parish School Board's internal control over compliance with requirements that could have a direct and material effect on a major federal program in order to determine our auditing procedures for the purpose of expressing our opinion on compliance and to test and report on internal control over compliance in accordance with OMB Circular A-133.

Our consideration of the internal control over compliance would not necessarily disclose all matters in the internal control that might be a material weakness. A material weakness is a reportable condition in which the design or operation of one or more of the internal control components does not reduce to a relatively low level the risk that noncompliance with applicable requirements of laws, regulations, contracts and grants caused by error or fraud that would be material in relation to a major federal program being audited may occur, and not be detected within a timely period by employees in the normal course of performing their assigned functions. We noted no matters involving the internal control over compliance and its operation that we consider to be a material weakness.

This report is intended solely for the information and use of management of the School Board, the Department of Education, the Legislative Auditor of Louisiana, federal awarding agencies, and pass through entities and is not intended to be, and should not be, used by anyone other than the specified parties. Under Louisiana Revised Statute 24:513, this report is to be distributed by the Legislative Auditor as a public document.

Marcus, Robinson and Hassell

Marcus Robinson Horsell

December 13, 2006

#### TENSAS PARISH SCHOOL BOARD SCHEDULE OF EXPENDITURES OF FEDERAL AWARDS YEAR ENDED JUNE 30, 2006

		PASS THROUGH	
FEDERAL GRANTOR/	CED .	ENTITY	THE PROPERTY.
PASS THROUGH GRANTOR/	CFDA	IDENTIFICATION	EXPEN-
PROGRAM TITLE	<u>NUMBER</u>	<u>NUMBER</u>	<u>DITURES</u>
United States Department of Agriculture:			
Food and Nutrition Services:			
Passed Through State Department of Education:			
National School Lunch Program	10.555	N/A	\$301,454
School Breakfast Program	10.553	N/A	126,311
Passed Through State Department of Agriculture:		- 117-	
Food Distribution Program	10.550	N/A	33,093
TOTAL UNITED STATES DEPARTMENT OF AG			460,858
United States Department of Education:			
Passed Through State Department of Education:			
Educationally Deprived Children:			
Title I	84.010	06-TI-54	860,453
Title II	84.281	06-50-54	230,869
Title V	84.298	06-80-54	8,009
Title IV - Drug Free	84.186	06-70-54	11,158
Vocational Education	84.048	06-02-54	33,912
Special Education:			
Idea - Part B/ C/O	84.027	06-BI-54	270,707
Idea - Preschool	84.173	06-BI-54	22,507
Adult Education	84.002	06-44-54	2,839
Enhancing Education Through Technologies	84.318	06-46-54	81,566
Adult Education/Find Work	93.558	06-35-54	96,535
Rural Ed Achievement	84.358	06-RE-54	50,154
Impact Aid-Displaced Students	84.938C	06-1P-54	571,354
Twenty 1st Century	84.287	06-CC-54	<u>377,390</u>
TOTAL UNITED STATES DEPARTMENT OF ED	<u>UCATION</u>		2,617,453
	0.0	****	2.42.=
Federal Emergency Management Agency	83.544	N/A	<u>34,347</u>
TOTAL FEDERAL AWARDS			<u>\$3,112,658</u>

See Notes to Financial Statements

#### TENSAS PARISH SCHOOL BOARD NOTES TO THE SCHEDULE OF EXPENDITURES OF FEDERAL AWARDS JUNE 30, 2006

#### NOTE 1 - GENERAL

The accompanying Schedule of Federal Awards presents the activity of all federal award programs of the Tensas Parish School Board, St. Joseph, La. The Tensas Parish School Board (the School Board's) reporting entity is defined in Note 1 of the Notes to General - Purpose Financial Statements of the School Board's general purpose financial statements. Federal awards received directly from federal agencies, as well as federal awards passed through other government agencies, is included on the schedule.

#### **NOTE 2 - BASIS OF ACCOUNTING**

The accompanying Schedule of Expenditures of Federal Awards is presented using the modified accrual basis of accounting which is described in Note 1 of the Notes to the General - Purpose Financial Statements of the School Board's general - purpose financial statements.

#### NOTE 3 - RELATIONSHIP TO GENERAL-PURPOSE FINANCIAL STATEMENTS

Federal awards revenues are reported in the School Board's general-purpose financial statements as follows:

	FEDERAL SOURCES
General Fund	\$ 17,006
Disaster Relief - Regular	493,290
Title I	860,453
Other Governmental Fund	<u>1,741,909</u>
	<u>\$3,112,658</u>

#### NOTE 4 - RELATIONSHIP TO FEDERAL FINANCIAL REPORTS

Amounts reported in the accompanying schedule agree with the amounts reported in the related federal financial reports except for changes, if any, made to reflect amounts in accordance with generally accepted accounting principles.

#### NOTE 5 - NON-CASH PROGRAMS

The commodities received, which are noncash revenues, are valued using prices provided by the United States Department of Agriculture.

#### TENSAS PARISH SCHOOL BOARD ST. JOSEPH, LOUISIANA SCHEDULE OF FINDINGS AND QUESTIONED COSTS AS OF AND FOR THE YEAR ENDED JUNE 30, 2006

#### Section I - Summary of the Auditor's Results

#### Financial Statement Audit

- 1. Type of audit report issued was unqualified.
- 2. Report on Compliance and Internal Control Material to the financial statements.

	Compliance Compliance Material to Financial Statements	Yes X	No
	Internal Control Material Weakness	Yes	No X
	Reportable Conditions	x	
<u>A</u>	udit of Federal Awards Internal Control Over Major Programs A. Material Weakness Identified B. Reportable Condition Identified	Yes	No X X
2.	Findings (Material) Disclosed Required to be Reported in Accordance with OMB Circular No. A-133 Section .510(a)		X

- Type of report the auditor issued on compliance of major programs was unqualified.
- The major federal programs are:

CFDA #84.010 Title I Program CFDA #84.938C Impact Aid - Displaced Students CFDA #84.287 Twenty 1st Century CFDA #84.027 Idea - Part B/C/D

Child Nutrition Cluster

CFDA #10.553 School Breakfast Program

CFDA #10.555 National School Lunch Program

- The dollar threshold used to distinguish between Type A and Type B programs as defined in OMB Circular No. A-133.520 (b) was \$300,000.
- The auditee does qualify as a low-risk auditee.

### TENSAS PARISH SCHOOL BOARD ST. JOSEPH, LOUISIANA SCHEDULE OF FINDINGS AND QUESTIONED COSTS ATTACHMENT AS OF AND FOR THE YEAR ENDED JUNE 30, 2006

Section II - Financial Statement Findings:

Finding 2006-1-MFP 70% Expenditure Requirement

#### Condition:

Instructional expenditures failed to meet the 70% requirement test.

#### Recommendation:

The School Board's management closely monitor instructional and support expenditures so that the 70% requirement will be met.

#### Management's Corrective Action Plan:

The general fund expenditures will be closely monitored in order to obtain the 70% minimum requirement of instructional expenditures. The general fund maintenance and transportation expenditures will be closely monitored in an attempt to keep these expenditures at a minimum.

#### **Anticipated Completion Date:**

For the year ending June 30, 2007.

#### TENSAS PARISH SCHOOL BOARD SUMMARY SCHEDULE OF PRIOR YEAR FINDINGS FOR THE YEAR ENDED JUNE 30, 2006

Section 1 - Internal Control and Compliance Material to the Financial Statements

Findings Response
2005-1-MFP 70% Expenditure Requirement Unresolved- See Finding 2006-1
Instructional expenditures failed to meet the
70% requirements test.

#### MARCUS, ROBINSON and HASSELL

CERTIFIED PUBLIC ACCOUNTANTS
P. O. BOX 2896
TELEPHONE 322-8106
FAX 387-5015
MONROE, LOUISIANA 71207-2896

Harvey Marcus, CPA John Robinson, CPA Doyle Hassell, CPA MEMBER
AMERICAN INSTITUTE OF
CERTIFIED PUBLIC ACCOUNTANTS
SOCIETY OF LOUISIANA
CERTIFIED PUBLIC ACCOUNTANTS

#### INDEPENDENT ACCOUNTANT'S REPORT ON APPLYING AGREED UPON PROCEDURES

To the Tensas Parish School Board St. Joseph, Louisiana

We have performed the procedures included in the Louisiana Governmental Audit Guide and enumerated below, which were agreed to by the management of Tensas Parish School Board and the Legislative Auditor, State of Louisiana, solely to assist users in evaluating management's assertions about the performance and statistical data accompanying the annual financial statements of Tensas Parish School Board and to determine whether the specified schedules are free of obvious errors and omissions as provided by the Board of Elementary and Secondary Education. This agreed-upon procedures engagement was performed in accordance with standards established by the American Institute of Certified Public Accountants. The sufficiency of these procedures is solely the responsibility of the specified users of the report. Consequently, we make no representation regarding the sufficiency of the procedures described below either for the purpose for which this report has been requested or for any other purpose.

Our procedures and findings relate to the accompanying schedules of supplemental information and are as follows:

#### General Fund Instructional and Support Expenditures and Certain Local Revenue Sources (Schedule 1)

- 1. We selected a random sample of 25 transactions and reviewed supporting documentation to determine if the sampled expenditures/revenues are classified correctly and are reported in the proper amounts for each of the following amounts reported on the schedule:
- Total General Fund Instructional Expenditures,
- Total General Fund Equipment Expenditures,
- Total Local Taxation Revenue,
- Total Local Earnings on Investment in Real Property.
- Total State Revenue in Lieu of Taxes,
- Nonpublic Textbook Revenue, and
- Nonpublic Transportation Revenue.

Exceptions Noted - None

#### Education Levels of Public School Staff (Schedule 2)

2. We reconciled the total number of full-time classroom teachers per the schedule "Experience of Public Principals and Full-time Classroom Teachers" (Schedule 4) to the combined total number of full-time classroom teachers per this schedule and to school board supporting payroll records as of October 1<sup>st</sup>.

Exceptions Noted - None

3. We reconciled the combined total of principals and assistant principals per the schedule "Experience of Public Principals and Full-Time Classroom Teachers" (Schedule 4) to the combined total of principals and assistant principals per this schedule.

Exceptions Noted - None

4. We obtained a list of full-time teachers, principals, and assistant principals by classification as of October 1st and as reported on the schedule. We traced a random sample of 25 teachers to the individual's personnel file and determined if the individual's education level was properly classified on the schedule.

Exceptions Noted - None

Number and Type of Public Schools (Schedule 3)

5. We obtained a list of schools by type as reported on the schedule. We compared the list to the schools and grade levels as reported on the Title 1 Grants to Local Educational Agencies (CFDA 84.010) application and/or the National School Lunch Program (CFDA 10.555) application.

Exceptions Noted - None

Experience of Public Principals and Full-time Classroom Teachers (Schedule 4)

6. We obtained a list of full-time teachers, principals, and assistant principals by classification as of October 1 and as reported on the schedule and traced the same sample used in procedure 4 to the individual's personnel file and determined if the individual's experience was properly classified on the schedule.

Exceptions Noted - None

Public Staff Data (Schedule 5)

7. We obtained a list of all classroom teachers including their base salary, extra compensation, and ROTC or rehired retiree status as well as full-time equivalent as reported on the schedule and traced a random sample of 25 teachers to the individual's personnel file and determined if the individual's salary, extra compensation, and full-time equivalents were properly included on the schedule.

Exceptions Noted - None

8. We recalculated the average salaries and full-time equivalents reported in the schedule.

Exceptions Noted - None

#### Class Size Characteristics (Schedule 6)

9. We obtained a list of classes by school, school type, and class size as reported on the schedule and reconciled school type classifications to Schedule 3 data, as obtained in procedure 5. We then traced a random sample of 10 classes to the October 1<sup>st</sup> roll books for those classes and determined if the class was properly classified on the schedule.

**Exceptions Noted - None** 

#### Louisiana Educational Assessment Program (LEAP) for the 21st Century (Schedule 7)

10. We obtained test scores a provided by the testing authority and reconciled scores as reported by the testing authority to scores reported in the schedule by Tensas Parish School Board.

Exceptions Noted - None

#### The Graduation Exit Exam for the 21st Century (Schedule 8)

11. We obtained of test scores as provided by the testing authority and reconciled scores as reported by the testing authority to scores reported in the schedule by Tensas Parish School Board.

Exceptions Noted - None

#### The IOWA Tests (Schedule 9)

12. We obtained test scores as provided by the testing authority and reconciled scores as reported by the testing authority to scores reported in the schedule by Tensas Parish School Board.

#### Exceptions Noted - None

We were not engaged to, and did not, perform an examination, the objective of which would be the expression of an opinion on management's assertions. Accordingly, we do not express such an opinion. Had we performed additional procedures other matters might have come to our attention that would have been reported to you.

This reported is intended solely for the use of management of Tensas Parish School Board, the Louisiana Department of Education, the Louisiana Legislature, and the Legislative Auditor, State of Louisiana, and should not be used by those who have not agreed to the procedures and taken responsibility for the sufficiency of the procedures for their purposes. Under Louisiana Revised Statute 24:513, this report is distributed by the Legislative Auditor as a public document.

Marcus, Robinson and Hassell

Maran Robinson a Harsell

December 13, 2006

#### SCHEDULE 1

#### GENERAL FUND INSTRUCTIONAL AND SUPPORT EXPENDITURES AND CERTAIN LOCAL REVENUE SOURCES 2005-2006

General Fund Instructional and Equipment Expenditures General Fund Instructional Expenditures: Teacher and Student Interaction Expenditures: Classroom Teacher Salaries Other Instructional Staff Activities	\$ 2,074,472.00 \$ 214,315.00
Employee Benefits	\$ 959,186.00
Purchased Professional and Technical Services	\$ 73,099.00
Instructional Materials & Supplies	\$ 315,919.00 * 10.714.00
Instructional Equipment	\$ 10,714.00
Total Teacher and Student Interaction Activities	\$ 3,647,705.00
Other Instructional Activities	\$12,186.00
Pupil Support Activities	\$ 459,269.00
Less: Equipment for Pupil Support Activities	<u> </u>
Net Pupil Support Activities	\$ 459,269.00
Instructional Staff Services	\$ 369,115.00
Less: Equipment for Instructional Staff Services	\$ -
Net Instructional Staff Services	\$ 369,115.00
	<del></del> _
Total General Fund Instructional Expenditures	\$ 4,488,275.00
Total General Fund Equipment Expenditures	\$10,714.00
CERTAIN LOCAL REVENUE SOURCES	
LOCAL TAXATION REVENUE:	
LOCAL TAXATION REVENUE:  Constitutional Ad Valorem Taxes	\$ 164,013.00
	\$ 164,013.00 \$ 1,082,488.00
Constitutional Ad Valorem Taxes Renewable Ad Valorem Taxes Debt Service Ad Valorem Tax	· · · · · · · · · · · · · · · · · · ·
Constitutional Ad Valorem Taxes Renewable Ad Valorem Taxes Debt Service Ad Valorem Tax Up to 1% Collected by Sheriff	\$ 1,082,488.00 \$ 44,929.00
Constitutional Ad Valorem Taxes Renewable Ad Valorem Taxes Debt Service Ad Valorem Tax Up to 1% Collected by Sheriff Sales and Use Tax	\$ 1,082,488.00 \$ 44,929.00 \$ 702,760.00
Constitutional Ad Valorem Taxes Renewable Ad Valorem Taxes Debt Service Ad Valorem Tax Up to 1% Collected by Sheriff	\$ 1,082,488.00 \$ 44,929.00
Constitutional Ad Valorem Taxes Renewable Ad Valorem Taxes Debt Service Ad Valorem Tax Up to 1% Collected by Sheriff Sales and Use Tax TOTAL LOCAL TAXATION REVENUE  LOCAL EARNINGS ON INVESTMENT IN REAL PROPERTY:	\$ 1,082,488.00 \$ 44,929.00 \$ 702,760.00
Constitutional Ad Valorem Taxes Renewable Ad Valorem Taxes Debt Service Ad Valorem Tax Up to 1% Collected by Sheriff Sales and Use Tax TOTAL LOCAL TAXATION REVENUE  LOCAL EARNINGS ON INVESTMENT IN REAL PROPERTY: Earnings from 16th Section Property	\$ 1,082,488.00 \$ 44,929.00 \$ 702,760.00 \$ 1,994,190.00 \$ 12,600.00
Constitutional Ad Valorem Taxes Renewable Ad Valorem Taxes Debt Service Ad Valorem Tax Up to 1% Collected by Sheriff Sales and Use Tax TOTAL LOCAL TAXATION REVENUE  LOCAL EARNINGS ON INVESTMENT IN REAL PROPERTY: Earnings from 16th Section Property Earnings from Other Real Property	\$ 1,082,488.00 \$ 44,929.00 \$ 702,760.00 \$ 1,994,190.00 \$ 12,600.00 \$ -
Constitutional Ad Valorem Taxes Renewable Ad Valorem Taxes Debt Service Ad Valorem Tax Up to 1% Collected by Sheriff Sales and Use Tax TOTAL LOCAL TAXATION REVENUE  LOCAL EARNINGS ON INVESTMENT IN REAL PROPERTY: Earnings from 16th Section Property	\$ 1,082,488.00 \$ 44,929.00 \$ 702,760.00 \$ 1,994,190.00 \$ 12,600.00
Constitutional Ad Valorem Taxes Renewable Ad Valorem Taxes Debt Service Ad Valorem Tax Up to 1% Collected by Sheriff Sales and Use Tax TOTAL LOCAL TAXATION REVENUE  LOCAL EARNINGS ON INVESTMENT IN REAL PROPERTY: Earnings from 16th Section Property Earnings from Other Real Property TOTAL LOCAL EARNINGS FROM REAL PROPERTY	\$ 1,082,488.00 \$ 44,929.00 \$ 702,760.00 \$ 1,994,190.00 \$ 12,600.00 \$ -
Constitutional Ad Valorem Taxes Renewable Ad Valorem Taxes Debt Service Ad Valorem Tax Up to 1% Collected by Sheriff Sales and Use Tax TOTAL LOCAL TAXATION REVENUE  LOCAL EARNINGS ON INVESTMENT IN REAL PROPERTY: Earnings from 16th Section Property Earnings from Other Real Property TOTAL LOCAL EARNINGS FROM REAL PROPERTY  STATE REVENUE IN LIEU OF TAXES:	\$ 1,082,488.00 \$ 44,929.00 \$ 702,760.00 \$ 1,994,190.00 \$ 12,600.00 \$ 12,600.00
Constitutional Ad Valorem Taxes Renewable Ad Valorem Taxes Debt Service Ad Valorem Tax Up to 1% Collected by Sheriff Sales and Use Tax TOTAL LOCAL TAXATION REVENUE  LOCAL EARNINGS ON INVESTMENT IN REAL PROPERTY: Earnings from 16th Section Property Earnings from Other Real Property TOTAL LOCAL EARNINGS FROM REAL PROPERTY  STATE REVENUE IN LIEU OF TAXES: Revenue Sharing Constitutional Tax Revenue Sharing Other Tax	\$ 1,082,488.00 \$ 44,929.00 \$ 702,760.00 \$ 1,994,190.00 \$ 12,600.00 \$ -
Constitutional Ad Valorem Taxes Renewable Ad Valorem Taxes Debt Service Ad Valorem Tax Up to 1% Collected by Sheriff Sales and Use Tax TOTAL LOCAL TAXATION REVENUE  LOCAL EARNINGS ON INVESTMENT IN REAL PROPERTY: Earnings from 16th Section Property Earnings from Other Real Property TOTAL LOCAL EARNINGS FROM REAL PROPERTY  STATE REVENUE IN LIEU OF TAXES: Revenue Sharing Constitutional Tax Revenue Sharing Other Tax Revenue Sharing Excess Portion	\$ 1,082,488.00 \$ 44,929.00 \$ 702,760.00 \$ 1,994,190.00 \$ 12,600.00 \$ 12,600.00 \$ 11,685.00
Constitutional Ad Valorem Taxes Renewable Ad Valorem Taxes Debt Service Ad Valorem Tax Up to 1% Collected by Sheriff Sales and Use Tax TOTAL LOCAL TAXATION REVENUE  LOCAL EARNINGS ON INVESTMENT IN REAL PROPERTY: Earnings from 16th Section Property Earnings from Other Real Property TOTAL LOCAL EARNINGS FROM REAL PROPERTY  STATE REVENUE IN LIEU OF TAXES: Revenue Sharing Constitutional Tax Revenue Sharing Other Tax Revenue Sharing Excess Portion Other Revenue in Lieu of Taxes	\$ 1,082,488.00 \$ 44,929.00 \$ 702,760.00 \$ 1,994,190.00 \$ 12,600.00 \$ 12,600.00 \$ 11,685.00 \$ 14,399.00
Constitutional Ad Valorem Taxes Renewable Ad Valorem Taxes Debt Service Ad Valorem Tax Up to 1% Collected by Sheriff Sales and Use Tax TOTAL LOCAL TAXATION REVENUE  LOCAL EARNINGS ON INVESTMENT IN REAL PROPERTY: Earnings from 16th Section Property Earnings from Other Real Property TOTAL LOCAL EARNINGS FROM REAL PROPERTY  STATE REVENUE IN LIEU OF TAXES: Revenue Sharing Constitutional Tax Revenue Sharing Other Tax Revenue Sharing Excess Portion	\$ 1,082,488.00 \$ 44,929.00 \$ 702,760.00 \$ 1,994,190.00 \$ 12,600.00 \$ 12,600.00 \$ 14,399.00 \$ 0
Constitutional Ad Valorem Taxes Renewable Ad Valorem Taxes Debt Service Ad Valorem Tax Up to 1% Collected by Sheriff Sales and Use Tax TOTAL LOCAL TAXATION REVENUE  LOCAL EARNINGS ON INVESTMENT IN REAL PROPERTY: Earnings from 16th Section Property Earnings from Other Real Property TOTAL LOCAL EARNINGS FROM REAL PROPERTY  STATE REVENUE IN LIEU OF TAXES: Revenue Sharing Constitutional Tax Revenue Sharing Other Tax Revenue Sharing Excess Portion Other Revenue in Lieu of Taxes TOTAL STATE REVENUE IN LIEU OF TAXES	\$ 1,082,488.00 \$ 44,929.00 \$ 702,760.00 \$ 1,994,190.00 \$ 12,600.00 \$ 12,600.00 \$ 11,685.00 \$ 14,399.00 0 \$ 17,006.00 \$ 43,090.00
Constitutional Ad Valorem Taxes Renewable Ad Valorem Taxes Debt Service Ad Valorem Tax Up to 1% Collected by Sheriff Sales and Use Tax TOTAL LOCAL TAXATION REVENUE  LOCAL EARNINGS ON INVESTMENT IN REAL PROPERTY: Earnings from 16th Section Property Earnings from Other Real Property TOTAL LOCAL EARNINGS FROM REAL PROPERTY  STATE REVENUE IN LIEU OF TAXES: Revenue Sharing Constitutional Tax Revenue Sharing Other Tax Revenue Sharing Excess Portion Other Revenue in Lieu of Taxes	\$ 1,082,488.00 \$ 44,929.00 \$ 702,760.00 \$ 1,994,190.00 \$ 12,600.00 \$ 12,600.00 \$ 11,685.00 \$ 14,399.00 0 \$ 17,006.00 \$ 43,090.00
Constitutional Ad Valorem Taxes Renewable Ad Valorem Taxes Debt Service Ad Valorem Tax Up to 1% Collected by Sheriff Sales and Use Tax TOTAL LOCAL TAXATION REVENUE  LOCAL EARNINGS ON INVESTMENT IN REAL PROPERTY: Earnings from 16th Section Property Earnings from Other Real Property TOTAL LOCAL EARNINGS FROM REAL PROPERTY  STATE REVENUE IN LIEU OF TAXES: Revenue Sharing Constitutional Tax Revenue Sharing Other Tax Revenue Sharing Excess Portion Other Revenue in Lieu of Taxes TOTAL STATE REVENUE IN LIEU OF TAXES	\$ 1,082,488.00 \$ 44,929.00 \$ 702,760.00 \$ 1,994,190.00 \$ 12,600.00 \$ 12,600.00 \$ 11,685.00 \$ 14,399.00 0 \$ 17,006.00 \$ 43,090.00

# Schedule 2

# EDUCATION LEVELS OF PUBLIC SCHOOL STAFF AS OF OCTOBER 1, 2005

	Ful	I-time Class	Full-time Classroom Teachers	iers	д	Principals & Assistant Principals	ant Princip	als
	Cer	Certified	Unce	Uncertified	O	Certified	Once	Uncertified
Category	Number	Percent	Number	Percent	Number	Percent	Number	Percent
Less Than a Bachelor's Degree							5	
Bachelor's Degree	33	55.0%	8	13.3%				
Master's Degree	11	18.3%	2	3.3%				
Master's Degree + 30	9	10.0%			4	100.00%		
Specialist in Education						-		
PH.D. or Ed.D.								
TOTAL	20	83.3%		10 16.7%	4	100.00%		İ

# Schedule 3

# NUMBER AND TYPE OF PUBLIC SCHOOLS FOR YEAR ENDED JUNE 30, 2006

Туре	Number
Elementary	1
Middle/Jr. High	
Secondary	1
Combination	1
TOTAL	3

# Schedule 4

# EXPERIENCE OF PUBLIC PRINCIPALS AND FULL-TIME CLASSROOM TEACHERS AS OF OCTOBER 1, 2005

	01 Y.	2-3 Yrs	2-3 Yrs 4-10 Yrs 11-14 Yrs 15-19 Yrs 20-24 Yrs 25 + Yrs	11-14 Yrs	15-19 Yrs	20-24 Yrs	25+Yrs	TOTAL
Assistant Principals								
Principals						2	2	4
Classroom Teachers	2	6	14	11	5	2	20	09
TOTAL	2	6	14	11	5	4	22	\$

#### Schedule 5

#### PUBLIC SCHOOL STAFF DATA FOR THE YEAR ENDED JUNE 30, 2006

	ALL CLASSROOM TEACHERS	CLASSROOM TEACHERS EXCLUDING ROTC & REHIRED RETIREES
Average Classroom Teacher's		
Salary Including Extra		1
Compensation	\$34,444	\$33,719
Average Classroom Teacher's		
Salary Excluding Extra		<u> </u>
Compensation	\$34,168	\$33,380
Number of Teacher Full-time	<u> </u>	
Equivalents (FTEs) used in		i
Computation of Average Salaries	60	49

# SCHEDULE 6

# CLASS SIZE CHARACTERISTICS

# AS OF OCTOBER 1, 2005

			Slass Siz	Class Size Range	a	
	1	1-20	21.	21-26		27+
SCHOOL TYPE	Percent	Number	Percent	Number	Percent	Number
Elementary	58.0%	89	42.00%	42		
Elementary Activity Classes	62.0%	8	38.00%	5		
Middle/Jr. High						
Middle/Jr. High Acitivity Classes						
High	84.0%	<b>7</b> 6	13.00%	15	3.0%	
High Activity Classes	87.0%	20	800.6	2	4.0%	
Combination	76.0%	96	20.00%	25	4.0%	9
Combination Activity Classes	83.0%	19	13.00%	3	%0° <b>&gt;</b>	
TOTAL		295		92		11

398

# SCHEDULE 7

# LOUISIANA EDUCATIONAL ASSESSMENT PROGRAM (LEAP) FOR THE 21ST CENTURY

FOR THE FISCAL YEAR 2005 - 2006

		Ē	English Language Arts	guage An	χ				Mathematics	matics		
District Achievement Level												
Results	20	2006	200	2005	Š	2004	2006	92	Š	2005	20	2004
Students	Number	Percent	Number	Percent	Number	Percent	Number	Percent	Number	Percent	Number	Percent
Grade 4												
Advanced	_	1%	-	2%	0	%0	-	2%	_	2%	0	%0
Mastery	Л	%8	m	2%	4	%2	2	3%	4	2%	2	3%
Basic	28	43%	24	45%			34	52%	14		22	37%
Approaching Basic	15	23%	15	26%	18	30%	17	26%	21	37%	15	25%
Unsatisfactory	16	25%	4	25%	16	27%	Ξ	17%	17	29%	21	35%
Total	65	100%	57	100%	9	101%	65	100%	57	100%	9	100%

						: 1						
			Science	ince					Social Studies	Studies		
District Achievement Level Results	20	2006	50K	2005	2004	8	2006	æ	Ŕ	2005	Ř	2004
Students	Number	Percent	Number	Percent	Number	Percent	Number	Percent	Number	Percent	Number	Percent
Grade 8												
Advanced	0	%0	0	%0	0	%0	0	%0	0	%0	0	%0
Profiecient	0	%0	_	2%	4	2%	0	%0	2	5%	m	4%
Basic	10	20%	-	56%	19	26%		20%	20	48%		
Approaching Basic	31	61%	17	41%	19	26%		47%	O	21%	32	%44
Unsatisfactory	0	19%	13	31%	31	43%	11	33%		26%		32%
Total	51	100%	42	100%	73	100%	51	100%	42	100%	73	100%

# SCHEDULE 8

# THE GRADUATE EXIT EXAM FOR THE 21ST CENTURY

# FOR THE FISCAL YEAR 2005 - 2006

		E	iglish Lan	English Language Arts	[S				Mathe	Mathematics		
District Achievement Level	Ċ	Ş	ò	g	,	,	Joc	Ş	č	30	6	3
Results Students	Number	zuua ir Percent	Number	r Percent	Number P	Percent	Number P	Percent	Number	r Percent	Number	r Percent
Grade 10												
Advanced	0	%	0	%0	_	2%	_	2%	2	2%	2	3%
Mastery	0	%0	9	15%	7	4%	-	2%	_	2%	Υ-	5%
Basic	18	32%			23	45%	4	26%	4	33%	15	
Approaching Basic	20	36%	13	32%	4	26%	9	35%	7	16%		21%
Unsatisfactory	18	32%			4	26%	9	35%	19	44%	16	
Total	99	100%	41	100%	54	100%	22	100%	43	100%	46	100%

			Science	nce					Social Studies	Studies		
District Achievement Level Results	30	2006	2005	82	, Ā	2004	5006	8	20 20	2005	204	2004
Students	Number	Percent	Number	Percent	Number	Percent	Number	Percent	Number	Percent	Number	Percent
Grade 11				•								
Advanced	0	%0	_	2%	0	%0	0	%0	0	%0	0	%0
Mastery	0	%0	-	2%	-	%	~~	2%	2	2%	0	%0
Basic	7	26%	7	26%	16	33%	15	35%	20	48%	19	39%
Approaching Basic	11	25%	17	41%	16	33%	31	35%	15	36%	16	32%
Unsatisfactory	21	49%	12	78%	16	33%	12	78%	Ω.	11%	4	29%
Total	43	100%	42	100%	49	100%	43	100%	42	100%	49	100%

# Schedule 9

THE IOWA TEST FOR THE FISCAL YEAR 2005 - 2006

		Composite	
in the second se	2006	2005	2004
Test of Basic Skills (ITBS)			
Grade 3	46	20	44
Grade 5	35	40	46
Grade 6	32	37	35
Grade 7	38	40	39

nal Development (ITED)	35 33 40
Fest of Educational	Frade 9