WEST CARROLL COUNCIL ON AGING, INC.
OAK GROVE, LOUISIANA

FINANCIAL STATEMENTS

AND ADDITIONAL INFORMATION

FOR THE YEAR ENDED

JUNE 30, 2017

WEST CARROLL COUNCIL ON AGING, INC. FINANCIAL STATEMENTS JUNE 30, 2017

CONTENTS

INDEPENDENT ACCOUNTANTS' REVIEW REPORT	PAGE 1-3
MANAGEMENT'S DISCUSSION AND ANALYSIS	4-16
BASIC FINANCIAL STATEMENTS:	
GOVERNMENT-WIDE FINANCIAL STATEMENTS: Statement of Net Position	17 18-20
FUND FINANCIAL STATEMENTS: Fund Balance Sheet - Governmental Funds	21 22-23 24
NOTES TO THE FINANCIAL STATEMENTS	
SUPPLEMENTARY FINANCIAL INFORMATION REQUIRED BY THE GOVERNMENTAL ACCOUNTING STANDARDS BOARD (GASB) STATEMENT 34: Schedule 1 - Budgetary Comparison Schedule - General Fund Schedule 2 - Budgetary Comparison Schedule - Title III B Fund - Support Services	59 60 61 62 63-65
OFFICE OF ELDERLY AFFAIRS (GOEA) AND LEGISLATIVE AUDITOR: Schedule 5 - Combining Schedule of Revenues, Expenditures, and Changes in Fund Balance - Nonmajor Governmental Funds Schedule 6 - Comparative Schedule of Capital Fixed Assets and Changes in Capital Assets Schedule 7 - Statement of Compensation, Benefits, and Other Payments to Agency Head or Chief Executive Officer	66-67 68 69
INDEPENDENT ACCOUNTANTS' REPORT ON APPLYING AGREED-UPON PROCEDURES	70-74
LOUISIANA ATTESTATION QUESTIONNAIRE	75-76

JOHNSON, PERRY, ROUSSEL & CUTHBERT, L.L.P.

ROWLAND II. PERRY, CPA, APC CHARLES L. JOHNSON, JR., CPA VIOLET M. ROUSSEL, CPA, APC JAY CUTHBERT, CPA, APAC PAM BATTAGLIA, CPA DAWN WHITSTINE, CPA



America Counts on CPAs®

Certified Public Accountants
3007 Armand Street
Monroe, Louisiana 71201
Telephone (318) 322-5156 or (318) 323-1411
Facsimile (318) 323-6331

Accounting & Auditing

- HUD Audits

- Non-Profit Organizations
- Governmental Organizations

Business & Financial Planning

• Tax Preparation & Planning

- Individual & Partnership

- Corporate & Fiduciary

· Bookkeeping & Payroll Services

INDEPENDENT ACCOUNTANTS' REVIEW REPORT

To the Board of Directors of West Carroll Council on Aging, Inc. Oak Grove, Louisiana

We have reviewed the accompanying financial statements of the governmental activities, each major fund, and the aggregate remaining fund information of West Carroll Council on Aging, Inc., Oak Grove, Louisiana, (the Council) as of and for the year ended June 30, 2017, and the related notes to the financial statements, which collectively comprise the Council's basic financial statements as listed in the table of contents. A review includes primarily applying analytical procedures to management's financial data and making inquiries of the Council's management. A review is substantially less in scope than an audit, the objective of which is the expression of an opinion regarding the financial statements as a whole. Accordingly, we do not express such an opinion.

Management's Responsibility for the Financial Statements

Management is responsible for the preparation and fair presentation of these financial statements in accordance with accounting principles generally accepted in the United States of America; this includes the design, implementation, and maintenance of internal control relevant to the preparation and fair presentation of financial statements that are free from material misstatement whether due to fraud or error.

Accountants' Responsibility

Our responsibility is to conduct the review engagement in accordance with Statements on Standards for Accounting and Review Services promulgated by the Accounting and Review Services Committee of the American Institute of Certified Public Accountants. Those standards require us to perform procedures to obtain limited assurance as a basis for reporting whether we are aware of any material modifications that should be made to the financial statements for them to be in

accordance with accounting principles generally accepted in the United States of America. We believe that the results of our procedures provide a reasonable basis for our conclusion.

Accountants' Conclusion

Based on our review, we are not aware of any material modifications that should be made to the accompanying financial statements in order for them to be in accordance with accounting principles generally accepted in the United States of America.

Required Supplementary Information

Accounting principles generally accepted in the United States of America require that the management's discussion and budgetary comparison information on pages 4 through 16 and 59 through 65 be supplement the basic financial statements. information, although not a part of the basic financial statements, is required by the Governmental Accounting Standards Board, who considers it to be an essential part of financial reporting for placing the basic financial statements in an appropriate operational, economic, or historical context. The information is the representation management. We have not audited or reviewed such supplementary information, and, accordingly, we do not express opinion, a conclusion, nor provide any form of assurance on it.

Other Information

Our review was conducted for the purpose of expressing limited assurance on the financial statements that collectively comprise the Council's basic financial statements. The Combining Schedule of Revenues, Expenditures, and Changes in Fund Balance - Nonmajor Governmental Funds, the Comparative Schedule of Capital Fixed Assets and Changes in Capital Assets, and the Statement of Compensation, Benefits, and Other Payments to Agency Head or Chief Executive Officer are presented for purposes of additional analysis and are not a required part of the basic financial statements.

The Combining Schedule of Revenues, Expenditures, and Changes in Fund Balance - Nonmajor Governmental Funds, the Comparative Schedule of Capital Fixed Assets and Changes in Capital Assets, and the Statement of Compensation, Benefits, and Other Payments to Agency Head or Chief Executive Officer are the responsibility of management and were derived from and relate directly to the underlying accounting and other records used to prepare the basic financial statements. Such

information has been subjected to the inquiry and analytical procedures applied in the review of the basic financial statements, and we did not become aware of any material modifications that should be made to such information.

Johnson Perry Roussel & Countert, RAP

JOHNSON, PERRY, ROUSSEL & CUTHBERT, L.L.P. CERTIFIED PUBLIC ACCOUNTANTS
Monroe, Louisiana
October 16, 2017

West Carroll Council on Aging P.O. Box 1058 207 East Jefferson Oak Grove, Louisiana 71263 (318)428-4217

MANAGEMENT'S DISCUSSION AND ANALYSIS West Carroll Council on Aging, Inc.

The following discussion and analysis of the West Carroll Council on Aging, Inc.'s (the Council) financial performance provides an overview of the Council's financial performance and activities for the year ended June 30, 2017. This document focuses on the current year's activities, resulting changes, and currently known facts. This document should be read in conjunction with basic financial statements, which follow this section.

FINANCIAL HIGHLIGHTS

- The Council showed a decrease in overall net position of \$6,425, or about 9 % this year.
- Net capital assets of the Council decreased by \$14,711, or about 14%.
- The Council's fund revenues decreased by \$6,700, or about 2.4%.
- Fund expenditures decreased by \$15,727, or about 5.5%.
- The unassigned fund balance for the Council's General Fund was \$3,913 at year-end, which is a \$1,429, or 57.5% increase from the prior year.
- No deficit fund balances existed at year-end.
- The Council's major liabilities consisted of current liabilities of \$8,919. This includes payables to vendors of \$3,056, Accrued Payroll Taxes of \$1,020, and carryover of NSIP payments of \$4,843.
- The Council did not have any long-term liabilities.
- Administrative expenses decreased this year by \$15,520, which is a 10.7% decrease from last year.

HOW TO USE THIS ANNUAL REPORT

The Council's annual financial report consists of five main parts:

- (1) Management's discussion and analysis (this section)
- (2) The basic financial statements (government-wide and fund)
- (3) Supplementary information required by GASB 34
- (4) Supplementary information required by GOEA, and
- (5) Independent Accountant's review and attestation reports.

Government-wide financial statements are comprised of the Statement of Net Position and the Statement of Activities. These financial statements provide information about the activities of the Council as a whole and present a long-term view of the Council's finances. In contrast, fund financial statements, for governmental activities, tell how services were financed in the short-term as well as what remains for future spending. Fund financial statements also report the

Council's operations in more detail than the government-wide financial statements by providing information about the Council's most significant funds.

The accountants have stated in their independent accountants' review report, located immediately before this Management's Discussion and Analysis (MD&A), that they are not aware of any material modifications that should be made to the accompanying basic financial statements in order for them to be in conformity with the accounting principles generally accepted in the United States of America. The accountants have also stated in their review report that the supplementary schedules required by the Governmental Accounting Standards Board (GASB) and the Governor's Office of Elderly Affairs (GOEA), which follow later in this reporting package, have not been subjected to the inquiry and analytical procedures they applied in the review of the basic financial statements, but were compiled from information that was the representation of management, without audit or review. Accordingly, they do not express an opinion or any other form of assurance on the supplementary information.

In addition, the independent accountants have performed certain agreed-upon procedures enumerated by the Louisiana Legislative Auditor and the results of those procedures have been set forth in the accountants' report later in this reporting package. A special questionnaire has been completed by the Council's management and given to the accountants for their use in performing the agreed-upon procedures. A copy of that questionnaire follows the accountants' report.

A user of this document should read both of the accountants' reports carefully to ascertain the level of assurance being provided for the information contained within this reporting package.

BASIC FINANCIAL STATEMENTS

The basic financial statements consist of the government-wide financial statements, fund financial statements, and the notes to the financial statements.

Government-Wide Financial Statements

Management's analysis of the Council as a whole begins on page 1. An important point to consider is whether or not the Council's finances, as a whole, are better or worse off as a result of this year's activities. The Statement of Net Position and the Statement of Activities (referred to collectively as the government-wide financial statements) reports information about the Council as a whole and about its activities in a way that helps when considering this point. These statements include all assets and liabilities using the accrual basis of accounting, which is similar

to the accounting method used by most private-sector companies. All current year revenues and expenses are taken into account regardless of when cash is received or paid.

The government-wide financial statements report the Council's net position and changes in them. The Council has restricted net position of \$298, which must be used for specific purposes, whereas (\$26,151) of its net position is unrestricted, meaning that it can be used for any program at management's discretion. The Statement of Net Position is designed to present the financial position of the council as of year-end. Over time, increases or decreases in the Council's net position are one indicator of whether its financial position is improving or deteriorating. However, to assess the overall financial position of the Council, the reader must consider other non-financial factors, such as the condition of the Council's capital assets and facilities, the addition or termination of grants and other revenue sources, and the expansion or contraction of programs and services.

The Statement of Activities provides information that shows how the Council's net position changed as a result of this year's activities. All changes in net position are reported as soon as the underlying event giving rise to the change occurs regardless of the timing of the related cash flows. Thus, revenues and expenses are reported in this statement for some items that will affect cash flows in future periods. All of the Council's significant activities are reported in the Statement of Activities, including an Administration function and a Health, Welfare, and Social Services function. The Health, Welfare, and Social Services function is comprised of various programs that include supportive social services, nutritional services, disease prevention and health promotion, and family caregiver support. Subprogram activities are also presented, in some cases, to help the reader analyze the Council's operations in more detail. All activities of the Council are considered to be governmental activities. A governmental activity is usually one where the Council uses money it receives from governmental grants and contracts, along with donations from the general public, to provide services at no charge to the general public, or a segment of the general public, such as the elderly. In other words, the people benefiting from the service are not required to pay for what they receive. If the Council charged fees with the intention of making a profit or recovering the full cost of providing the service, that activity would be classified as a business-type activity. The Council does sell meals to the public who are ineligible because of age.

Fund Financial Statements

The fund financial statements provide detailed information about the most significant funds, not the Council as a whole entity. In the fund financial statements, the reader will see a General Fund and three Special Revenue Funds that have been determined to be "Major Funds", and a column for the total of all remaining Special Revenue Funds, which are considered to be "non-major Funds." The General Fund is used to account for all financial resources except those that are required to be accounted for in another fund.

The Special Revenue Funds account for the proceeds of specific revenue sources that are restricted or committed to expend specified purposes other than debt service or capital projects. By using separate funds to track revenues and expenditures, management can control funds for particular purposes or show that the fund is meeting legal responsibilities for using certain grants and other revenues.

The General Fund and Special Revenue Funds are considered governmental funds. Governmental funds focus on how money flows into and out of funds and the balances left at year-end that are available for spending. These funds are reported using an accounting method called the *modified* accrual accounting, which measures cash and all other financial assets that can be readily converted to cash. The governmental fund statements provide a detailed short-term view of the Council's general government operations and the basic services it provides. Governmental fund information helps the reader to determine whether there are more or fewer financial resources that can be spent in the near future for Council programs. The difference between net position of governmental activities and fund balances of the governmental funds is reconciled at the bottom of the Balance Sheet for governmental funds. In addition, the difference between the change in fund balances for the governmental funds and the change in net position for the governmental activities has been reconciled on a separate page that follows the Statement of Revenues, Expenditures, and Changes in Fund Balances for the Governmental Funds. These two reconciliations will facilitate the comparison between governmental activities and funds.

Notes to the Financial Statements

The notes provide additional information that is essential to a full understanding of the data provided in the government-wide and fund financial statements. The notes to the financial statements follow the fund financial statements and should be read before making assumptions or drawing conclusions about the Council's financial condition.

SUPPLEMENTARY FINANCIAL INFORMATION REQUIRED BY GASB STATEMENT 34

The Governmental Accounting Standards Board (GASB) Statement 34 requires budgetary comparison schedules for the General Fund and each major Special Revenue Fund that has an adopted annual budget. The schedules compare the original and final budgets to actual budget results for the Council's fiscal year. Positive and negative variances between the final budget and actual amounts are also presented.

Major funds are those funds whose revenues, expenditures, assets, or liabilities are at least 10% of corresponding totals for all governmental funds. In addition, a major fund could be a fund that does not meet these criteria but which is believed to be important to present to the Council's financial statement users. Management did not subjectively elevate any non-major fund to major fund status for purposes of financial statement presentation this year.

Management's Discussion and Analysis (MD&A) is also required supplementary information (RSI) by GASB Statement 34. However, GASB Statement 34 requires the MD&A be presented as the first item in this reporting package and not with the other RSI, which is included later in this reporting package.

OTHER SUPPLEMENTARY FINANCIAL INFORMATION REQUIRED BY GOEA

The Governor's Office of Elderly Affairs (GOEA) has required the Council to present as schedules the information. This information will be used by GOEA to verify the accuracy of the information submitted by the Council during the year to help GOEA monitor certain compliance requirements set forth in the grants that it has with the Council.

AN ANALYSIS OF THE COUNCIL AS A WHOLE USING GOVERNMENT-WIDE FINANCIAL STATEMENTS

The following table reflects condensed information on the Council's assets, liabilities, and net position for fiscal years 2017 and 2016:

			increase
	2017	2016	(decrease)
Current and Other Assets:			
Current Assets	12,832	4,022	8,810
Capital Assets, net of depreciation	89,836	104,547	(14,711)
Total Assets	102,668	108,569	(5,901)
Current Liabilities	8,919	1,538	7,381
Total Liabilities	38,685	38,161	524
Net Position:			
Invested in Capital Assets	89,836	104,547	(14,711)
Restricted	298	298	-
Unrestricted	(26,151)	(34,437)	8,286
Total Net Position	63,983	70,408	(6,425)
otal Liabilities and Net Position	102,668	108,569	(5,901)

As of June 30, 2017 and 2016, the Council "as a whole" had assets greater than its liabilities of \$63,983 and \$70,408, respectively. About (25.5) % and (31.7) % of the Council's total net assets are unrestricted as of June 30, 2017 and 2016, respectively. Unrestricted net assets are important because they represent resources that management has available to adapt to changes in the economy, emergencies, unexpected needs, and reduction in or termination of grant revenues by government agencies.

The Council's restricted net position represents about .5% and .4% of the Council's total net position as of June 30, 2017 and 2016, respectively. Net position is reported as restricted when the constraints placed upon the assets' use are either (a) externally imposed by a grantor, contributor, or laws or regulations of other governments, or (b) imposed by law through constitutional provisions or enabling legislation.

The net position that has been invested in capital assets are presented net of any related outstanding debt incurred to acquire them. For 2017 and 2016, there is no debt that has to be subtracted from the capital asset amount. The Council's policy is to acquire capital assets by paying cash and avoiding debt. This policy helps assure management will stay within its financial means so that future revenues will be spent for client services instead of debt service.

The following table illustrates the revenues and expenses that produced the change in net position for fiscal years 2017 and 2016.

2017	% of total	2016	% of total
228,290	83.99%	231,166	83.00%
3,102	1.14%	3,107	1.12%
39,915	14.69%	39,999	14.36%
500	0.18%	4,237	1.52%
271,807	100.00%	278,509	100.00%
14,555	5.23%	14,835	4.87%
19,713	7.09%	20,021	6.58%
63,997	23.00%	68,668	22,56%
35,868	12.89%	37,246	12.24%
14,767	5.31%	18,755	6.16%
129,332	46.48%	144,852	47.59%
278,232	100.00%	304,377	100.00%
(6,425)		(25,868)	
70,408		96,276	
63,983		70,408	
	228,290 3,102 39,915 500 271,807 14,555 19,713 63,997 35,868 14,767 129,332 278,232 (6,425) 70,408	228,290 83.99% 3,102 1.14% 39,915 14.69% 500 0.18% 271,807 100.00% 14,555 5.23% 19,713 7.09% 63,997 23.00% 35,868 12.89% 14,767 5.31% 129,332 46.48% 278,232 100.00% (6,425) 70,408	228,290 83.99% 231,166 3,102 1.14% 3,107 39,915 14.69% 39,999 500 0.18% 4,237 271,807 100.00% 278,509 14,555 5.23% 14,835 19,713 7.09% 20,021 63,997 23.00% 68,668 35,868 12.89% 37,246 14,767 5.31% 18,755 129,332 46.48% 144,852 278,232 100.00% 304,377 (6,425) 70,408 96,276

For fiscal year 2017, the Council's total revenues decreased \$6,702, or 2.4% from fiscal year 2016, whereas total expenses for 2017 decreased by \$26,145 or 8.6% from 2016.

AN ANALYSIS OF GOVERNMENTAL ACTIVITIES

When reviewing the government-wide Statement of Activities, there are relationships that are important to the understanding of the Council's operations. As you can see, the Council's largest activities are transportation and nutrition services. The Council's main focus is to meet the needs of the elderly citizens of West Carroll Parish and to provide transportation for parish residents. There is a high demand for these services; therefore, resources are channeled to meet the demand.

Another indication of how money is used efficiently or inefficiently can be analyzed by comparing the amount of administration costs from year to year as well as calculating the percentage administration expenses bears in relation to total expenses. For 2017, total administration expenses were \$129,332, or 46.5% of total expenses, whereas these same expenses were \$144,852, or 47.6% of total expenses in 2016.

Note that most of the governmental activities have more expenses than revenues. This is expected and budgets are prepared accordingly. Traditionally, general revenues are used to cover the excess of expenses over revenues in these activities.

AN ANALYSIS OF THE COUNCIL'S FUNDS USING GOVERNMENTAL FUND FINANCIAL STATEMENTS

Fund Balances

The Council showed a combined governmental fund balance of \$3,913 (as shown on the Fund Financial Statement's Balance Sheet) at the end of this year, which is an increase of \$1,429 from the prior year. The General Fund increased by \$5,095 this year, and the combined fund balances of the Special Revenue Funds showed no change.

The Council has implemented the provisions of Governmental Accounting Standards Board Statement 54, Fund Balance Reporting and Governmental Fund Type Definitions.

Revenues

The combined fund revenues decreased \$6,700 this year versus last year, as shown in the table below.

			<u>Increase/</u>	(Decrease)
	<u> 2017</u>	2016	<u>Amount</u>	<u>Percent</u>
Intergovernmental	228,321	232,165	(3,844)	(1.7%)
Public Support	1,858	5,284	(3,426)	(64.8%)
Miscellaneous Income	41,628	41,058	570_	(1.4%)
Total Revenues	<u>\$271,807</u>	\$ <u>278,507</u>	<u>(\$ 6,700)</u>	(2.4%)

Most of the Council's activities were funded by federal, state, and local grants. These grants, which comprise the Council's intergovernmental revenues, amounted to approximately 84 % and 83.4% of the Council's total revenues in 2017 and 2016, respectively. Most of these grants are restricted, which means the money can only be used in certain programs.

The Council also receives public support in the form of restricted and unrestricted donations from its clients and the general public. Public support allows the Council to maintain and expand services. Public support revenues represented .68% and 1.9% of the Council's total revenues for fiscal years 2017 and 2016, respectively. Public support comes from donations from the general public and client contributions.

Expenditures

Total expenditures decreased by \$15,727 this year, as shown in the table below.

			Increase/	(Decrease)
	2017	2016	Amount	Percent
Personnel	133,149	134,784	(1,635)	-1.21%
Fringe	11,370	11,135	235	2.11%
Travel	1,733	2,915	(1,182)	-40.50%
Operating Services	48,924	57,571	(8,647)	-15.02%
Operating Supplies	63,788	68,899	(5,111)	- 7.42%
Other Costs	10,886	10,720	1.66	1.55%
Capital Outlay				
Reimbursements to OEA	528	81	447	551.85%
	270,378	286,105	(15,727)	-5.50%

Most of these differences are due to normal fluctuations in the economy and are not considered by management to be material.

AN ANALYSIS OF THE GENERAL FUND BUDGET

During the fiscal year the Council did amend its budget. Should an amendment be necessary, the primary reasons for taking this action would be to account for unanticipated, significant changes in both revenues and expenditures and to prevent compliance violations under the Council's grants from GOEA.

AN ANALYSIS OF CAPITAL ASSET AND DEBT ADMINISTRATION

At the end of the year, the Council had \$89,836 in capital assets net of accumulated depreciation. This amount is a net decrease from last year of \$14,711 which is made up of the current year depreciation expense of \$(14,711).

Capital Assets, Net of Depreciation

			Increase
	<u>June 31, 2017</u>	June 30, 2016	(Decrease)
Vehicles	\$ 0	\$3,267	(\$3,267)
Building and Land	78,039	85,795	(7,756)
Equipment	11,797	<u>15,485</u>	<u>(3,688)</u>
	\$ 89,836	<u>\$ 104,547</u>	(\$14,711)

The Council had three vans titled in its name at the end of the fiscal year, which are included in capital assets. The Council did not have any long-term debt related to its capital assets and does not like to incur any debt as a matter of financial stewardship.

More detailed information can be found about the Council's capital assets in Note 6 to the financial statements.

ECONOMIC FACTORS AND NEXT YEAR'S BUDGETS

The Council receives most of its funding from federal and state agencies. Because of this, the source of income for the Council is rather steady. All the Council's grants and contracts from the usual federal and state agencies have been approved for FY 2017. There have been no significant changes to the funding levels or terms of the grants and contracts.

For FY 2018, the Council has budgeted revenues and expenditures of \$270,412. The FY 2018 budget has been approved by the Governor's Office of Elderly Affairs.

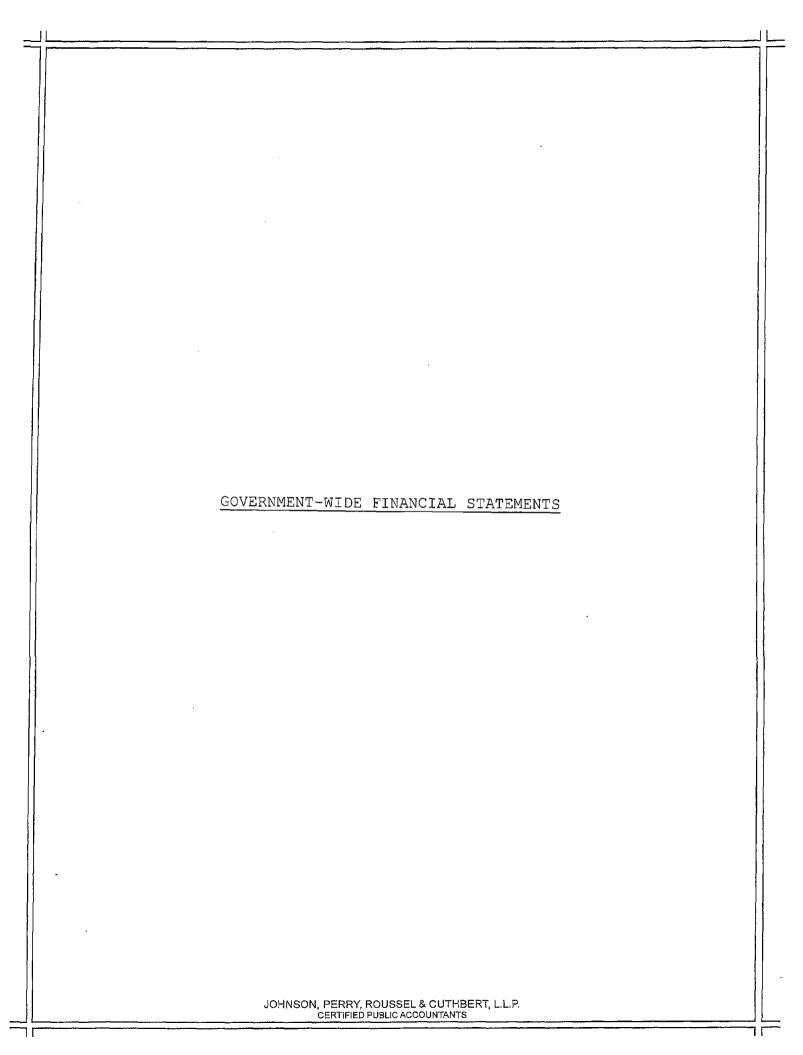
CONTACTING THE COUNCIL'S MANAGEMENT

Our financial report is designed to provide government agencies and the general public an overview of the Council's finances and to demonstrate accountability for the money that it receives. If you have any questions about this report or wish to ask for more information, you should contact Brenda Hagan, Executive Director at P.O. Box 1058; 207 East Jefferson, Oak Grove, Louisiana 71263 or by phone at (318)428-4217.

Brenda Hagan, Executive Director

Drinda Hagan

West Carroll Council on Aging



WEST CARROLL COUNCIL ON AGING, INC. OAK GROVE, LOUISIANA GOVERNMENT-WIDE STATEMENT OF NET POSITION JUNE 30, 2017

ASSETS	Governmental <u>Activities</u>
Cash Accounts Receivable Prepaid Expenses Capital Assets, Net of Accumulated Depreciation	12,646 70 116 89,836
TOTAL ASSETS	<u>102,668</u>
LIABILITIES AND NET POSITION	
CURRENT LIABILITIES Accounts Payable Accrued Payroll Taxes Advances from Funding Agency	3,056 1,020 4,843
TOTAL CURRENT LIABILITIES	8,919
DEBT LIABILITIES Accrued Compensated Absences - Current	29,766
TOTAL DEBT LIABILITIES	29,766
TOTAL LIABILITIES	38,685
NET POSITION Net Investment in Capital Assets Restricted for Utility Assistance and EFSP Funds Unrestricted (Deficit)	89,836 298 (<u>26,151</u>)
TOTAL NET POSITION	63,983
TOTAL LIABILITIES AND NET POSITION	102,668

WEST CARROLL COUNCIL ON AGING, INC. OAK GROVE, LOUISIANA GOVERNMENT-WIDE STATEMENT OF ACTIVITIES FOR THE YEAR ENDED JUNE 30, 2017

Functions/Programs Governmental Activities Health, Welfare & Social	Direct Expenses	Indirect Expenses
Services: IIIB Supportive Services:		
Recreation	1,670	1,859
Homemaker	7,561	8,415
Information & Assistance	4,312	4,799
Legal Assistance	770	_
Outreach	4,452	4,955
Wellness	948	1,054
Transportation	14,555	16,199
Nutrition Services:	62.00	40.404
C-1 Congregate Meals C-2 Home Delivered Meals	63,997	42,494
C-2 nome Delivered Meals	35,868	23,816
Utility Assistance	-	_
National Family Caregiver Support:		
Respite	4,767	_
Other	5,263	2,103
Disease Prevention & Health	1,920	1,251
Senior Center	2,817	_
Administration	129,332	(<u>106,945</u>)
<u>Totals</u>	<u>278,232</u>	<u>-0-</u>


WEST CARROLL COUNCIL ON AGING, INC. OAK GROVE, LOUISIANA GOVERNMENT-WIDE STATEMENT OF ACTIVITIES (CONTINUED) FOR THE YEAR ENDED JUNE 30, 2017

	Program Revenues					
	Charges	Operating	 Capital			
	For Service	Grants &	Grants &			
Functions/Programs		Contributions	Contributions			
Governmental Activities						
Health, Welfare & Social						
Services:						
IIIB Supportive Services:						
Recreation	-	1,301	_			
Homemaker	-	5,889	_			
Information & Assistance	_	3,359	_			
Legal Assistance		284	-			
Outreach		3,468	_			
Wellness	-	738	_			
Transportation	-	11,337	-			
Nutrition Services:						
C-1 Congregate Meals	3,102	91,255	-			
C-2 Home Delivered Meals	, –	50,918	-			
Utility Assistance	-	-	_ ·			
National Family Caregiver Support:						
Respite		_	_			
Other	-	11,917	_			
Disease Prevention & Health	_	2,888	-			
Senior Center	_	32,813	_			
Administration	_	12,123	_			
<u>Totals</u>	<u>3,102</u>	228,290	<u>-0-</u>			

WEST CARROLL COUNCIL ON AGING, INC. OAK GROVE, LOUISIANA GOVERNMENT-WIDE STATEMENT OF ACTIVITIES (CONTINUED) FOR THE YEAR ENDED JUNE 30, 2017

Net (Expenses) Revenue and

	Increase (Decrease) <u>In Net Assets</u> Total
Functions/Programs	Governmental Activities
Governmental Activities	ACCIVICIES
Health, Welfare & Social	
Services:	
IIIB Supportive Services:	
Recreation	(2,228)
Homemaker	(10,087)
Information & Assistance	(5,752)
Legal Assistance	(486)
Outreach	(5,939)
Wellness	(1,264)
Transportation	(19,417)
Nutrition Services:	
C-1 Congregate Meals	(12,134)
C-2 Home Delivered Meals	(8,766)
Utility Assistance	-0-
National Family Caregiver Support:	•
Respite	(4,767)
Other	4,551
Disease Prevention & Health	(283)
Senior Center	29,996
Administration	(10,264)
<u>Totals</u>	(46,840)
General Revenues:	
Grants/Contributions Not Restricted	. 39,915
Miscellaneous	500
Total General Revenues & Special Items	40,415
(Decrease) in Net Position	(6,425)
Net Position - Beginning of Year	70,408
Net Position - End of Year	63,983



WEST CARROLL COUNCIL ON AGING, INC. OAK GROVE, LOUISIANA FUND BALANCE SHEET - GOVERNMENTAL FUNDS JUNE 30, 2017

	General Fund	Title III B Support Services	Title III C-1 Congre- gate <u>Meals</u>	Title III C-2 Home Deli- vered Meals	Non- Major <u>Funds</u>	Govern- mental Funds Total
<u>Assets</u> Cash	8,633		3,715		298	12,646
Accounts Receivable	70	_	3,713	_	290	70
Prepaid Expenses	<u> 116</u>					116
Total Assets	8,819	<u>-0-</u>	<u>3,715</u>	<u>-0-</u>	<u>298</u>	12,832
Liabilities and Fund Balance						
Blabilities and rund balance						
Liabilities Pauski	2 056					2.050
Accounts Payable Accrued Payroll Taxes	3,056 1,020	_	_	-		3,056 1,020
Advances from Funding Agency	1,128	_	3,715	_	_	4,843
riavarious right randring rightly	<u> </u>		37723			_1,015
<u>Total Liabilities</u>	5,204	<u>-0-</u>	3,715	<u>0-</u>	<u>0-</u>	8,919
Fund Balance						
Nonspendable: Prepaid	4 7 6					
Expenditures Restricted For: Utility	116	_	-	_	_	116
Assistance & EFSP Funds	_	_	_		298	298
Assigned	_	-	_		-	-0-
Unassigned	3,499					3,499
Total Fund Balance						
(Deficit)	3,615	-0-	<u>-0-</u>	<u>-0-</u>	<u>298</u>	3,913
Total Liabilities and					•	
Fund Balances	<u>8,819</u>	<u>-0-</u>	<u>-0-</u>	. <u>=0-</u>	<u>298</u>	
Amounts reported for governmental different because:	. activití	es in the :	statement	of net posi	ition are	
Capital assets used in governmen therefore, are not reported in the		ities are	not financ	cial resour	ces and,	89,836

(29,766)

<u>63,983</u>

Debt liabilities, including compensated absences payable, are not due and payable

in the current period and therefore are not reported in the funds.

Net Position of Government-Wide Activities

WEST CARROLL COUNCIL ON AGING, INC.

OAK GROVE, LOUISIANA

STATEMENT OF REVENUES, EXPENDITURES AND CHANGES IN FUND BALANCES
- GOVERNMENTAL FUNDS

FOR THE YEAR ENDED JUNE 30, 2017

Perennas	General <u>Fund</u>	Title III B Support Services	Title III C-1 Congre- gate <u>Meals</u>	Title III C-2 Home Deli- vered Meals
Revenues Intergovernmental				
Governor's Office of Elderly Affairs	72,602	25,956	61,879	40,956
Public Support Louisiana Association of Councils On Aging United Way Client Contributions	- 	- - -	- - 1,858	- - -
M/ 1.1				
Miscellaneous Program Income Contract Meal Contributions Fund-Raiser Rent Income	3,102 626 - -	420 - - - -	27,518 - - - -	9,962 - - - -
Total Revenues	76,330	26,376	91,255	50,918
Expenditures Salaries Fringe Travel Operating Services Operating Supplies Other Costs Capital Outlay Reimbursements to OEA Total Expenditures	1,922 96 2 2,298 51 219 528	48,152 4,134 1,610 15,360 2,293 - - - 71,549	46,335 3,986 47 14,096 41,307 720 - - 106,491	26,727 2,298 26 12,335 18,068 230 - - 59,684
Excess (Deficiency) of Revenues Over Expenditures	71,214	(45,173)	(15,236)	(8,766)
Other Financial Sources (Uses) Operating Transfers In Operating Transfers Out Funds Reprogrammed - Prior Year	(69,785) ———————	45,173	15,236 - -	8,766 - -
Net Increase (Decrease) in Fund Balance	1,429	-0-	-0-	-0-
Fund Balances (Deficits) Beginning of Year	2,186			-0-
End of Year	<u>3,615</u>		-0-	-0-

WEST CARROLL COUNCIL ON AGING, INC. OAK GROVE, LOUISIANA

STATEMENT OF REVENUES, EXPENDITURES AND CHANGES IN FUND BALANCES - GOVERNMENTAL FUNDS (CONTINUED) FOR THE YEAR ENDED JUNE 30, 2017

Revenues	Nonmajor <u>Funds</u>	Governmental Funds <u>Total</u>
Intergovernmental Governor's Office of Elderly Affairs	26,928	228,321
Public Support Louisiana Association of Councils on Aging United Way Client Contributions	- - -	-0- -0- 1,858
Miscellaneous Program Income Contract Meal Contributions Fund-Raiser Rent Income	- - - -	37,900 3,102 626 -0- -0-
Expenditures Salaries Fringe Travel Operating Services Operating Supplies Other Costs Capital Outlay Reimbursements to OEA	26,928 10,013 856 48 4,835 2,069 9,717 -	271,807 133,149 11,370 1,733 48,924 63,788 10,886 -0- 528
<u>Total Expenditures</u>	27,538	270,378
Excess (Deficiency) of Revenues Over Expenditures	(610)	1,429
Other Financial Sources (Uses) Operating Transfers In Operating Transfers Out Funds Reprogrammed - Prior Year	610 - 	69,785 (69,785) <u>-0-</u>
Net Increase (Decrease) in Fund Balance	-0-	1,429
Fund Balances (Deficits) Beginning of Year	298	2,484
End of Year	<u>298</u>	<u>3,913</u>

WEST CARROLL COUNCIL ON AGING, INC.

OAK GROVE, LOUISIANA

RECONCILIATION OF THE STATEMENT OF REVENUES, EXPENDITURES, AND CHANGES IN FUND BALANCES OF GOVERNMENTAL FUNDS TO THE GOVERNMENT-WIDE STATEMENT OF ACTIVITIES

FOR THE YEAR ENDED JUNE 30, 2017

Net increase (decrease) in fund balances - total governmental funds

1,429

Governmental funds report capital outlays expenditures. However, in the statement of activities the cost of these assets is allocated over their estimated useful lives and reported as depreciation This is the amount by which depreciation expense (\$14,711) exceeds capital outlays (\$-0-) in the current period.

(14,711)

Some expenses reported in the statement of activities do not require the use of current financial resources and therefore are not reported as expenditures in governmental funds.

Compensated absences - Decrease

_6,857

Increase (decrease) of net position of governmental activities

(6,425)

NOTE 1 - PURPOSE OF THE COUNCIL ON AGING AND SUMMARY OF SIGNIFICANT ACCOUNTING POLICIES:

The accounting and reporting policies of West Carroll Inc. (the Council) conform on Aging, to accounting principles generally accepted in the United States of America (GAAP) as applicable to governmental units. The Governmental Accounting Standards Board (GASB) is accepted standard-setting bodv for establishing governmental and financial reporting principles. Governments are also required to follow the pronouncements of the Financial Accounting Standards Board (FASB) issued through November 30, 1989 (when applicable) that do not conflict with or contradict GASB pronouncements. The following is a summary of certain significant accounting policies used by the Council:

a. Purpose of the Council on Aging

The purpose of the Council is to collect facts and statistics special studies and make of conditions pertaining the employment, financial to status, recreation, adjustment, mental social and physical health or other conditions affecting the welfare of the aging people in West Carroll Parish; to keep abreast of the latest developments in these fields of activity throughout Louisiana and the United States; to interpret its findings to the citizens of the parish and state; to provide for the mutual exchange of ideas and information on the parish and state level; to conduct public recommendations meetings; to make for improvements and additional resources; to promote the welfare of aging people; to coordinate and monitor services with other local agencies serving the aging people of the parish; to assist and cooperate with the Governor's Office of Elderly Affairs (GOEA); and other departments of state and local government serving the elderly; and to make recommendations relevant to the planning and delivery of services to the elderly of the parish.

NOTE 1 - PURPOSE OF THE COUNCIL ON AGING AND SUMMARY OF SIGNIFICANT ACCOUNTING POLICIES: (Continued)

a. Purpose of the Council on Aging (Continued)

The primary services provided by the Council to the elderly residents of West Carroll Parish include congregate and home-delivered meals, nutritional education, information and assistance, outreach, utility assistance, homemakers, recreation, legal assistance, disease prevention, family caregiver support, and transportation.

b. Reporting Entity

In 1964, the State of Louisiana passed Act 456 authorizing the charter of a voluntary council on aging for the welfare of the aging people in each parish of Louisiana. In 1979, the Louisiana Legislature created the Governor's Office of Elderly Affairs (GOEA) (La. R.S. 46:931) with the specific intention that GOEA administer and coordinate social services and programs for the elderly population of Louisiana through sixty-four parish voluntary councils on aging.

Before a council on aging can begin operations in a specific parish, its application for a charter must receive approval from GOEA pursuant to Louisiana Revised Statute (La. R.S.) 46:1602. Each council on aging in Louisiana must comply with the state laws that apply to quasi-public agencies, as well as the policies and regulations established by GOEA.

West Carroll Council on Aging, Inc. (the Council) is a legally separate, non-profit, quasi-public corporation. The Council received its charter from the Governor of the State of Louisiana on March 15, 1965 and began operations on May 19, 1969, the date in which it filed its articles of incorporation with the Secretary of State's office.

A board of directors, consisting of 11 voluntary, members, who serve three-year terms, governs the Council. The board of directors is comprised of, but not

NOTE 1 - PURPOSE OF THE COUNCIL ON AGING AND SUMMARY OF SIGNIFICANT ACCOUNTING POLICIES: (Continued)

b. Reporting Entity (Continued)

limited to, representatives of the Parish's elderly population, general public, private businesses, and elected public officials.

Board members are elected by the general membership of the Council. Membership in the Council is open at all times, without restriction, to all residents of West Carroll Parish who have reached the age of majority and who express an interest in the Council and wish to contribute to or share in its programs. Membership fees are not charged.

Based on the criteria set forth in GASB Statement 14, The Financial Reporting Entity, the Council is not a component unit of another primary government, nor does it have any component units that are related to it. In addition, based on the criteria set forth in this statement, the Council has presented its financial statements as a special-purpose, stand-alone government; accordingly, it is applying the provisions of Statement 14 as if it were a primary government.

c. Basis of Presentation of the Basic Financial Statements

The Council's basic financial statements consist of "government-wide" financial statements on all activities of the Council, which are designed to report the Council as a whole entity, and "fund" financial statements, which purpose are to report individual major governmental funds and combined nonmajor governmental funds.

Both the government-wide and fund financial statements categorize primary activities as either "governmental" or "business" type. The Council's functions and programs have all been categorized as "governmental" activities.

NOTE 1 - PURPOSE OF THE COUNCIL ON AGING AND SUMMARY OF SIGNIFICANT ACCOUNTING POLICIES: (Continued)

c. Basis of Presentation of the Basic Financial Statements (Continued)

The Council does not have any business-type activities, fiduciary funds, or any component units that are fiduciary in nature. Accordingly, the government-wide financial statements do not include any of these activities or funds.

Government-Wide Financial Statements:

The government-wide financial statements include the Statement Net Position of and the Statement Activities for all activities of the Council. As general rule, the effect of interfund activity has been eliminated from these statements. The government-wide presentation focuses primarily on the sustainability of the Council as an entity and the change in its net position) assets (financial resulting from activities of the current fiscal year. Intergovernmental revenues primarily support governmental activities.

In the government-wide Statement of Net Position only one column of numbers has been presented for total governmental activities. The numbers are presented on a consolidated basis and represent only governmental type activities.

The Statement of Net Position has been prepared on a full accrual, economic resource basis, which recognizes all long-term assets and receivables as well as long-term debt and obligations. The Council's net position is reported in three parts — net investment in capital assets; restricted net position; and unrestricted net position.

The government-wide Statement of Activities reports both the gross and net cost of each of the Council's functions and significant programs. Many functions and

NOTE 1 - PURPOSE OF THE COUNCIL ON AGING AND SUMMARY OF SIGNIFICANT ACCOUNTING POLICIES: (Continued)

c. Basis of Presentation of the Basic Financial Statements (Continued)

Government-Wide Financial Statements: (Continued)

programs are supported by general government revenues such as intergovernmental revenues, and unrestricted public support, particularly if the function or program has a net cost. The Statement of Activities begins by presenting gross direct and indirect expenses that include depreciation and amortization, and then reduces expenses by related program revenues, charges for services, operating and capital grants, and restricted contributions, to derive the net cost of each function or program. Program revenues must be directly associated with the function or program to be used to Operating grants directly offset its cost. operating-specific and discretionary (either operating or capital) grants, while the capital grants column reflects capital-specific grants.

Direct expenses reported in the Statement of Activities are those that are clearly identifiable with a specific function or program, whereas, the Council allocates its indirect expenses among various functions and programs in accordance with OMB Circular A-87. The Statement of Activities shows this allocation in a separate column labeled "indirect expenses."

In the Statement of Activities, charges for services represent program revenues obtained by the Council when it renders services provided by a specific function or program to people or other entities. Unrestricted contributions, unrestricted grants, and interest income are not included among program revenues reported instead as general revenues in this statement. if any, are significant transactions Special items, within the control of management that are either unusual in nature or infrequent in occurrence and are separately reported below general revenues. The Council did not have any special items this year.

NOTE 1 - PURPOSE OF THE COUNCIL ON AGING AND SUMMARY OF SIGNIFICANT ACCOUNTING POLICIES: (Continued)

c. Basis of Presentation of the Basic Financial Statements (Continued)

Fund Financial Statements:

The fund financial statements present financial information very similar to that which was included in the general-purpose financial statements issued by governmental entities before GASB Statement No. 34 required the format change.

The dailv accounts and operations of the continue to be organized using funds and account groups. accounting is designed to demonstrate compliance aid financial and to management by transactions segregating relating to certain governmental functions or activities. The operations of each fund are accounted for with a separate set of selfbalancing accounts that comprise its liabilities, expenditures. equity, revenues, and Government resources are allocated to and accounted for in individual funds based upon the purpose for which they are to be spent and the means by which spending activities are controlled. The various reported by generic classification within the financial statements.

The Council uses governmental fund types. The focus of governmental funds' measurement (in the statements) is on determination of financial position and changes in financial position (sources, uses, and balances of financial resources) rather than on net income. An additional emphasis is placed on major funds within the governmental fund types. A fund is considered major if it is the primary operating fund of the Council or if its total assets, liabilities, revenues, expenditures are at least 10% of the corresponding total for all funds of that category or type. In addition, management may also choose to report any

NOTE 1 - PURPOSE OF THE COUNCIL ON AGING AND SUMMARY OF SIGNIFICANT ACCOUNTING POLICIES: (Continued)

c. Basis of Presentation of the Basic Financial Statements (Continued)

Fund Financial Statements: (Continued)

governmental fund as a major fund if it believes the fund is particularly important to financial statement users. The nonmajor funds are summarized by category or fund type into a single column in the fund financial statements.

Governmental fund equity is called the fund balance. Fund balance is further classified on a hierarchy that shows, from the highest to the lowest, the level or form of constraints on fund balance and accordingly, the extent to which the Council is bound to honor them: nonspendable, restricted, committed, assigned and unassigned.

The following is a description of the governmental funds of the Council:

The General Fund is the primary operating fund of the Council and is used to account for all financial resources except those required to be accounted for in another fund. The following is a brief description of the programs and funding sources that comprise the Council's General Fund:

Local Programs and Funding

The Council receives revenues that are not required to be accounted for in a specific program or fund such as unrestricted donations from the general public. Accordingly, these revenues have been recorded in the local program of the General Fund. These funds are mostly unrestricted, which means they may be used at the Council's discretion. Expenditures to acquire fixed assets, and expenditures for costs not allowed by

NOTE 1 - PURPOSE OF THE COUNCIL ON AGING AND SUMMARY OF SIGNIFICANT ACCOUNTING POLICIES: (Continued)

c. Basis of Presentation of the Basic Financial Statements (Continued)

Fund Financial Statements: (Continued)

Local Programs and Funding (Continued)

another program due to budget limitations or the nature of the expenditures, are charged to the local program. Because of their unrestricted nature, local funds are often transferred to other programs to eliminate deficits in cases where the expenditures of the other programs exceeded their revenues. In addition, capital outlay expenditures are usually made with local funds to minimize restrictions on the use and disposition of fixed assets.

PCOA Funding

PCOA funds are appropriated annually for the Council by the Louisiana Legislature and remitted to the Council via the Governor's Office of Elderly Affairs (GOEA). The Council's management may use these "Act 735" funds at its discretion to fund any of its programs provided the program is benefiting elderly people (those who are at least 60 years old). In FY 2017, the Council received this grant money into its General Fund and management transferred it to other programs (as follows below) to help pay for program expenditures. PCOA funds in the amount of \$37,500 were PCOA discretionary expenditures in the general fund.

Program	PCOA - Regular
Title III B	· · · · · · · · · · · · · · · · · · ·
Support Services	12,888
Title III C-1 Area Agency	
Administration	111
Title III C-1 Congregate Meals	15,236
Title III C-2 Home Delivered Meals	8,766
Title III D Preventive Health	283
Title III E National Family Caregiver	216
<u>Total</u>	<u>37,500</u>

NOTE 1 - PURPOSE OF THE COUNCIL ON AGING AND SUMMARY OF SIGNIFICANT ACCOUNTING POLICIES: (Continued)

c. Basis of Presentation of the Basic Financial Statements (Continued)

Fund Financial Statements: (Continued)

Senior Center and Supplemental Senior Center Funding

Senior Center, and supplemental senior center, grant funds are also appropriated annually for the Council and remitted to the Council via GOEA. These grant funds can be used at management's discretion to pay for costs of operating community service centers where elderly people are receiving supportive social services and participating in activities which foster their independence, enhance their dignity, and encourage their involvement in and with the community. The maintains one senior center in West Carroll Parish. Accordingly, during the year, management transferred its Senior Center grant funds to the Title III B Support Fund (\$29,996), transferred Services and Supplemental Senior Center grant funds to the Title III B Support Services Fund (\$2,289) to subsidize those programs' cost of providing services to elderly persons who used the senior centers.

Audit Funding

Each year GOEA provides funds to subsidize the cost of the Council's annual audit. If an audit is not required by state law, these funds can be used to offset the professional fees charged to compile or review the Council's annual financial statements. There was no subsidy for FY 2017 received to help pay for the cost of the professional services, which was \$5,595 and included as a component of "Operating Services" in the General Fund.

NOTE 1 - PURPOSE OF THE COUNCIL ON AGING AND SUMMARY OF SIGNIFICANT ACCOUNTING POLICIES: (Continued)

c. Basis of Presentation of the Basic Financial Statements (Continued)

Fund Financial Statements: (Continued)

Special Revenue Funds

Special Revenue Funds are used to account for the proceeds of specific revenue sources that are legally restricted to expenditures for specified purposes. A significant percentage of the Council's special revenue funds, which the Council receives, are provided by the United States Department of Health and Human Services — Administration on Aging to the Governor's Office of Elderly Affairs (GOEA), which in turn "passes through" the funds to the Council.

The Council has established several special revenue funds. The following are brief descriptions of the purpose of each special revenue fund and their classification as either a major or nonmajor governmental fund:

Workforce Investment Board (WIB)

Workforce Investment Board is a program to provide transportation for clients from Oak Grove, LA to the votech in Lake Providence, LA to take classes to receive their GEDs. The council received no funds for FY 2017 from the Workforce Investment Board for these services.

Major Special Revenue Funds:

Title III B Support Services Fund

The Title III B Fund is used to account for funds used to provide various units of supportive social services to the elderly. The main source of the revenue forming the basis for this fund is a grant the Council received from GOEA Title III, Part B-Grants for Supportive Services and Senior Centers.

NOTE 1 - PURPOSE OF THE COUNCIL ON AGING AND SUMMARY OF SIGNIFICANT ACCOUNTING POLICIES: (Continued)

c. Basis of Presentation of the Basic Financial Statements (Continued)

Fund Financial Statements: (Continued)

Major Special Revenue Funds: (Continued)

Title III B Support Services Fund (Continued)

GOEA has established the criteria for a qualifying unit of service for each Title III program. Specific supportive services, along with the number of units provided during the fiscal year, are as follows:

Type of Service Provided	Units
Recreation	271
Homemaker	440
Information and Assistance	385
Legal Assistance	11
Outreach	97
Transportation for People Age 60 or Older	865

Title III C-1 Congregate Meals Fund

The Title III C-1 Fund accounts for funds used to provide nutritional, congregate meals to people age 60 or older in the center in West Carroll Parish. During the year, the Council provided 14,095 meals to people eligible to participate in this program. The Council also provided 4 units of nutrition education under this program.

The main sources of revenues received this year that form the basis of this fund: Special Programs for the Aging Title III, Part C-1 Nutrition Services grant funds (\$53,067) received from GOEA, Nutrition Services Incentive Program (NSIP) (\$8,812), contributions from those persons who received congregate meals (\$1,858), and program income (\$27,518).

NOTE 1 - PURPOSE OF THE COUNCIL ON AGING AND SUMMARY OF SIGNIFICANT ACCOUNTING POLICIES: (Continued)

c. Basis of Presentation of the Basic Financial Statements (Continued)

Fund Financial Statements: (Continued)

Major Special Revenue Funds: (Continued)

Title III C-2 Home Delivered Meals Fund

The Title III C-2 Fund accounts for funds that are used to provide nutritional meals to homebound people who are age 60 or older. During the year, the Council provided 5,233 home-delivered meals. The Council also provided 4 units of nutrition education under this program.

The main sources of revenues received this year that form the basis of this fund: Special Programs for the Aging Title III, Part C-2 Nutrition Services grant funds (\$38,196) received from GOEA, Nutrition Services Incentive Program (NSIP) (\$2,760), and program income (\$9,962).

Nonmajor Special Revenue Funds:

Title III C-1 Area Agency Administration Fund

The Title III C-1 Area Agency Administration Fund is used to account for funds received from GOEA for administrative services.

Title III D Preventive Health Fund

The Title III D Fund is used to account for funds used for disease prevention and health promotion (wellness) activities. During the year the Council provided 236 units of wellness service to eligible participants. The main source of the revenue forming the basis for this fund is a grant the Council received from GOEA for Special Programs for the Aging Title III, Part D Disease Prevention and Health Promotion Services.

NOTE 1 - PURPOSE OF THE COUNCIL ON AGING AND SUMMARY OF SIGNIFICANT ACCOUNTING POLICIES: (Continued)

c. Basis of Presentation of the Basic Financial Statements (Continued)

Fund Financial Statements: (Continued)

Nonmajor Special Revenue Funds: (Continued)

Title III E Caregiver Fund

The Title III E Fund is used to account for funds that are used to provide support services for family caregivers and for grandparents or older individuals who are relative caregivers. The main source of the revenue forming the basis for this fund is a grant the Council received from GOEA for the Title III, Part E National Family Caregivers Support Program.

Specific services, along with the number of units provided during the fiscal year, are as follows:

Public Education	24
Individual Counseling	12
In-Home Respite	435
Material Aid	34
Sitter	120
Information and Assistance	10

Emergency Food and Shelter Fund

The Emergency Food and Shelter Fund is used to provide assistance with utility bills, rent or mortgage payments, and help subsidize meals.

During the year, the Council did not provide any funds to people to assist them. The maximum amount of assistance a person can receive in one year is usually limited to \$100.

NOTE 1 - PURPOSE OF THE COUNCIL ON AGING AND SUMMARY OF SIGNIFICANT ACCOUNTING POLICIES: (Continued)

c. Basis of Presentation of the Basic Financial Statements (Continued)

Fund Financial Statements: (Continued)

Nonmajor Special Revenue Funds: (Continued)

MIPPA Fund

This fund is used to account for the administration of the MIPPA program, the purpose of which is to provide outreach to individuals in West Carroll Parish with special emphasis on rural communities and increase public awareness and enrollment into the benefits available under Medicare Part D, Low Income Subsidy (LIS) and Medicare Savings Plan (MSP). The Council received \$600 in MIPPA funds during the current year. This amount was not spent in the current year, and is in Advances from Funding Agency to be expended in the June 30, 2018 year end.

d. Measurement Focus and Basis of Accounting

Measurement focus is a term used to describe "which" transactions are recorded within the various financial statements. Basis of accounting refers to "when" transactions are recorded regardless of the measurement focus applied.

• Government-Wide Financial Statements - Accrual Basis

The government-wide financial statements are prepared using the economic resources measurement focus and the accrual basis of accounting. Revenues are recorded when earned and expenses are recorded when a liability is incurred, regardless of the timing of related cash flows.

NOTE 1 - PURPOSE OF THE COUNCIL ON AGING AND SUMMARY OF SIGNIFICANT ACCOUNTING POLICIES: (Continued)

- d. Measurement Focus and Basis of Accounting (Continued)
 - Fund Financial Statements Modified Accrual Basis

Governmental fund level financial statements using current financial a measurement focus and the modified accrual basis of accounting. A current financial resources measurement focus means that only current assets and current liabilities are generally included on the balance sheet. The operating statements of the funds present increases (revenues and other financing sources) and decreases (expenditures and other uses) in net current assets. Under the modified accrual basis of accounting, revenues are recorded when susceptible to accrual; i.e., when they are both measurable and available. "Measurable" means the amount of the transaction can be determined and "available" means collectible within the current period or soon enough thereafter to pay liabilities of the current period. For this purpose, the Council considers revenues to be "available" if they are collected within sixty days of the current fiscal year end. Expenditures are generally recorded under the modified accrual basis of accounting when the related liability is incurred, if measurable, except for the following: (1) unmatured principal interest on long-term debt, if any, are recorded when and (2) claims, judgments, and compensated absences are recorded as expenditures when paid with available financial expendable resources. Depreciation and amortization are costs that are not recognized in the governmental funds.

e. Interfund Activity

In the fund financial statements, interfund activity is reported as either loans or transfers. Loans between funds are reported as interfund receivables (due from)

NOTE 1 - PURPOSE OF THE COUNCIL ON AGING AND SUMMARY OF SIGNIFICANT ACCOUNTING POLICIES: (Continued)

e. Interfund Activity (Continued)

and payables (due to) as appropriate. Transfers represent a permanent reallocation of resources between funds. In other words, they are not expected to be repaid.

In the government-wide financial statements, all types of interfund transactions are eliminated when presenting the governmental activity information.

f. Cash

Cash includes not only currency on hand, but demand deposits with banks or other financial institutions.

For the purposes of the Statement of Net Assets, restricted cash are amounts received or earned by the Council with an explicit understanding between the Council and the resource provider that the resource would be used for a specific purpose.

g. Receivables

The financial statements for the Council do not contain an allowance for uncollectible receivables because management believes all amounts will be collected. However, if management becomes aware of information that would change its assessment about the collectibility of any receivable, management would write off the receivable as a bad debt at that time. The Council did not have any receivables at year-end.

h. Investments

GASB Statement 31 requires the Council to report its investments at fair value in the balance sheet, except for investments in non-participating interest-earning contracts, such as non-negotiable certificates of deposit with redemption terms that do not consider

NOTE 1 - PURPOSE OF THE COUNCIL ON AGING AND SUMMARY OF SIGNIFICANT ACCOUNTING POLICIES: (Continued)

h. Investments (Continued)

market rates. This type of investment is reported using a cost-based measure, provided the fair market value of the contract is not significantly affected by the impairment of the credit standing of the issuer or other factors. The Council did not own any investments of this type at year-end.

Investments, which include securities traded on a national or international exchange, are valued based on their last reported sales price. Investments that do not have an established market are reported at estimated fair value. The Council did not own any investments of this type at year-end.

i. Prepaid Expenses/Expenditures

Prepaid expenses include amounts paid in advance for goods and services. Prepaid expenses are shown as either current or other assets on the government-wide Statement of Net Position, depending on when management expects to realize their benefits. The Council had \$116 in prepaid expenses/expenditures at year-end.

In the fund financial statements, management has elected not to include amounts paid for future goods expenditures until those services as consumed. This method of accounting for prepaid expenditures helps assure management that costs incurred will be reported in accordance with the Council's cost reimbursement grants. These types of grants do not permit the Council to obtain reimbursement for qualified expenditures until the goods and services relating to them are consumed. As a result, the prepaid expenditures are shown as an asset on the balance sheet of the fund financial statements until they are consumed. addition, a corresponding amount of the fund balance of the General Fund has been reserved to reflect the amount of fund balance not currently available for expenditure.

NOTE 1 - PURPOSE OF THE COUNCIL ON AGING AND SUMMARY OF SIGNIFICANT ACCOUNTING POLICIES: (Continued)

i. Prepaid Expenses/Expenditures (Continued)

For purposes of presenting prepaid expenses in the Statement of Activities, the Council will follow the same policy it uses to record prepaid expenditures in the fund financial statements.

j. Capital Assets

The accounting and reporting treatment used for property, vehicles, and equipment (capital assets) depends on whether the capital assets are reported in the government-wide financial statements or the fund financial statements.

Government-Wide Financial Statements

Capital assets are long-lived assets purchased or acquired with an original cost of at least \$1,000 and have an estimated useful life of greater than one year. When purchased or acquired, these assets are recorded as capital assets in the government-wide statement of Net Position. If the asset was purchased, it is recorded in the books at its cost. If the asset was donated, then it is recorded at its estimated fair market value at the date of donation. Capital assets will also include major repairs to equipment and vehicles that significantly extend the asset's useful life. Routine repairs and maintenance are expensed as incurred.

For capital assets recorded in the government-wide financial statements, depreciation is computed and recorded using the straight-line method for the asset's estimated useful life. The Council follows a guideline issued by the State of Louisiana's Office of Statewide Reporting and Accounting to establish the useful lives of the various types of capital assets that are depreciated and the method used to calculate annual depreciation.

NOTE 1 - PURPOSE OF THE COUNCIL ON AGING AND SUMMARY OF SIGNIFICANT ACCOUNTING POLICIES: (Continued)

j. Capital Assets (Continued)

Government-Wide Financial Statements (Continued)

Using this guideline, the estimated useful lives of the various classes of depreciable capital assets are as follows:

Equipment	<u>.</u>		5	to	7	Years
Vehicles					5	Years
Computer	Equipment				5	Years
Building	Improvements	20	t	20	40	Years

When calculating depreciation, the State's guideline assumes that capital assets will not have any salvage value and that a full year's worth of depreciation will be taken in the year the capital assets are placed in service or disposed.

Fund Financial Statements

In the fund financial statements, capital assets used in the Council's operations are accounted for as capital outlay expenditures of the governmental fund that provided the resources to acquire the assets. Depreciation is not computed or recorded on capital assets for purposes of the fund financial statements.

k. Non-Current (Long-Term) Liabilities

The accounting treatment of non-current liabilities depends on whether they are reported in the governmentwide or fund financial statements. In the governmentwide financial statements, all non-current liabilities that will be repaid from governmental resources are liabilities reported in the government-wide as statements. In the fund financial statements, current liabilities for governmental funds are not

NOTE 1 - PURPOSE OF THE COUNCIL ON AGING AND SUMMARY OF SIGNIFICANT ACCOUNTING POLICIES: (Continued)

k. Non-Current (Long-Term) Liabilities (Continued)

reported as liabilities or presented anywhere else in these statements. The Council did not have any noncurrent liabilities at year-end.

1. Unpaid Compensated Absences

The Council's policies for vacation time permit employees to accumulate earned but unused vacation leave. Accordingly, a liability for the unpaid vacation leave has been recorded in the government-wide statements. Management has estimated the current and long-term portions of this liability based on historical trends. The amount accrued as the compensated absence liability was determined using the number of vested vacation hours for each employee multiplied by the employee's wage rate in effect at the end of the year.

contrast, the governmental funds in the financial statements report only compensated absence liabilities that are payable from expendable available financial resources to the extent that the liabilities mature (or come due for payment). Vacation leave does not come due for payment until an employee makes a request to use it or terminates employment with the Council. Accordingly, no amounts have been accrued as fund liabilities as of year-end in the fund financial statements. The differences in the methods of accruing compensated absences create a reconciling item between fund financial the and government-wide presentations.

The Council's sick leave policy does not provide for the vesting of sick leave thereby requiring the employee to be paid for any unused leave upon termination of employment. Accordingly, no amounts have been accrued as unpaid compensated absences in the government-wide financial statements relative to sick leave.

NOTE 1 - PURPOSE OF THE COUNCIL ON AGING AND SUMMARY OF SIGNIFICANT ACCOUNTING POLICIES: (Continued)

m. Advances from Funding Agency

The Council reports advances from funding agencies on both the Statement of Net Position (government-wide) and the Balance Sheet (fund financial statements). Advances from funding agencies represent unexpended balances of grants awarded to the Council that may be required to be returned to a funding agency at the end of the grant period. Funding agency advances are recorded as a liability when the amount due becomes known, normally when a final accounting is submitted to the funding agency. At year end, the Council had advances from Title III B Supplemental Services (\$528), Nutrition Services Incentive Program (\$3,715), and MIPPA Grant (\$600).

n. Deferred Revenue

The Council reports deferred revenues on both the Statement of Net Position (government-wide) and the Balance Sheet of the fund financial statements. Deferred revenues arise when the Council receives resources before it has a legal claim to them, as when grant monies are received before the occurrence of qualifying expenditures. In subsequent periods, when the Council has a legal claim to the resources, the liability for deferred revenue is removed from the Statement of Net Position and the Fund Balance Sheet, whichever the case might be, and the revenue is recognized. The Council did not have any deferred revenues at year end.

o. Net Position in the Government-Wide Financial Statements

In the government-wide Statement of Net Position, the Net Position amount is classified and displayed in three components:

NOTE 1 - PURPOSE OF THE COUNCIL ON AGING AND SUMMARY OF SIGNIFICANT ACCOUNTING POLICIES: (Continued)

- o. Net Position in the Government-Wide Financial Statements (Continued)
 - Net investment in capital assets This component consists of capital assets, including restricted capital assets, net of accumulated depreciation and reduced by the outstanding balances of any bonds, mortgages, notes, or other borrowings that are attributable to the acquisition, construction, or improvement of those capital assets. At year-end the Council did not have any borrowings that were related to capital assets.
 - Restricted net position This component consists of net assets with constraints placed on the use either by (1) external groups such as creditors, grantors, contributors, or laws or regulations of other governments; or (2) law through constitutional provisions or enabling legislation.
 - Unrestricted net position This component consists of all other net assets that do not meet the definition of "restricted" or "net investment in capital assets."

When both restricted and unrestricted resources are available for use, the Council's policy is to use restricted resources first to finance its activities.

p. Fund Equity - Fund Financial Statements

Governmental fund equity is classified as fund balance. Beginning with FY 2011, the Council's management implemented GASB Statement 54, Fund Balance Reporting and Governmental Fund Type Definitions. This Statement provides more clearly defined fund balance categories to make the nature and extent of the constraints placed on a government's fund balance more transparent. The

NOTE 1 - PURPOSE OF THE COUNCIL ON AGING AND SUMMARY OF SIGNIFICANT ACCOUNTING POLICIES: (Continued)

p. Fund Equity - Fund Financial Statements (Continued)

following classifications describe the relative strength of the spending constraints placed on the purposes for which resources can be used:

- Nonspendable: This classification includes amounts that cannot be spent because they are either (a) not in spendable form or (b) legally or contractually required to be maintained intact. Management has classified prepaid expenditures as being nonspendable as this item is not expected to be converted to cash.
- Restricted: This classification includes amounts for which constraints have been placed on the use of resources are either:
- Externally imposed by creditors (such as through debt covenants), grantors, contributors, or laws or regulations of other governments; or.
- Imposed by law through constitutional provisions or enabling legislation.

Management has classified fund balances for utility assistance and emergency food and shelter as being restricted due to the constraints placed on the use of the money contributed by the general public and Entergy Corporation.

• Committed: This classification includes amounts that can only be used for specific purposes pursuant to constraints imposed by formal action (resolution) of the Council's board of directors, which is the Council's highest level of decision-making authority. These amounts cannot be used for any other purpose unless the board of directors

NOTE 1 - PURPOSE OF THE COUNCIL ON AGING AND SUMMARY OF SIGNIFICANT ACCOUNTING POLICIES: (Continued)

- p. Fund Equity Fund Financial Statements (Continued)
 - Committed: (Continued) removes or changes the specified use by taking the same type of action that was employed when the funds were initially committed. This classification also includes contractual obligations to the extent that existing resources have been specifically committed for use in satisfying those contractual requirements. The Council did not have any committed resources as of June 30, 2017.
 - Assigned: This classification includes amounts that are constrained by the Council's intent to be used for a specific purpose but are neither restricted nor committed. This intent should be expressed by the Council's (1) board of directors, (2) its finance committee, or (3) an official, such as the executive director, to which the board of directors has delegated the authority to assign amounts to be used for a specific purpose. The Council did not have any assigned fund balance as of June 30, 2017.
 - Unassigned: This classification is the residual fund balance for the General Fund and represents the amount that has not been assigned to other funds and that has not been restricted, committed, or assigned to specific purposes within the General Fund.

When fund balance resources are available for a specific purpose in more than one classification, the Council will generally use the most restrictive funds first in the following order: restricted, committed, assigned, and unassigned as they are needed. However, the Council's management reserves the right to selectively spend unassigned resources first and to defer the use of the other classified funds.

NOTE 1 - PURPOSE OF THE COUNCIL ON AGING AND SUMMARY OF SIGNIFICANT ACCOUNTING POLICIES: (Continued)

q. Management's Use of Estimates

The preparation of financial statements in conformity with U.S. generally accepted accounting principles requires management to make estimates and assumptions that affect certain reported amounts and disclosures. Accordingly, actual results may differ from those estimates.

r. Allocation of Indirect Expenses

The Council reports all direct expenses by function and programs of functions in the Statement of Activities. Direct expenses are those that are clearly identifiable with a function or program. Indirect expenses are recorded as direct costs of the Administration function. The net cost of the Administration function is allocated using a formula based primarily on the relationship the direct cost a program bears to the direct cost of all programs. There are some programs that cannot absorb any indirect expense allocation according to their grant or contract restrictions.

s. New Pronouncement

The Council has adopted the provisions of Governmental Accounting Standards Board Statement 54, Fund Balance Reporting and Governmental Fund Type Definitions. The main financial statement effects relating to this new accounting standard are with how the components of the Council's fund balances will be presented on the fund balance sheet and on the presentation of special revenue funds on the statement of revenues, expenditures and changes in fund balances. The number of special revenue funds will be less than in previous years because of the new definition of what constitutes a special revenue fund.

NOTE 2 - REVENUE RECOGNITION:

Revenues are recorded in the government-wide statements when they are earned using the accrual basis of accounting.

Revenues are recorded in the fund financial statements using the modified accrual basis of accounting. In applying the susceptible concept usina this to accrual basis accounting, intergovernmental grant revenues, program service fees and interest income must be both measurable and available. However, the timing and amounts of the receipts of public support and miscellaneous revenues are often difficult to measure; therefore, they are recorded revenue in the period received.

NOTE 3 - CASH MANAGEMENT AND DEPOSITS:

The Council maintains a consolidated operating bank account at Regions Bank, which is available for use by all funds to deposit revenues and pay expenses. The purpose of this consolidated account is to reduce administration costs and facilitate cash management. The consolidated account also allows those funds with available cash resources to temporarily cover any negative cash balances in other funds. In addition to the consolidated bank account, the Council has a separate bank account to deposit and disburse EFSP funds, and a separate payroll account to transfer funds and disburse payroll checks.

As described in Louisiana law, the Council is classified as a quasi-public entity. Accordingly, the Council is not required to comply with Louisiana laws relating to the collateralization of bank deposits. However, it is the Council's policy to follow state law in an effort to minimize risks associated with bank deposits that exceed those currently covered by FDIC insurance.

Cash is reported at its carrying value, which equals its fair value. At year-end, the combined carrying amount of the Council's cash on its books was \$12,646, whereas the related bank balances totaled \$20,647. The primary difference in these amounts relates to deposits made to and checks written

NOTE 3 - CASH MANAGEMENT AND DEPOSITS: (Continued)

on demand deposit accounts that have not yet cleared the bank accounts. At year-end, all of the bank balances were insured 100% by federal depository insurance.

Cash & Investments Cash:	Cost	Fair <u>Value</u>	Interest <u>Rate</u>	Maturity	Credit Risk Category
Regions Bank	12,646	12,646	None	Demand	Category 1
Total Cash	<u>12,646</u>	12,646			
Unrestricted Purpose	12,348				
Restricted Purpose Utility Assistance & EFSP Funds	298				
Total Cash & Investments	12,646				

As illustrated in the above table, some of the Council's cash and investments are restricted assets for presentation in the Statement of Net Position. Restricted net position amounts include amounts received or earned by the Council with an explicit understanding between the Council and the resource providers that the resource would be used for a specific purpose. The Council has presented these restricted net positions as a component of current assets in the Statement of Net Position because they are available for use in current operations.

The Council had no asset that would be classified as an investment at year-end.

NOTE 4 - GOVERNMENT GRANTS AND CONTRACTS RECEIVABLE:

Government grants and contracts receivable represent amounts owed to the Council under a grant award or contract with a provider of federal, state, or local funds; such amounts being measurable and available as of year-end. The council had no grants or contracts receivable at year-end.

NOTE 5 - PREPAID EXPENDITURES AND EXPENSES:

There are no prepaid expenditures or prepaid expenses at June 30, 2017.

NOTE 6 - CHANGES IN CAPITAL ASSETS AND ACCUMULATED DEPRECIATION:

A summary of changes in capital assets and accumulated depreciation is as follows:

	Balance			Balance
Capital Assets	June 30,			June 30,
Being Depreciated	<u> 2016</u>	Additions	Decreases	2017
Buildings	71,717	_	_	71,717
Improvements	97,429		_	97,429
Vehicles	64,878	_	_	64,878
Office Furniture and Equipment	70,933			70,933
Total Capital Assets	304,957		-0-	304,957
Less: Accumulated Depreciation:		•		
Buildings	71,717	_		71,717
Improvements	11,634	7,756	_	19,390
Vehicles	61,611	3,267	-	64,878
Office Furniture and Equipment	55,448	3,688		59,136
Total Accumulated Depreciation	200,410	14,711	-0-	215,121
Capital Assets Net of Depreciation	<u>104,547</u>	(<u>14,711</u>)	<u>-0-</u>	<u>89,836</u>

All the Council's vehicles are operational at year end. The Council's management has reviewed capital assets and does not believe any capital asset has been impaired as of yearend.

Depreciation was charged to governmental activities as follows:

Administration	10,891
Supportive Services: Transportation of the Elderly	3,266
Nutrition Services:	
Congregate Meals	372
Home Delivered Meals	182
Total Depreciation Expense for Governmental Activities	14.711

NOTE 6 - CHANGES IN CAPITAL ASSETS AND ACCUMULATED DEPRECIATION: (Continued)

The \$10,891 of depreciation associated with the adminfunction relates to capital assets essentially serve all functions. Accordingly, it is included as a direct expense of the administration function on the Activities and then allocated to Statement of other functions in accordance with the Council's method allocating indirect expenses. The other depreciation amounts (\$3,820) are charged as direct expenses to their related functions on the Statement of Activities.

NOTE 7 - FUND BALANCES - FUND FINANCIAL STATEMENTS:

At year-end, two special revenue funds had remaining fund balances of \$298 which were classified as restricted. Usually, the fund balances of the special revenue funds are cleared out at year-end to comply with the administration and accounting policies of the grantor agencies that have awarded the Council certain grants. However, there are exceptions to these policies as described in the next paragraph.

The Council has \$101 of utility assistance contributions and Emergency Food and Shelter Program contributions unspent as of year-end. The donors restrict these contributions for specific purposes. Accordingly, management separately accounts for them in a special revenue fund to ensure accountability. Utility assistance fund balances are common amongst council on aging entities. Utility assistance is a supportive service rendered under the Council's Title III B program. Rather than commingle the accounting of the receipts and disbursements of the utility assistance within the Title III B fund, GOEA prefers that councils on aging use a separate fund that can facilitate the monitoring of the Title III B activity separately from the utility assistance activities.

NOTE 8 - IN-KIND CONTRIBUTIONS:

The Council received a variety of in-kind contributions during the year, but does not record the fair value of them in its government-wide and fund financial statements, except for the donation of capital assets. In the case of a donation of a capital asset, accounting principles for governmental entities require the fair value of a donated capital asset be recorded in the Statement of Activities at the time of acquisition. However, these same principles do not permit the recording of the fair value of capital assets (or other in-kind contributions) in the fund financial statements because of the measurement focus of such statements.

The in-kind contributions that the Council received during the year consisted primarily of time donated by volunteer workers at the senior center and meal sites. These contributions were not valued.

During the year the Council received no donations of capital assets.

NOTE 9 - BOARD OF DIRECTORS' COMPENSATION:

The Board of Directors is a voluntary board; therefore, no compensation has been paid to any member. However, board members can request reimbursement for out-of-pocket expenses in accordance with the Council's travel policy when traveling on behalf of the Council.

NOTE 10 - INCOME TAX STATUS:

The Council, a non-profit corporation, is exempt from federal income taxes under Section 501(c)(3) of the Internal Revenue Code of 1986, and as an organization that is not a private foundation as defined in Section 509(a) of the Code. The Council is also exempt from Louisiana income tax.

The Council does not file a Form 990 because it has been determined to be an "affiliate of a governmental unit" within the meaning of Section 4 of Revenue Procedure 95-48, 1995-2 C.B. 418.

NOTE 11 - JUDGMENTS, CLAIMS AND SIMILAR CONTINGENCIES:

As of the end of this fiscal year, the Council's management has no knowledge of any pending litigation, lawsuits, or claims against the Council. Furthermore, the Council's management believes that any unexpected lawsuits or claims that might be filed against the Council would be adequately covered by insurance or resolved without any material impact upon the Council's financial statements.

NOTE 12 - CONTINGENCIES - GRANT PROGRAMS:

The Council participates in a number of state and federal grant programs, which are governed by various rules and regulations. Costs charged to the respective grant programs are subject to audit and adjustment by the grantor agencies; therefore, to the extent that the Council has not complied with the rules and regulations governing the grants, refunds of any money received and the collectibility of any related receivable at year end may be impaired. In management's opinion, there are no significant contingent liabilities relating to compliance with the rules and regulations governing state and federal grants; therefore, no provision has been recorded in the accompanying financial statements for such contingencies. Audits of prior years have not resulted in any disallowed costs or refunds. Any costs that would be disallowed would be recognized in the period agreed upon by the grantor agency and the Council.

NOTE 13 - ECONOMIC DEPENDENCY:

The Council receives the majority of its revenue through grants administered by the Louisiana Governor's Office of Elderly Affairs (GOEA) and the Louisiana Department of Transportation and Development (DOTD) in the form of intergovernmental revenues. Intergovernmental type revenues are appropriated each year by the federal, state, and local governments. If significant budget cuts are made at the federal, state and/or local level, the amount of funds the Council receives could be reduced significantly and have an adverse impact on its operations. Management is not aware of

NOTE 13 - ECONOMIC DEPENDENCY: (Continued)

any actions that will adversely affect the amount of funds the Council will receive next year relating to its usual sources of intergovernmental revenues.

NOTE 14 - RISK MANAGEMENT:

The Council is exposed to various risks of loss related to torts; theft of, damage to, and destruction of assets; errors and omissions; job related illnesses or injuries to employees; and natural disasters. The Council has purchased commercial insurance to cover or reduce the risk of loss that might arise should one of these incidents occur. There have been no significant reductions in coverage from the prior year. No settlements were made during the current or prior three fiscal years that exceeded the Council's insurance coverage.

The Council's management has not purchased commercial insurance or made provision to cover or reduce the risk of loss, as a result of business interruption and certain acts of God.

NOTE 15 - INTERFUND RECEIVABLES AND PAYABLES-FUND FINANCIAL STATEMENTS:

Because the Council operates its programs under cost reimbursement type grants, it has to pay for costs using its General Fund money and then request reimbursement for the advanced costs under the grant programs. Such advances create short-term interfund loans in the fund financial statements. Any such loans are eliminated as part of the consolidation process in preparing the government-wide financial statements.

NOTE 16 - INTERFUND TRANSFERS

Operating transfers to and from the various funds are as follows for the fiscal year:

NOTE 16 - INTERFUND TRANSFERS (Continued)

		Funds Tran	sferred Out		
			General Fund		
Funds Transferred In	Senior Center	Supplemental Senior <u>Center</u>	PCOA Act 735	Other Local <u>Funds</u>	Total <u>In</u>
Title III B					
Supportive Services	29,996	2,289	12,888	_	45,173
Title III C-1 Area Agency	_		111	_	111
Administration					
Title III C-1	_	-	15,236	_	15,236
Title III C-2	_	-	8,766	_	8,766
Title III D	_	-	283	-	283
Title III E			216		216
Total Out	<u>29,996</u>	<u>2,289</u>	<u>37,500</u>	<u>0-</u>	<u>69,785</u>

Transfers are used (a) to move revenues from the fund that statute or budget requires to collect them to the fund that statute or budget requires to expend them, and (b) to shift unrestricted revenues collected in the General Fund and certain Special Revenue Funds to finance various programs accounted for in other funds in accordance with budgetary authorizations.

NOTE 17 - RELATED PARTY TRANSACTIONS:

There were no related party transactions during the year.

NOTE 18 - SUBSEQUENT EVENTS:

Management has evaluated subsequent events through October 16, 2017, which is the date the financial statements were available to be issued. There were no events that required disclosure.

NOTE 19 - CHANGES IN DEBT:

	Due in	Due After	Compensated
	One Year	One Year	Absences
Balance - July 1, 2016			36,623
Increase			-
(Decrease)			(6,857)
Balance - June 30, 2017	•		29,766

NOTE 20 - UNCERTAIN TAX POSITIONS:


The Council is subject to examination by various taxing authorities. Management has reviewed the Council's activities and believes that no additional amounts or disclosures are needed, as the effect of any uncertain tax positions is not material to the financial statements.

NOTE 21 - ADOPTION OF GASB #63:

The Governmental Accounting Standard Board issued Statement Number 63 called "Financial Reporting of Deferred Outflows of Resources, Deferred Inflows of Revenue and Net Position." The statement requires, among other items, that a change in terminology and classification be implemented that changes the elements of net assets to elements of net position.

NOTE 22 - RETIREMENT PLAN:

The Council does not maintain a retirement plan outside of social security for its employees.



WEST CARROLL COUNCIL ON AGING, INC. OAK GROVE, LOUISIANA BUDGETARY COMPARISON SCHEDULE - GENERAL FUND FOR THE YEAR ENDED JUNE 30, 2017

DEVENUE	Budgeted Original	Amounts Final	Actual Amounts GAAP Basis	Variance Favorable (<u>Unfavorable</u>)
REVENUES				
Intergovernmental: Governor's Office of Elderly Affairs				
Audit Funds	_	_	_	-0-
PCOA	37,500	37,500	37,500	- 0-
PCOA - Special	-	-	-	-0-
Senior Center	32,813	32,813	32,813	-0-
Supplemental Senior Center	2,289	2,289	2,289	-0 -
Miscellaneous:	2,203	2/200	2,203	ū
Contract Meal Income	3,500	1,664	3,102	1,438
WIB Income	-	-/ 501	-	-0-
Contributions and Other	220	_	626	626
Fund-Raiser	_	_	-	-0-
Rent Income	_	_	_	-0-
			-	
TOTAL REVENUES	76,322	74,266	76,330	2,064
EXPENDITURES				
Current:				
Salaries	730	727	1,922	(1,195)
Fringe	61	62	96	(34)
Travel	6	2	2	-0-
Operating Services	237	214	2,298	(2,084)
Operating Supplies	650	649	51	598
Other Costs	10	10	219	(209)
Capital Outlay	-	_	-	-0-
Reimbursement to OEA			<u>528</u>	(528)
TOTAL EXPENDITURES	1,694	1,664	5,116	(<u>3,452</u>)
Excess of Revenues Over(Under)				
Expenditures	74,628	72,602.	71,214	(1,388)
OTHER FINANCING SOURCES (USES)				
Operating Transfers In	-	_	-	-0-
Operating Transfers Out	(<u>69,892</u>)	(<u>69,820</u>)	(<u>69,785</u>)	<u>35</u>
Excess of Revenues and Other Sources Over (Under)				
Expenditures and Other Uses	4,736	2,782	1,429	N/A
FUND BALANCES				
Beginning of Year	N/A	N/A	_2,186	N/A
END OF YEAR	N/A	N/A	<u>3,615</u>	N/A

See independent accountants' review report.

- 59 -

JOHNSON, PERRY, ROUSSEL & CUTHBERT, L.L.P. CERTIFIED PUBLIC ACCOUNTANTS

WEST CARROLL COUNCIL ON AGING, INC. OAK GROVE, LOUISIANA

BUDGETARY COMPARISON SCHEDULE - TITLE III B FUND - SUPPORT SERVICES FOR THE YEAR ENDED JUNE 30, 2017

	Budgeted A		Actual Amounts	Variance Favorable
REVENUES	Original	<u>Final</u>	GAAP Basis	(<u>Unfavorable</u>)
Intergovernmental:				
Governor's Office of Elderly				
Affairs	25,956	25,956	25,956	-0-
Public Support:	,	,	,	
Client Contributions	_	_	_	-0-
Miscellaneous:				
Program Income	700	350	420	70
TOTAL REVENUES	26,656	26,306	26,376	70
EXPENDITURES				
Current:				
Salaries	48,109	48,491	48,152	339
Fringe	4,080	4,140	4,134	6
Travel	2,136	1,704	1,610	94
Operating Services	16,216	15,791	15,360	431
Operating Supplies	2,094	2,123	2,293	(170)
Other Costs	-	-	-	-0-
Capital Outlay				<u>-0-</u>
TOTAL EXPENDITURES	72,635	72,249	71,549	700
Excess of Revenues Over(Under)				
Expenditures	(45,979)	(45,943)	(45,173)	770
OTHER FINANCING SOURCES (USES)				
Operating Transfers In	45,979	45,943	45,173	(770)
Operating Transfers Out	-	-	_	-0-
Funds Reprogrammed - Prior Year	-			<u>-0-</u>
Excess of Revenues and Other				
Sources Over (Under)				
Expenditures and Other Uses	-0-	-0-	-0-	-0-
FUND BALANCES				
Beginning of Year				-0-
END OF YEAR		0-		<u>-0~</u>

WEST CARROLL COUNCIL ON AGING, INC. OAK GROVE, LOUISIANA

BUDGETARY COMPARISON SCHEDULE - TITLE III C-1 FUND - CONGREGATE MEALS FOR THE YEAR ENDED JUNE 30, 2017

reven <u>ues</u>	<u>Budgeted</u> Original	Amounts Final	Actual Amounts GAAP Basis	Variance Favorable (<u>Unfavorable</u>)
Intergovernmental:				
Governor's Office of Elderly				
Affairs	53,067	53,067	53,067	-0-
Nutrition Services Incentive				
Program (NSIP)	12,287	12,287	8,812	(3,475)
Public Support:				
Client Contributions	-	-	1,858	1,858
Miscellaneous;			0.7. 7.4.0	
Program Income	29,287	28,191	27,518	(<u>673</u>)
TOTAL REVENUES	94,641	93,545	91,255	(<u>2,290</u>)
EXPENDITURES				
Current:				
Salaries	46,907	46,733	46,335	. 398
Fringe	3,978	3,990	3,986	4
Travel	389	192	47	145
Operating Services	15,455	13,794	14,096	(302)
Operating Supplies	41,554	41,665	41,307	358
Other Costs	720	720	720	-0-
Capital Outlay	_	_	-	-0-
- 4				
TOTAL EXPENDITURES	109,003	107,094	106,491	603
Excess of Revenues Over(Under)				
Expenditures	(14,362)	(13,549)	(15,236)	(1,687)
	(=1,00=,	(10/015/	(20,200,	(1)00.7
OTHER FINANCING SOURCES (USES)			•	
Operating Transfers In	14,362	13,549	15,236	1,687
Operating Transfers Out	· <u>-</u>	, <u> </u>	, <u> </u>	-0
Funds Reprogrammed - Prior Year	_	_	_	-0-
				
Excess of Revenues and Other				
Sources Over (Under)				
Expenditures and Other Uses	-0-	-0-	-0-	-0-
FUND BALANCES				
Beginning of Year		<u></u>		
END OF YEAR				

See independent accountants' review report.

- 61 **-**

JOHNSON, PERRY, ROUSSEL & CUTHBERT, L.L.P. CERTIFIED PUBLIC ACCOUNTANTS

WEST CARROLL COUNCIL ON AGING, INC.

OAK GROVE, LOUISIANA

BUDGETARY COMPARISON SCHEDULE - TITLE III C-2 FUND - HOME DELIVERED MEALS

FOR THE YEAR ENDED JUNE 30, 2017

REVENUES	Budgeted Original	Amounts Final	Actual Amounts GAAP Basis	Variance Favorable (<u>Unfavorable</u>)
Intergovernmental:				
Governor's Office of Elderly				
Affairs Nutrition Services Incentive	38,196	38,196	38,196	-0-
Program (NSIP) Public Support:	3,000	3,000	2,760	(240)
Client Contributions Miscellaneous:		-	. -	-0-
Program Income	7,800	9,100	9,962	862
TOTAL REVENUES	48,996	50,296	50,918	622
EXPENDITURES				
Current:				
Salaries	26,745	26,959	26,727	232
Fringe	2,268	2,301	2,298	3
Travel	213	108	26	82
Operating Services	12,331	12,310	12,335	(25)
Operating Supplies	17,982	18,118	18,068	50
Other Costs	230	230	230	-0-
Capital Outlay	-	200	_	-0-
ouplant outlay				
TOTAL EXPENDITURES	<u>59,769</u>	60,026	59,684	342
Excess of Revenues Over(Under) Expenditures	(10,773)	(9,730)	(8,766)	964
OTHER FINANCING SOURCES (USES) Operating Transfers In Operating Transfers Out Funds Reprogrammed - Prior Year	10,773	9,730 - <u>-</u>	8,766 - 	(964) -0- <u>-0-</u>
Excess of Revenues and Other Sources Over (Under) Expenditures and Other Uses	-0-	-0-	-0-	0
FUND BALANCES				
Beginning of Year	_			<u>-0-</u>
END OF YEAR	-0-	<u> </u>	<u>0-</u>	<u>-0-</u>

See independent accountants' review report.

- 62 **-**

JOHNSON, PERRY, ROUSSEL & CUTHBERT, L.L.P. CERTIFIED PUBLIC ACCOUNTANTS

WEST CARROLL COUNCIL ON AGING, INC. OAK GROVE, LOUISIANA NOTES TO REQUIRED SUPPLEMENTARY INFORMATION FOR THE YEAR ENDED JUNE 30, 2017

NOTE 1 - BUDGETARY REPORTING:

The budget information presented in this section of required supplementary information applies to "major" governmental funds for which annual budgets were adopted. Budgetary information for "nonmajor" funds has not been included anywhere in these financial statements.

The Council follows these procedures in establishing the budgetary data that has been presented as required supplementary information in these financial statements.

- The Governor's Office of Elderly Affairs (GOEA) notifies the Council each year as to the funding levels for each program's grant award.
- Revenue projections are also made based on grants from GOEA and other agencies, program service fees, public support (including client contributions), interest income, and other miscellaneous sources.
- Expenditure projections are developed using historical information and changes to the upcoming year that management is aware of at the time of budget preparation.
- Once the information regarding projected revenues and expenditures has been obtained, the Council's executive director and bookkeeper prepare a proposed budget based on the projections. The proposed budget is submitted to the Board of Directors for final approval.
- The Board of Directors reviews and adopts the budget for the next fiscal year at a regularly scheduled board meeting before May 31 of the current fiscal year.
- The adopted budget is forwarded to GOEA for compliance approval for the funds it will pass-through to the Council.

WEST CARROLL COUNCIL ON AGING, INC. OAK GROVE, LOUISIANA NOTES TO REQUIRED SUPPLEMENTARY INFORMATION (CONTINUED) FOR THE YEAR ENDED JUNE 30, 2017


NOTE 1 - BUDGETARY REPORTING: (Continued)

- Unused budget amounts lapse at the end of each fiscal year (June 30). However, if a grant or contract is not completed by June 30, management will automatically budget funds in the next fiscal year to complete the grant or contract. An example where this might occur is when vehicles are acquired under a federal matching program. The "match" might be made in one year and the vehicle delivered in another year.
- The budget is prepared on a modified accrual basis, consistent with the basis of accounting for governmental funds, for comparability of budgeted and actual revenues and expenditures.
- Budgeted amounts included in the accompanying required supplementary information include the original adopted budget amounts and the final budget amounts.
- Actual amounts are compared to budgeted amounts periodically during the fiscal year as a management control device.
- The Council may transfer funds between line items as often as required but must obtain compliance approval from the Governor's Office of Elderly Affairs for funds received under grants and contracts from these agencies. As a part of their compliance, GOEA requires management to amend the budget in cases where actual expenditures for a particular line item exceed their budgeted amount by more than 10%, unless unrestricted funds are available to "cover" the overrun.
- Budgeted expenditures cannot exceed budgeted revenues on an individual fund level, unless a large enough fund balance exists to absorb the budgeted operating deficit.

WEST CARROLL COUNCIL ON AGING, INC. OAK GROVE, LOUISIANA NOTES TO REQUIRED SUPPLEMENTARY INFORMATION (CONTINUED) FOR THE YEAR ENDED JUNE 30, 2017

NOTE 1 - BUDGETARY REPORTING: (Continued)

 The Council is not required by state or local law to prepare a budget for every program or activity it conducts. Accordingly, some activities may not be budgeted, particularly if they are deemed to be immaterial by management.



WEST CARROLL COUNCIL ON AGING, INC.

OAK GROVE, LOUISIANA

COMBINING SCHEDULE OF REVENUES, EXPENDITURES, AND CHANGES IN FUND BALANCE - NONMAJOR GOVERNMENTAL FUNDS
FOR THE YEAR ENDED JUNE 30, 2017

REVENUES	Title III C-1 Area Agency Administration	Title III-D Preventive <u>Health</u>	Title III-E Care <u>Giver</u>	Utility <u>Assistance</u>
Intergovernmental:				
Governor's Office of Elderly Affairs	12,123	2,888	11,917	
LA Department of Transportation and	12,123	2,000	11, 511	_
Development	-	-	_	
Public Support:				
LA Association of Councils on Aging	-	-	_	-
United Way		-	_	_
OJT/JTPA Reimbursements	-	-	-	-
Client Contributions	-	-	-	-
Miscellaneous:				
Program Income				-
	· · · · · · · · · · · · · · · · · · ·	<u></u>		
TOTAL REVENUES	12,123	2,888	11,917	-0-
				
EXPENDITURES				
Current:				
Salaries	6,986	717	2,310	_
Fringe	599	60	197	_
Travel	13	1	34	
Operating Services	3,800	386	649	_
Operating Supplies	836	87	1,146	
Other Costs	656			_
Capital Outlay	_	1,920	7,797	_
=	_	_	_	_
Utility Assistance	_	-	-	-
Reimbursements to OEA				
TOTAL EXPENDITURES	12,234	3,171	12,133	<u>-0-</u>
Excess of Revenues Over (Under)				
Expenditures	(111)	(283)	(216)	, -
OTHER FINANCING SOURCES (USES)				
Operating Transfers In	111	283	216	_
Operating Transfers Out	-	_	-	_
Funds Reprogrammed - Prior Period	_		-	_
Excess of Revenues Over (Under)				
Expenditures and Other Uses	-0-	-0-	-0-	-0-
FUND BALANCE (DEFICIT)				
Beginning of Year	-0-	-0-	-0-	101
-				<u> </u>
END OF YEAR	-0-		-0-	101
				<u> </u>

WEST CARROLL COUNCIL ON AGING, INC. OAK GROVE, LOUISIANA

COMBINING SCHEDULE OF REVENUES, EXPENDITURES, AND CHANGES IN FUND BALANCE - NONMAJOR GOVERNMENTAL FUNDS (CONTINUED)
FOR THE YEAR ENDED JUNE 30, 2017

	Emergency Food & Shelter	Totals
REVENUES	1000 0 511012001	100010
Intergovernmental:		
Governor's Office of Elderly Affairs	_	26,928
LA Department of Transportation and		
Development	-	-0 <i>-</i>
Public Support:		
LA Association of Councils on Aging	-	-0 -
United Way	-	-0-
OJT/JTPA Reimbursements	-	-0-
Client Contributions		-0-
Miscellaneous:		•
Program Income		
TOTAL REVENUES	_0-	26,928
EXPENDITURES		
Current:		
Salaries	_	10,013
Fringe	-	856
Travel	_	48
Operating Services	_	4,835
Operating Supplies	-	2,069
Other Costs	_	9,717
Capital Outlay	-	-0~
Utility Assistance	- .	-0~
Reimbursements to OEA		
TOTAL EXPENDITURES	<u>-0-</u>	27,538
Excess of Revenues Over(Under)		
Expenditures	-0-	(610)
OTHER FINANCING SOURCES (USES)		
Operating Transfers In	-	610
Operating Transfers Out	_	-0~
Funds Reprogrammed - Prior Period		
Excess of Revenues Over (Under)	·	
Expenditures and Other Uses	-0-	-0~
FUND BALANCE (DEFICIT)		
Beginning of Year	<u>197</u>	298
END OF YEAR	<u>197</u>	298

WEST CARROLL COUNCIL ON AGING, INC. OAK GROVE, LOUISIANA COMPARATIVE SCHEDULE OF CAPITAL FIXED ASSETS AND CHANGES IN CAPITAL ASSETS FOR THE YEAR ENDED JUNE 30, 2017

CAPITAL ASSETS

Buildings Improvements Vehicles Office Furniture and Equipment	Balance 6/30/16 71,717 97,429 64,878 70,933	Additions	Decreases - - -	Balance 6/30/17 71,717 97,429 64,878
Total Capital Assets	304,957	<u>-0-</u>	<u>-0-</u>	304,957

INVESTMENT IN CAPITAL ASSETS

Property Acquired with Funds From:

	Balance <u>6/30/16</u>	Additions	Deductions	Balance 6/30/17
Property Acquired Prior	40 410			40 410
to July 1, 1985*	48,413	-	-	48,413
Property Acquired After				
July 1, 1985				
Title III C-1	19,213	_	_	19,213
Title III C-2	8,972	_	_	8,972
Title III B-AAA	585	_	-	585
Title III B-SS	1,934	_	_	1,934
ACT - 735	-0-	_	_	0-
Local Fund - Unrestricted	24,628		_	24,628
Senior Center	8,558	-	_	8,558
Title III - D	1,314	_	_	1,314
Title III - E	. 55	-	_	55
Ombudsman	61	are !	_	61
EF&S	5,000	_		5,000
Section 5310 Vehicle	26,129	_	_	26,129
PCOA Supplemental Funding	160,095	_	-	160,095
•				
TOTALS	<u>304,957</u>	<u>-0-</u>	<u>-0-</u>	304,957

^{*}Records reflecting sources from which assets were acquired were not maintained prior to July 1, 1985.

WEST CARROLL COUNCIL ON AGING, INC. OAK GROVE, LOUISIANA

STATEMENT OF COMPENSATION, BENEFITS, AND OTHER PAYMENTS TO AGENCY HEAD OR CHIEF EXECUTIVE OFFICER

DURING FISCAL YEAR ENDED JUNE 30, 2017

AGENCY HEAD NAME/TITLE: BRENDA HAGAN, EXECUTIVE DIRECTOR

Purpose	Amount
Salary	35,395
Benefits-insurance	-0-
Benefits-retirement	-0-
Benefits-other (describe)	-0-
Benefits-other (describe)	-0-
Benefits-other (describe)	-0-
Car allowance	-0 -
Vehicle provided by government	
(enter amount reported on $W-2$)	-0-
Per diem	-0-
Reimbursements	63
Travel	72
Registration fees	-0 -
Conference travel	-0-
Housing	-0-
Unvouchered expenses (example:	
travel advances, etc.)	-0-
Special meals	-0-
Other	-0-

JOHNSON, PERRY, ROUSSEL & CUTHBERT, L.L.P.

ROWLAND H. PERRY, CPA, APC CHARLES L. JOHNSON, JR., CPA VIOLET M. ROUSSEL, CPA, APC JAY CUTHBERT, CPA, APAC PAM BATTAGLIA, CPA DAWN WHITSTINE, CPA



merica Counts on CPAs®

Certified Public Accountants
3007 Armand Street
Monroe, Louisiana 71201
Telephone (318) 322-5156 or (318) 323-1411
Facsimile (318) 323-6331

Accounting & Auditing

 HUD Audits
 Non-Profit Organizations
 Governmental Organizations

Business & Financial Planning
 Tax Preparation & Planning
 Individual & Partnership

- Corporate & Fiduciary
- Bookkeeping & Payroll Services

INDEPENDENT ACCOUNTANTS' REPORT ON APPLYING AGREED-UPON PROCEDURES

To the Board of Directors West Carroll Council on Aging, Inc. Oak Grove, Louisiana

have performed the procedures included in the Governmental Audit Guide and enumerated below, which were agreed to by management of West Carroll Council on Aging, Inc. Legislative Auditor of the State of Louisiana, solely to assist the users in evaluating management's assertions about West Carroll Council on Aging, Inc.'s compliance with certain laws and regulations during the year ended June 30, 2017 included in the accompanying Louisiana Attestation Questionnaire. Management of West Carroll Council on Aging, Inc. is responsible for the Council's financial records and compliance with applicable laws and regulations. This agreed-upon procedures engagement was performed in accordance with attestation standards established by the American Institute of Certified Public Accountants and the applicable standards of Government Auditing procedures is The sufficiency of these solely responsibility of the specified users of this report. Consequently, we make no representation regarding the sufficiency of the procedures described below either for the purpose for which this report has been requested or for any other purpose.

Our procedures and findings are as follows:

Federal, State, and Local Awards

1. Determine the amount of the Federal, state, and local award expenditures for the fiscal year, by grant and grant year.

There were no local grants. The federal and state grants were as follows:

	<u>, </u>		
Federal, State or Local Grant Name or Revenue Source	Grant Year or Project Period	CFDA or Grant Project #	Amount Expended
Revenue Source	Ploject Pellod	Project #	Expended
Federal Grants:			
U.S. Dept. of Health and Human Services -			
Administration on Aging, which were passed		•	
through the Governor's Office of Elderly			
Affairs: a. Special Programs for the Aging, Title III,			
Part B - Grants for Supportive Services and			
Senior Centers	FYE 06/30/2017	93.044	22,498
b. Special Programs for the Aging, Title III,			·
Part C - Area Agency Administration	FYE 06/30/2017	93.045	9,092
c. Special Programs for the Aging, Title III,			
Part C - Nutrition Services:	FYE 06/30/2017	93.045	04 460
Part C-1 - Congregate Meals Component Part C-2 - Home Delivered Meals Component			24,462 16,441
d. Title III, Part D, Disease Prevention &			10,441
Health Promotion Services	FYE 06/30/2017	93.043	2,888
e. Title III, Part E, National Family			_,,
Caregivers Support Program	FYE 06/30/2017	93.052	8,938
Department of Agriculture passed through the			
Governor's Office of Elderly Affairs:	TIT 06/30/0013	02 052	11 550
a. Nutrition Services Incentive Program	FYE 06/30/2017	93.053	11,572
Total Federal Grant Expenditures			95,891
State Grants:			
State Matching Funds Relating to federal grants			
Awarded by:			
U.S. Dept. of Health and Human Services -			
Administration on Aging, which were passed			
through the Governor's Office of Elderly			
Affairs:			
 a. Special Programs for the Aging, Title III, Part B - Grants for Supportive Services and 			
Senior Centers	FYE 06/30/2017	CFMS 691535	3,458
b. Special Programs for the Aging, Title III,	112 00,00,201,	01110 052000	5,100
Part C - Area Agency Administration	FYE 06/30/2017	CFMS 691535	3,031
 c. Special Programs for the Aging, Title III, 			
Part C - Nutrition Services:	FYE 06/30/2017	CFMS 691535	
Part C-1 - Congregate Meals Component		•	28,605
Part C-2 - Home Delivered Meals Component d. Title III, Part D, Disease Prevention &			21,755
Health Promotion Services	FYE 06/30/2017	CFMS 691535	-0-
e. Title III, Part E, National Family	222 03,00,2011	01110 031000	ŭ
Caregivers Support Program	FYE 06/30/2017	CFMS 691535	2,979
Separate State Grants: Senior Center	EVE 06/20/0019	OTENAD C 0.0 0.00	20 010
Supplemental Senior Center	FYE 06/30/2017 FYE 06/30/2017	CFMS692097 CFMS692097	32,813
PCOA	FYE 06/30/2017	CFMS692097	2,289 37,500
PCOA Line Item	FYE 06/30/2017	CFMS695424	-0-
Audit Subsidy	FYE 06/30/2017	CFMS691535	
Total State Grant Expenditures			132,430
Total Federal and State Grant Expenditures			228,321

2. For each federal, state and local award, we randomly selected the lesser of all or six disbursements from each award administered during the period under examination, provided that no more than 30 disbursements would be selected.

Because the Council administered multiple grant awards during the examination period, we had to limit the total number of selected disbursements to 30. We randomly selected at least one disbursement from each grant award.

3. For the items selected in procedure 2, we traced the amount and payee to supporting documentation to verify proper amount and payee.

We examined supporting documentation for each of the 30 disbursements and found that the payment was for the proper amount and made to the correct payee.

4. For the items selected in procedure 2, we determined if the 30 disbursements were properly coded to their correct fund (program) and general ledger account.

All 30 of the selected disbursements were coded to the correct fund and general ledger account.

5. For the items selected in procedure 2, we determined whether the disbursements received approval from proper authorities.

We inspected all 30 disbursements and verified that they had documented approval by the appropriate members of the Council's management.

- 6. For federal award disbursements selected in procedure 2, we determined whether the disbursements complied with the applicable specific compliance requirements summarized in the Office of Management and Budget's latest Compliance Supplement (or contained in the grant agreement, if the program is not included in the OMB Compliance Supplement) and for state and local awards, we determined whether the disbursements complied with the grant agreement, relating to:
 - Activities allowed or unallowed

We reviewed the previously selected disbursements for types of services allowed or not allowed. All items tested complied with the allowability requirements.

• Eligibility

We reviewed the previously selected disbursements for eligibility requirements. None of the grants had any eligibility requirements; therefore, this procedure did not apply.

• Reporting

We reviewed the previously selected disbursements for compliance with reporting requirements. All disbursements selected were properly reported to their grantors.

7. For the programs selected for testing in item 2 that had been closed out during the period under review, we compared the close-out report, when required, with the Council's financial records to determine whether the amounts agree.

The previously selected disbursements related to federal and state programs that closed out June 30, 2017. We compared the close-out reports for all federal and state grant programs to the Council's financial records and the amounts reported on the close-out reports agreed to the Council's financial records.

Budget

8. Obtain a copy of the legally adopted budget and all amendments.

Management provided us with a copy of the original budget and the final budget.

9. Trace the budget adoption and amendments to the minute book.

We traced the adoption of the original budget to the minutes of a meeting held on May 10, 2016, which indicated that the budget and amendments had been adopted unanimously.

We traced the adoption of the final budget to the minutes of a meeting held on May 9, 2017, which indicated that the budget and amendments had been adopted unanimously.

10. Compare the revenues and expenditures of the final budget to actual revenues and expenditures to determine if actual revenues failed to meet budgeted revenues by 5% or more or if actual expenditures exceed budgeted amounts by 5% or more.

We compared the revenues and expenditures of the final budget to actual revenues and expenditures. Actual revenues and expenditures for the year did not exceed budgeted amounts by more than 5%.

Open Meetings

11. Examine evidence indicating that agendas for meetings recorded in the minute book were posted or advertised as required by LSA-RS 42:1 through 42:13 (the open meetings law).

West Carroll Council on Aging, Inc. is only required to post a notice of each meeting and the accompanying agenda on the door of West Carroll Council on Aging, Inc.'s office building. Management has asserted that such documents were properly posted. We examined copies of notices to newspapers attached to minutes supporting this assertion. Agendas were properly posted as required.

Prior Comments and Recommendations

12. We reviewed any prior-year suggestions, recommendations, and/or comments to determine the extent to which such matters have been resolved.

There were no prior year suggestions, recommendations, and/or comments that had to be reviewed this year to be resolved.

We were not engaged to, and did not, perform an examination, the objective of which would be the expression of an opinion on management's assertions. Accordingly, we do not express such an opinion. Had we performed additional procedures, other matters might have come to our attention that would have been reported to you.

This report is intended solely for the use of management of West Carroll Council on Aging, Inc. and the Legislative Auditor, State of Louisiana, and should not be used by those who have not agreed to the procedures and taken responsibility for the sufficiency of the procedures for their purposes. Under Louisiana Revised Statute 24:513, this report is distributed by the Legislative Auditor as a public document.

Johnson Parry Roussel & Cathert, Art

JOHNSON, PERRY, ROUSSEL & CUTHBERT, L.L.P. CERTIFIED PUBLIC ACCOUNTANTS October 16, 2017

LOUISIANA ATTESTATION QUESTIONNAIRE (For Attestation Engagements of Government)

<u>8-8-17</u> (Date	Transmitted)
Johnson, Perry, Roussel & Cuthbe 3007 Armand Street	Et - L. P.
Monroe, LA 71201	
	(Auditors)
In connection with your review of our financial statemer ended, and as required by Louisiana Revised Statute 2 Audit Guide, we make the following representations to a compliance with the following laws and regulations and such laws and regulations. We have evaluated our conregulations prior to making these representations.	4:513 and the Louislana Governmental you. We accept full responsibility for our the internal controls over compliance with
These representations are based on the information avaccompletion/representations).	allable to us as of (date of
Public Bid Law	
It is true that we have complied with the public bid law, applicable, the regulations of the Division of Administration	
Code of Ethics for Public Officials and Public Emplo	Эу өв Б
It is true that no employees or officials have accepted a service, loan, or promise, from anyone that would const	nything of value, whether in the form of a litute a violation of LSA-RS-42:1101-1124. Yes [x] No []
It is true that no member of the immediate family of any chief-executive of the governmental entity, has been en April 1, 1980, under circumstances that would constitute	nployed by the governmental entity after
Budgeting	•
We have complied with the state budgeting requirement (LSA-RS 39:1301-14) or the budget requirements of LS	A-RS 39:34.
ment 1 to oct 100 to the sudgest of all district at ma	Yes [X] No []
Accounting and Reporting	
All non-exempt governmental records are available as	a public record and have been retained for
at least three years, as required by LSA-RS 44:1, 44:7,	44:01, and 44:00.

We have filed our annual financial statements in accordance with LSA-RS 24/514, 33:463, and/or 39:92, as applicable. Yes[x]No[] We have had our financial statements audited or compiled in accordance with LSA-RS.24:513. Yes[X]No[] Meetings We have complied with the provisions of the Open Meetings Law, provided in RS 42:1 through -42:12. Yes [x] No [] :Debt It is true we have not incurred any indebtedness, other than credit for 90 days or less to make purchases in the ordinary course of administration, nor have we entered into any lease-purchase agreements, without the approval of the State Bond Commission, as provided by Article VII, Section 8 of the 1974 Louisiana Constitution, Article VI, Section 33 of the 1974 Louisiana Constitution, and LSA-RS 39:1410:60-1410:65. Yes [X] No [] Advances and Bonuses It is true we have not advanced wages or salaries to employees or paid bonuses in violation of Article-VII, Section 14 of the 1974 Louisiana Constitution, LSA-RS 14:138, and AG opinion 79-7.29. Yes [X] No [] We have disclosed to you all known noncompliance of the foregoing laws and regulations, as well as any contradictions to the foregoing representations. We have made available to you documentation relating to the foregoing laws and regulations. We have provided you with any communications from regulatory agencies or other sources concerning any possible noncompliance with the foregoing laws and regulations, including any communications received between the end of the period under examination and the issuance of this report. We acknowledge our responsibility to disclose to you any known noncompliance which may occur subsequent to the issuance of your report. Secretary/ Date Treasurer Date XIPXIVESOX K Executive Director

Date

President 8-8-17

Chairman